

The World's Largest Open Access Agricultural & Applied Economics Digital Library

### This document is discoverable and free to researchers across the globe due to the work of AgEcon Search.

Help ensure our sustainability.

Give to AgEcon Search

AgEcon Search
<a href="http://ageconsearch.umn.edu">http://ageconsearch.umn.edu</a>
aesearch@umn.edu

Papers downloaded from **AgEcon Search** may be used for non-commercial purposes and personal study only. No other use, including posting to another Internet site, is permitted without permission from the copyright owner (not AgEcon Search), or as allowed under the provisions of Fair Use, U.S. Copyright Act, Title 17 U.S.C.





**June 2003** 

## Costs Associated with Development and Implementation of Comprehensive **Nutrient Management Plans**

Daniel E. Meyer
Natural Resource Specialist
Natural Resources Conservation Service
Agricultural Outlook Forum 2004







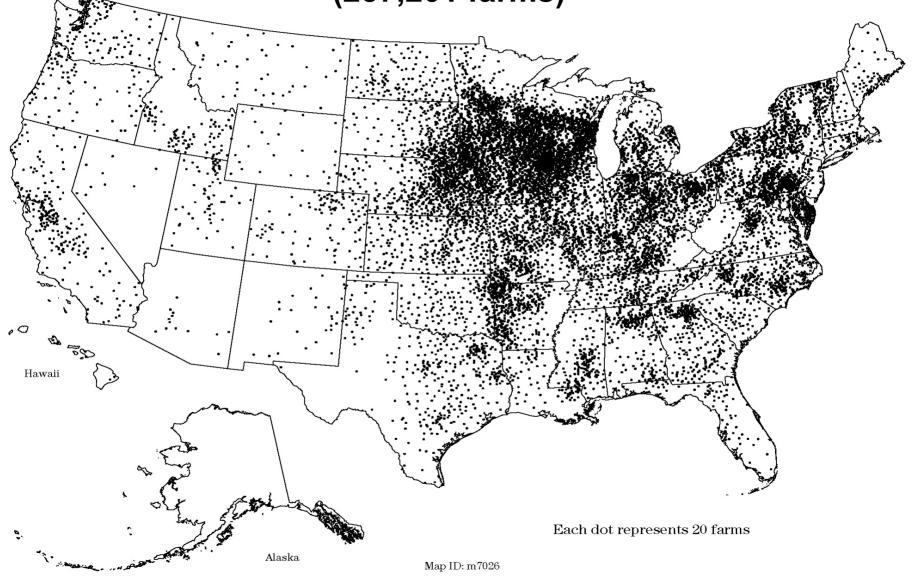




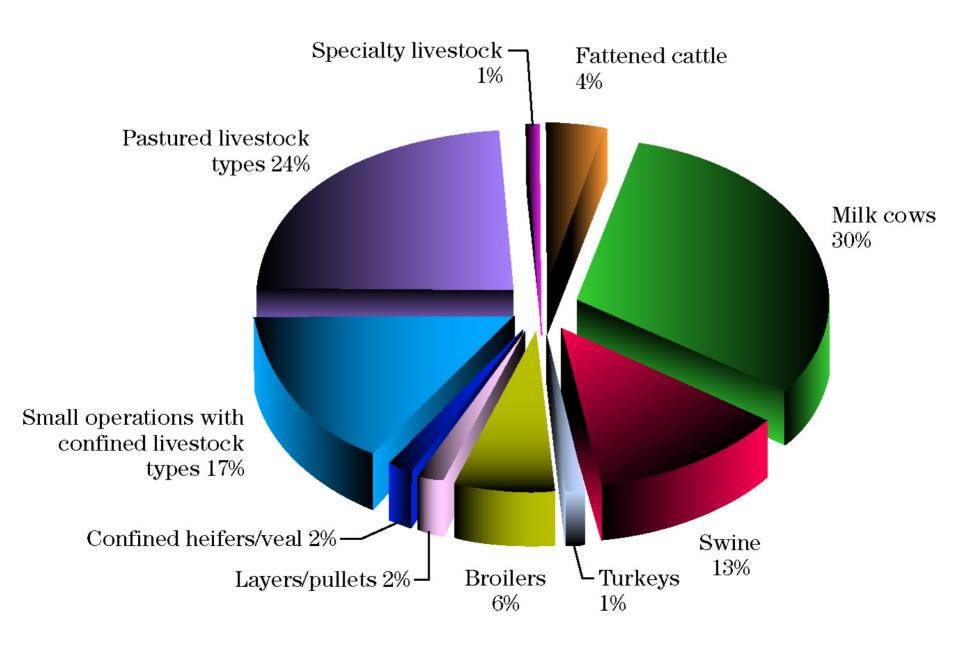




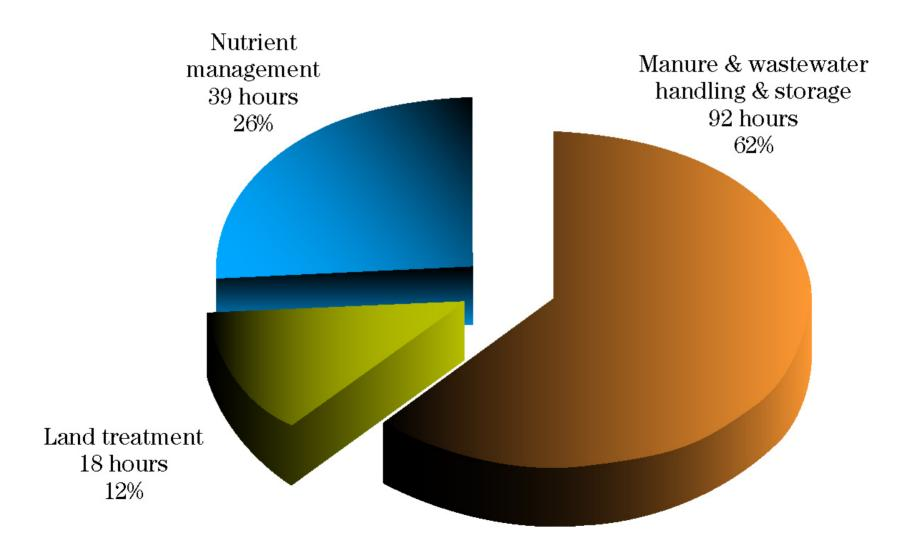
# Livestock Operations Potentially Needing CNMPS (257,201 farms)



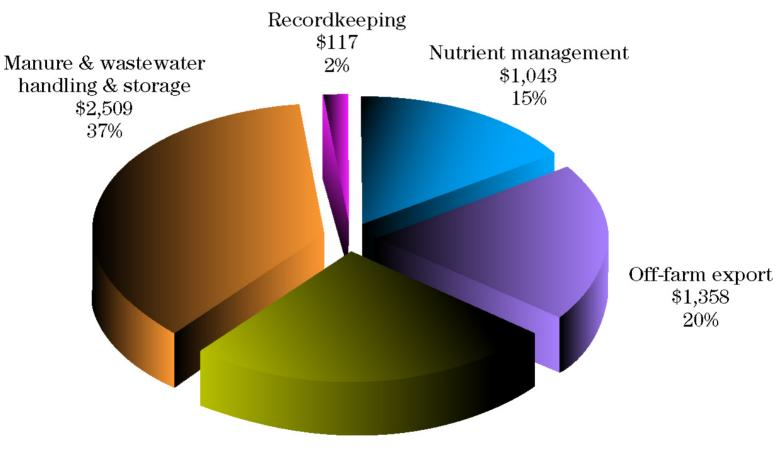
#### **Distribution of Operations Needing CNMPs**



## Average Development Cost (Technical Assistance) (149 hours per CNMP)

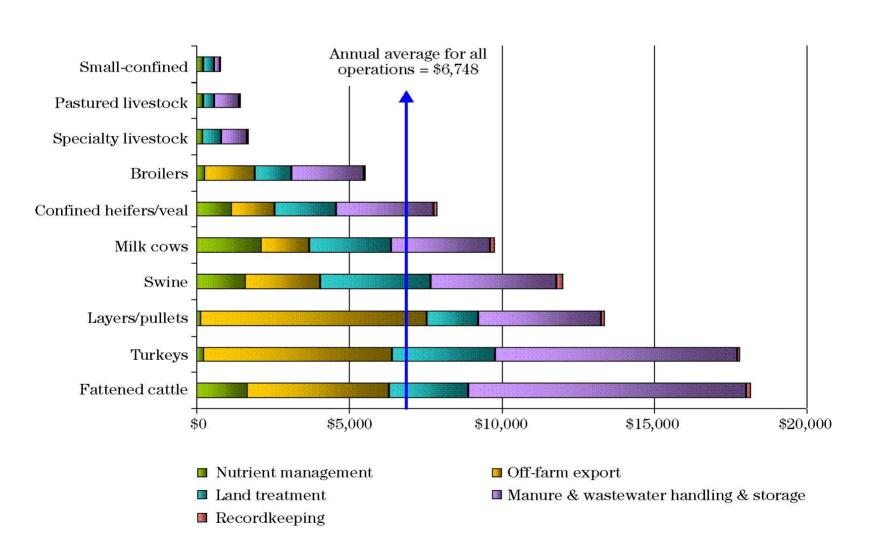


## Annual Average Implementation Cost, by CNMP Element



Land treatment \$1,721 26%

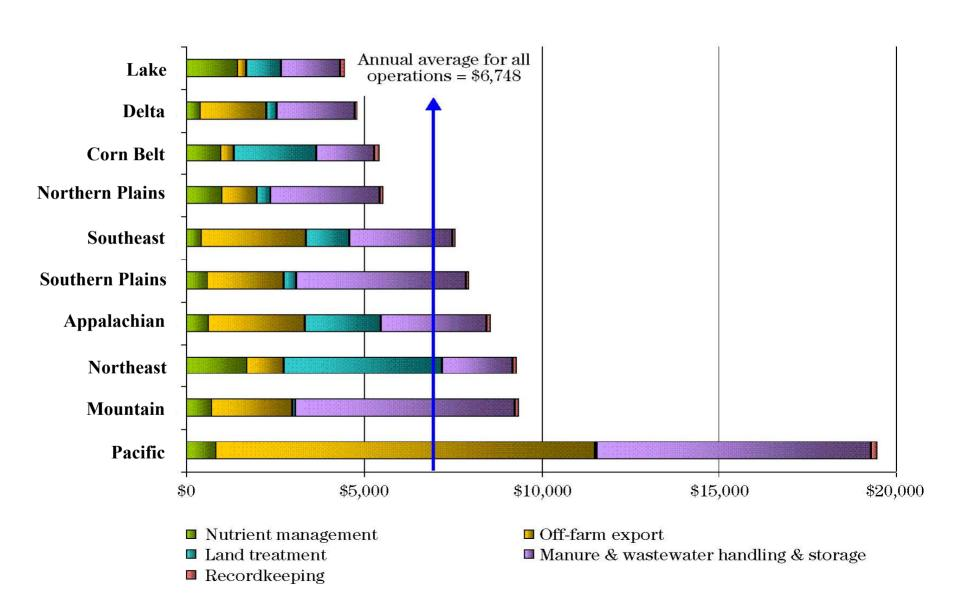
## Annual Average Implementation Costs, by Livestock Type



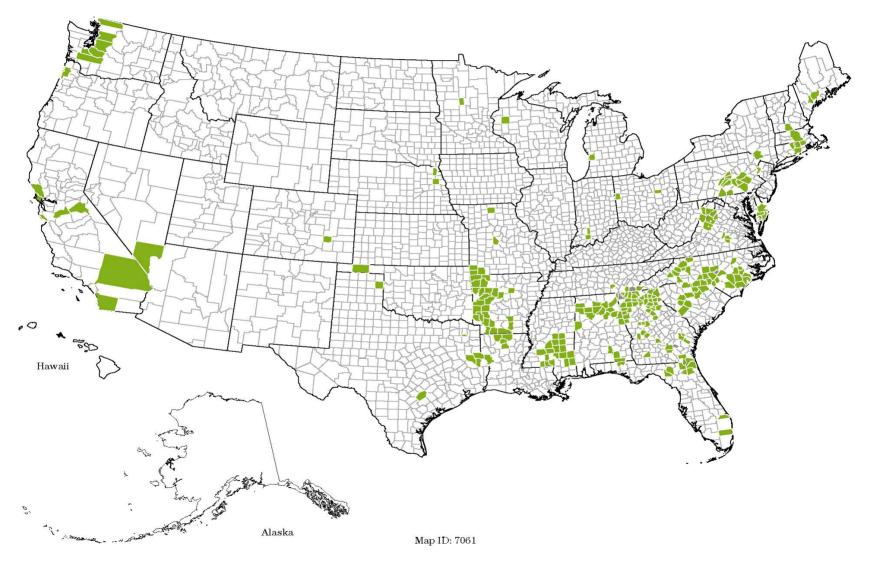
#### **CNMP Implementation Costs by Size of Operation**

<b>Operation</b> size	Number of operations	Percent of operations needing CNMPs	Average Annual cost per operation	Average annual per animal unit cost	Percent CNMP implemen- tation costs
Small	198,018	77	\$3,775	\$47	43
Medium	39,437	15	\$9,810	\$39	22
Large	19,746	8	\$30,465	\$21	35
Total	257,201	100	\$6,748	\$32	100

#### **Annual Average Implementation Costs, by Region**



# Counties With Excess Manure After CNMPs are Implemented





#### Thank You

#### Daniel.meyer@usda.gov

