



*The World's Largest Open Access Agricultural & Applied Economics Digital Library*

**This document is discoverable and free to researchers across the globe due to the work of AgEcon Search.**

**Help ensure our sustainability.**

Give to AgEcon Search

AgEcon Search

<http://ageconsearch.umn.edu>

[aesearch@umn.edu](mailto:aesearch@umn.edu)

*Papers downloaded from **AgEcon Search** may be used for non-commercial purposes and personal study only. No other use, including posting to another Internet site, is permitted without permission from the copyright owner (not AgEcon Search), or as allowed under the provisions of Fair Use, U.S. Copyright Act, Title 17 U.S.C.*

*No endorsement of AgEcon Search or its fundraising activities by the author(s) of the following work or their employer(s) is intended or implied.*

# **From individual farms to agriholdings: Methodological implications. An explorative regional case study in East Germany.**

**Lutz Laschewski\*, Andreas Tietz\*, Ekaterina Zavyalova\*\***

\*Thünen-Institut, Institut für Ländliche Räume, Bundesallee 64

D-38116 Braunschweig, Germany

\*\*Thünen-Institut, Institut für Betriebswirtschaft, Bundesallee 63

D-38116 Braunschweig, Germany



Paper prepared for presentation at the 165. EAAE Seminar 'Agricultural Land Markets – Recent Developments, Efficiency and Regulation'

Humboldt-Universität zu Berlin, Germany, April 4-5, 2019

Copyright 2019 by Lutz Laschewski, Andreas Tietz, Ekaterina Zavyalova. All rights reserved. Readers may make verbatim copies of this document for non-commercial purposes by any means, provided that this copyright notice appears on all such copies.

From individual farms to agriholdings: Methodological implications. An explorative regional case study in East Germany.

**Lutz Laschewski, Andreas Tietz, Ekaterina Zavyalova**

Agricultural economics and policy planning make use of – and rely on – agricultural statistics. Individual agricultural firms, as they are represented in statistical systems, are usually treated as independent economic decision-makers. Our paper is investigating the impacts of holding structures on statistical and economic parameters. Therefore, the paper will draw on empirical evidence which was generated in a local case study in seven communities in the Northeast of Germany.

It is argued that cross-regional investors systematically 'assemble' agriholdings based on their overall business strategy. If large holding structures exist, the individual business perspective may create a flawed representation of farm structures.

Keywords: agriholdings, Structural changes, Agricultural Statistics

JEL Code: Q12/Q15

# 1. Introduction

Agricultural statistics in Germany [Europe] are built on the assumption of single farm units as independent entities. They are rooted in the Western model of agriculture, in which the family farm is the predominant organisational model in agricultural production.

These assumptions allow – at least – two types of interpretation of data:

- A social interpretation, according to which family farms are social units, in which business and household roles overlap. This interpretation is the basis for lengthy academic and policy debates about farm incomes, which are treated more or less identical as farm household incomes. It is the key for the justification of the European Common Agricultural Policy system, which seeks to ‘ensure the standard of living for farmers’ (Treaty of Rome agreement, Article 39). Some categories in agricultural statistics are directly derived from the underlying organisational [household] model, such as the distinction between family/non-family labour or the concept of full and part-time farming.
- An economic interpretation, according to which a [family] farm in agricultural statistics is the locus of production and reflects an independent production unit, so to say a rational combination of production factors. Accordingly, statistical data is interpreted in economic terms, such as factor intensities or productivities.

Although the farming sector has never completely been composed of family farms, potential errors in statistical data caused by other types of organisational forms may be acceptable, given that the vast majority of farms are family enterprises. In recent years, however, agricultural restructuring and social change have brought about a greater diversity of farm business models.

Particularly in recent decades, new organisational forms have gained increasing importance, due to individual firms becoming vertically or horizontally integrated in larger business holdings (agriholdings). Post-socialist transition in Central and Eastern Europe has led to large-scale farming structures in most regions (Laschewski, 1998). Internationally, particularly in developing countries, but also in industrialized and emerging market economies, the appearance of mega farms is often driven by foreign direct investment (e.g. Hermans, Chaddad, Gagalyuk, Senesi and Balmann, 2017). At the same time, new ‘hybrid’ organisational forms of agricultural production between family farms and corporations emerge in Western economies, even in countries and regions which are historically dominated by family farm structures. These businesses remain driven by families, but combine elements of corporate organisations (e.g. Hubert, 2018, Moreno-Pérez and Loble, 2015, Nguyen and Purseigle, 2012, Pritchard, Burch and Lawrence, 2007). Accordingly, decision-making units often consist of several agricultural firms (Forstner and Zavyalova, 2017).

Despite this growing evidence, research and theorising remains much in the beginning. In this process the inheritance of the dominant dichotomy family vs. corporate farming turns out to be like a burden, as agricultural economists seem to lack theoretical concepts to describe and analyse the diversity of the newly emerging organisational forms. Because of that, very diverse organisational structures varying from the size of little more than a micro-business up to state-driven post-socialist mega farms are stirred together in a stew of theoretical speculation about forms and causes that stipulate current organisational changes.

One issue which we are interested in here is the question of how far changing structures and effects of these changes are reflected in publicly accessible statistical data. This is of interest both for agricultural policy decision-makers and agricultural economists who feed their models with data from official statistics.

The question we ask is whether business parameters are affected when business ownership patterns change, and to which extent this is reflected in statistical data. In order to get closer to a possible answer we use case study evidence for in-depth analysis. The cases we are looking at are different types of agriholdings. The dividing line between the different cases is neither family versus corporate farms nor different farm sizes, but the origin of the business and its ownership structure. We conceptualised these differences in the East German context as ‘local’ and ‘cross-regional’ ownership. The background for our research is that an increasing number of large corporate farms in East Germany that evolved during post-socialist transition as successors of former cooperatives are now taken over by new owners. The post-socialist agricultural enterprises are mostly single corporate farms, but sometimes they also form types of (localised) agriholdings that encompass several individual business units (Laschewski, 1998). In recent years, some of the new owners, often with non-agricultural backgrounds and capital, have taken over several of these post-socialist agricultural enterprises and in some cases create new, cross-regional holdings. In this process these owners have also taken over a significant share of agricultural land (Tietz, 2017).

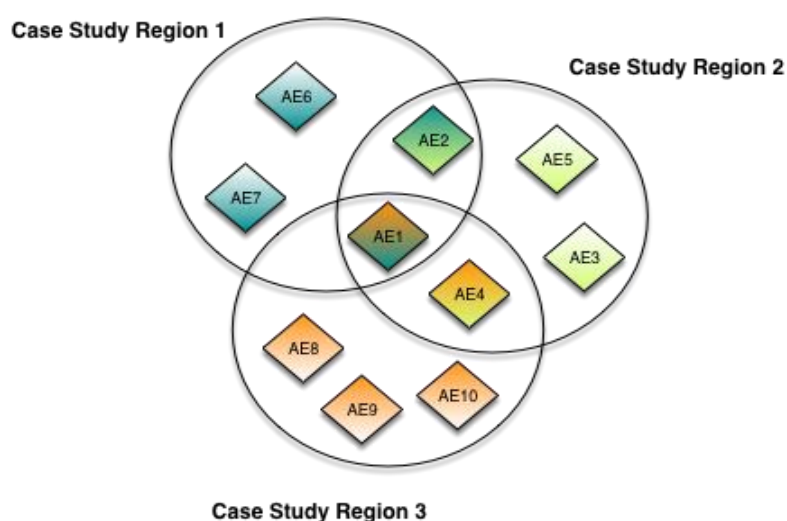
However, according to a data query in the private business database Bisnode (Bisnode GmbH, o.J.), which offers contact data of enterprises, shareholders and entrepreneurs, ‘cross-regional’ ownership is present both in East and West Germany. We identified at least 196 individuals that altogether hold shares in 575 agricultural companies in a minimum of two different federal states. In 122 cases ‘cross-regional’ ownership is located both in West and East Germany. In the vast majority of these cases the place of residence is in West Germany. This indicates an uneven regional distribution of business capital.

The paper is structured as follows. In the next section we shortly describe the research context, the methodological approach and data used. Then we briefly discuss our understanding of a ‘holding’ applied in the research. Thereafter we illustrate and compare three different cases of agriholdings in the study area. Although the businesses differ in the way they are organised, there is one effect they have in common: the holding structures are not reflected in official farm structures. To illustrate these effects, we create what we call a ‘Consolidated Farm Structure’, which is being compared to official data. In a concluding section we discuss methodological and theoretical implications of our findings.

## 2. Methodology and Data

In this paper we describe three business cases which we came across in the context of a wider community case study in the North-East of Germany. This analysis is part of a research project that attempts to investigate the social and economic impacts of large agricultural holdings owned by cross-regional investors on rural communities. The research is using the methodology of a ‘nested design’ (Yin, 2009) (see figure 1). The research project is designed as a series of comparative community case studies, in which case studies of agricultural holdings are nested. Thus, the localities of case study regions are deliberately chosen (theoretical sampling). The communities represent a regional context in which large agricultural holdings control a significant part of the local land.

Figure 1: Nested Case Study Design. Own graph.



For these communities, a comprehensive set of data was compiled in order to describe changes and analyse potential effects of agri-structural change on rural communities and rural life. The dataset includes official population, labour market, communal tax and other statistics in order to map local economic and social development, and the land register, IACS data, and business documents in order to analyse agri-structural and land market changes. In addition, qualitative interviews were conducted with farmers and local experts to generate a better understanding of the local conditions and development trajectories in the farm sector.

The data is used in an exploratory way. The analysis both seeks to provide detailed descriptions of agricultural enterprises and communities, and to inductively build explanations. Thus, the research approach is qualitative, in the sense that it is similar to grounded theory, and unlike hypothesis testing approaches it is following a circular model of a research process in which sampling, data collection, comparison and interpretation are intertwined (Flick, 2014, 141). Hypotheses are generated from literature, exploratory analysis or interview statements, and further explored by data triangulation.

For the purpose of this paper, we use material of the pilot community case study, and we particularly draw on:

- Integrated Administration and Control System (IACS) data for multiple years (2007, 2009, 2011, 2013, 2015, 2016, 2017) for the case study region and the surrounding Landkreis (county);
- published business data for corporate enterprises, particularly annual accounts (accessible via [handelsregister.de](http://handelsregister.de) and [unternehmensregister.de](http://unternehmensregister.de));
- the land registry of the study communities (state May 2018).

The study region consists of seven communities with an overall population of about 15 thousand inhabitants, who live in much greater number of small settlements. The total area covers about 50,5 thousand hectares of which about 40 thousand hectares are utilised agricultural area (UAA). According to IACS data, the available agricultural land is managed by 104 agricultural enterprises (excluding a few specialised concentrated feeding operations that do not manage any land), of which 64 are organised as family farms or non-incorporated partnerships. However, the 30 corporate agricultural enterprises manage about 70 percent of the land in the area. The average farm size is approximately 378 ha. Only about 1.6 percent of the land is utilised for organic farming, which is very much below the average in the county.

### 3. Real forms of 'holding' structures

In this article we commonly apply the concept of a holding. This term is also often referred to in the context of German agricultural policy and academic debates addressing the issue of large farm acquisitions, but the meaning assigned to it is rather diverse. In standard business-related literature, a holding is created when a holding or parent company owns enough (voting) stock in other corporations to control its board of directors. The parent company may be individual persons or a legal entity, while the associated enterprises are usually limited companies (in the German context GmbHs).

The German business literature commonly distinguishes between two ideal types of holdings:

- the asset holding that takes little control over the businesses' operational management; and
- the management holding, in which management functions are also centralised.

The ideal type definitions are not just academic but may have juridical consequences. The closer the holding is integrated, the more likely it is that the holding is treated as a single entity for taxation (fiscal unity). This is commonly the case if there are profit and loss transfer agreements between the parent company and the subsidiaries. The advantage of fiscal unity is that the holding can offset losses against profits between subsidiary companies. Its disadvantage is that risks are shared and the holding is liable for all companies with its full capital (Knackstedt, 1998).

However, as our cases will demonstrate, real types of holdings are often more complex, and existing legal relationships are not always visible to external observers. For this reason, we apply a pragmatic definition of a holding as a group of businesses that are held together by individual owners and – to a lesser degree – by a joint management. From this point of view, a holding structure in legal terms can also be something that owners may want to avoid, e.g. in order to avoid disadvantages of taxation or remain eligible for subsidy payments.

### 4. Findings

#### 4.1. Case 1

This holding belongs to a wealthy individual who has continuously bought land and farms and renewable energy enterprises within and outside the study area. At the time of the research the holding controlled five agricultural enterprises in the study area, managing more than 3000 ha, and a couple of other agricultural enterprises located in

neighbouring regions. Three agricultural enterprises in the study area were acquired before 2007 while one enterprise was bought recently in 2017, so that it will only be included in the static, but not in the time series analysis. One enterprise has newly been created in 2011.

Formally, all businesses are fully independent. They are constructed in the way that they are not part of a conglomerate in a legal sense. In the process of takeover, all enterprises have been transformed into consolidated affiliated German partnerships in the legal form of GmbH & Co. KG. The liable partner in this partnership is a GmbH (Limited Company) that does not hold any shares itself, while the investor is the partner limited to his contribution to capital (Co. KG). The only purpose of the liable GmbH is to manage the farm enterprise. It is owned by another GmbH & Co. KG, which is constructed in the same way. In consequence, the investor does not execute any direct power on the management of the farm enterprise, at least in a legal sense. Agricultural enterprises of the holding are run as single entities, physically located in the communities, but the registered office has moved to the hometown of the investor. The former management has been replaced by a new management.

The common bond of the conglomerate of businesses derives from the fact there is a single shareholder behind all enterprises (only small shares belong to other family members and individuals), and all the companies are managed by the same managers.

All the earlier acquired enterprises are arable farms. Earlier milk production in two enterprises has been shut down soon after the acquisition. Only a small herd of suckler cows was being kept in one of the enterprises in order to manage some meadows until 2016. Exact employment data could not be retrieved. From the qualitative interviews we learnt that the staff is pooled in a central (non-agricultural) agroservice enterprise that provides machinery services to all the agricultural enterprises in the region even across long distances. All machines are pooled in this company, too. A side-effect of this is that the company is regionally known by the name of this agroservice business, while the names of the agricultural enterprises are little-known.

Land ownership is separated from the agricultural enterprises. All agricultural land is owned by the private investor or by asset management companies owned by him (and his family members). Statistically, the farms' share of owned land is zero, despite the fact that the investor owns about two third of the land utilised by his agricultural enterprises.

Arable land is more or less – at least as viewed from outside – deliberately shifted between agricultural enterprises (Table 1). This is resulting in some considerable changes of the farm sizes on an annual basis. The overall holding is growing, while trajectories of individual businesses are rather diverse.

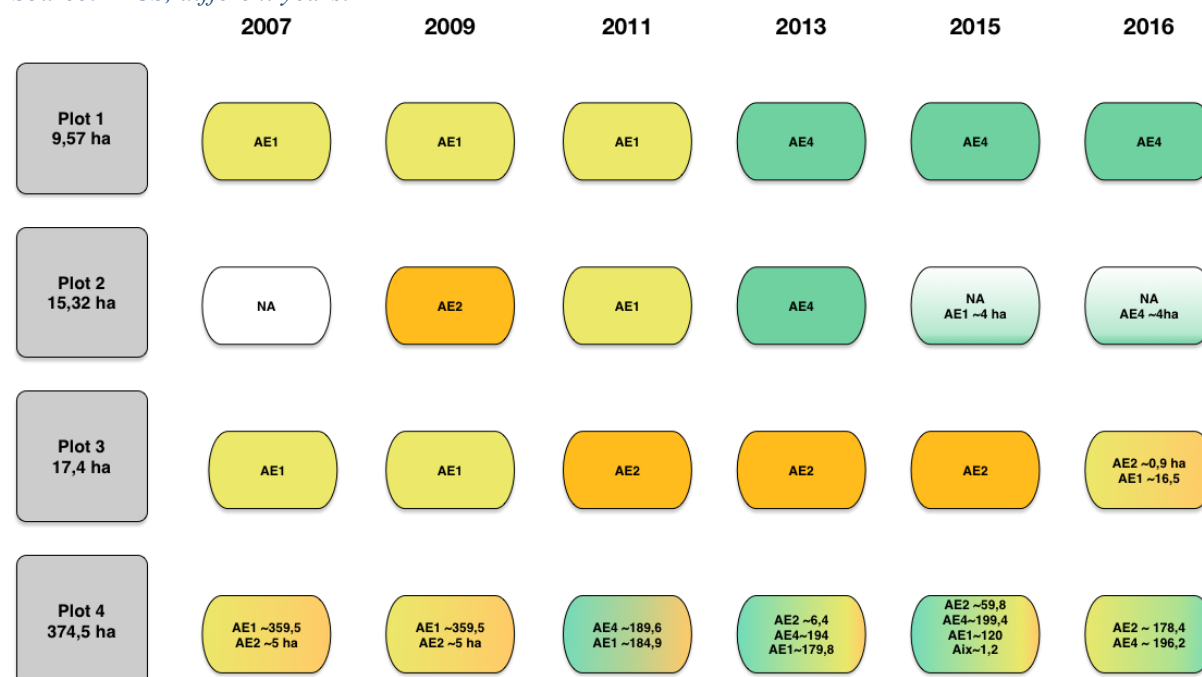
*Table 1: Holding 1 UAA (ha) per Agricultural Enterprise. Source: IACS, different years.*

	2007	2009	2011	2013	2015	2016	2017
<b>AE1</b>	1020	1122	702	545	488	386	384
<b>AE2</b>	736	620	741	756	938	946	914
<b>AE3</b>	141	148	49	122	247	358	336
<b>AE4</b>	0	0	394	623	628	873	837
<b>Total</b>	1898	1890	1887	2046	2301	2563	2471



These changes at the individual enterprise level are also reflected in the ways single plots of agricultural land are assigned to the single enterprises in the consortium. This is illustrated in the following graph of randomly selected plots of land. It shows which AE has claimed for direct payments in selected years.

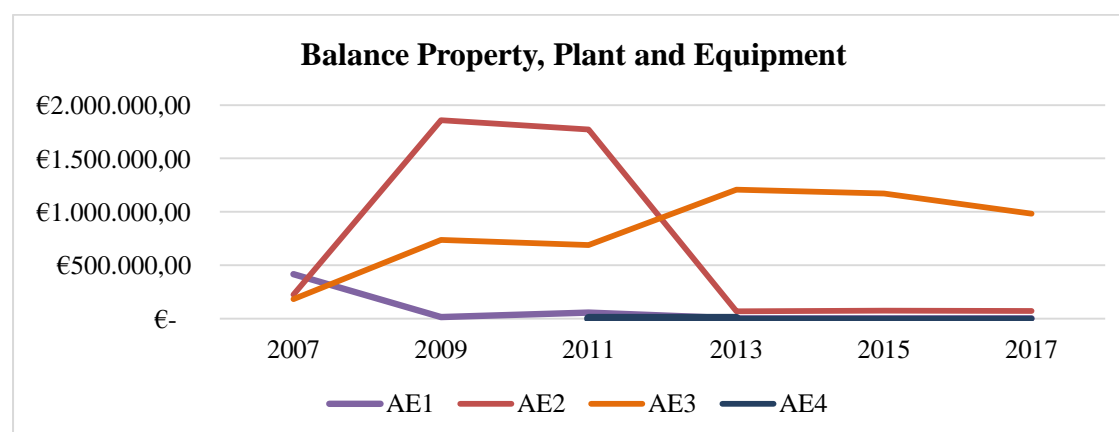
*Figure 2: Allocation of randomly selected plots of land to different agricultural enterprises (AEs). Source: IACS, different years.*



Single plots are moved or even split between individual enterprises on an annual basis. In 2015, plot 4 is split between four companies of the holding. In the case of the missing company name, we assume that this is also a company belonging to the holding, but that is located outside of the area.

The strategy of the company, to pool machinery and staff in a central agroservice business and to transfer land ownership rights to the private investor, is reflected in the financial data, particularly of AE 1 and AE2. These are agricultural businesses without assets. At the same time the value of ‘Property, plant and equipment’ is increasing in AE3.

*Figure 3: Holding 2. Values of Property, Plant and Equipment. Sources: Annual Balances.*



This shows that enterprises may have different roles to play in a larger holding. Yet, in all cases business data does not reflect production cost-benefit relations. Profits can deliberately be assigned to single enterprises according to broader calculations. In this case, the focus of the investor seems to be on having private control over land property rights and reducing risks in agricultural production. Enterprises are designed in a way that they can be easily sold or closed if economic conditions or subsidy regulations change.

## 4.2. Case 2

This agriholding consists of five agricultural enterprises that altogether manage more than 4000 ha in one community in the study area. The holding is linked through a group of five shareholders who each own a different number of shares in individual enterprises. Although the single companies are formally not owned by the main company, the holding presents itself as a single entity to the public. In the public the holding is perceived as a single enterprise (AE1). This lets us assume that the agricultural enterprises are related to each other through further contracts, which are not visible in the published documents.

The holding has evolved as successor of a group of former socialist cooperatives. The group of stakeholders belonged to the management of the cooperatives. In the course of the transition they have bought shares from other employees with private loans. The organisational structure of the holding can be explained by the historical structure of the socialist era, but also risk management and subsidy considerations. The three largest companies combine animal husbandry and arable farming. The main company combines dairy production with more than 1000 cows and about 1000 ha agricultural land, while two other enterprises manage piglet production and hog feeding in closed systems. The remaining two are arable farms (mainly wheat, rape seeds and silage maize).

Exact employment data could not be retrieved. According to the data provided by the company about 70 people are employed in all companies.

Land is owned by the agricultural enterprises, while the shareholders do not own a single hectare individually. Currently the holding owns about 2150 ha altogether, about 85 percent of which is owned by AE1, and the rest is owned by AE5.

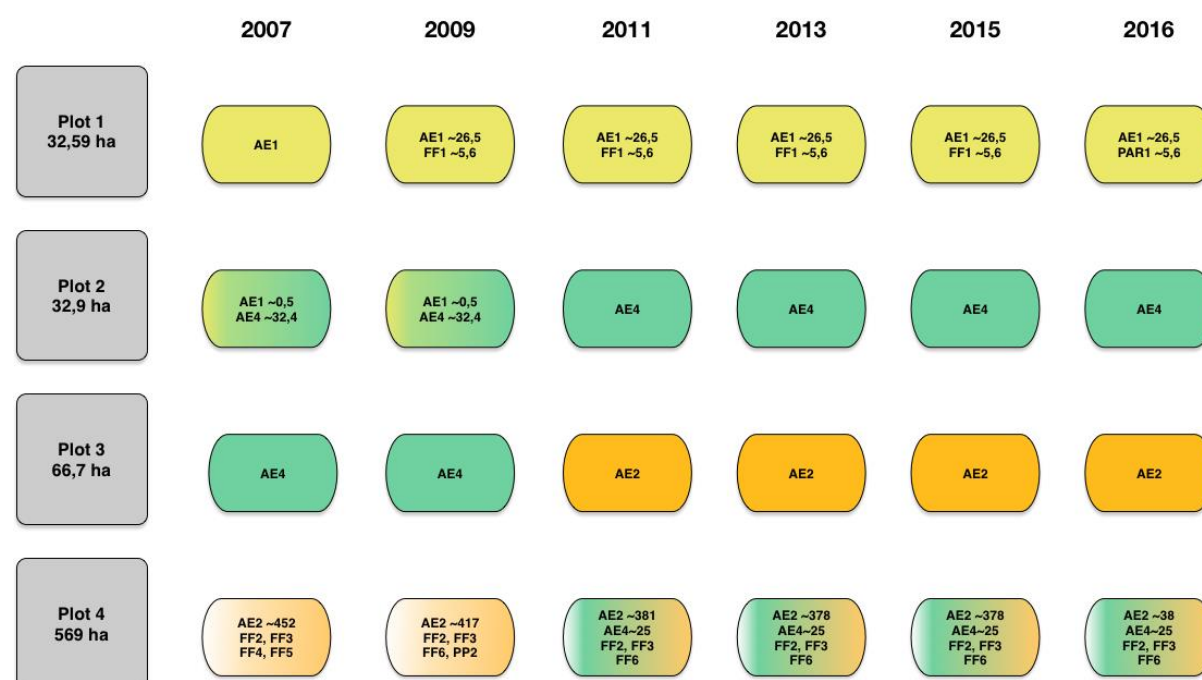
*Table 2: Holding 2 UAA (ha) per Agricultural Enterprise. Source: IACS, different years.*

	2007	2009	2011	2013	2015	2016	2017
<b>AE1</b>	754.7	909.9	766.1	779.7	775.7	770.3	1023.8
<b>AE2</b>	771.6	781.2	816.1	816.9	813.8	816.8	646.7
<b>AE3</b>	932.8	859.6	825.8	773.1	799.8	794.8	554.1
<b>AE4</b>	794.8	740.2	749.3	792.3	793.6	792.9	959.5
<b>AE5</b>	930.3	919.8	909.6	915.0	910.7	906.8	891.4
<b>Total</b>	<b>4184.3</b>	<b>4210.6</b>	<b>4067.0</b>	<b>4077.1</b>	<b>4093.6</b>	<b>4081.6</b>	<b>4075.3</b>

Table 2 shows some changes in the allocation of land between the individual enterprises, but overall the proportions remained rather stable, at least in comparison to case 1. A glimpse on randomly selected land plots confirms this impression. It seems that most plots are more or less firmly associated with one enterprise. Interestingly, to some degree

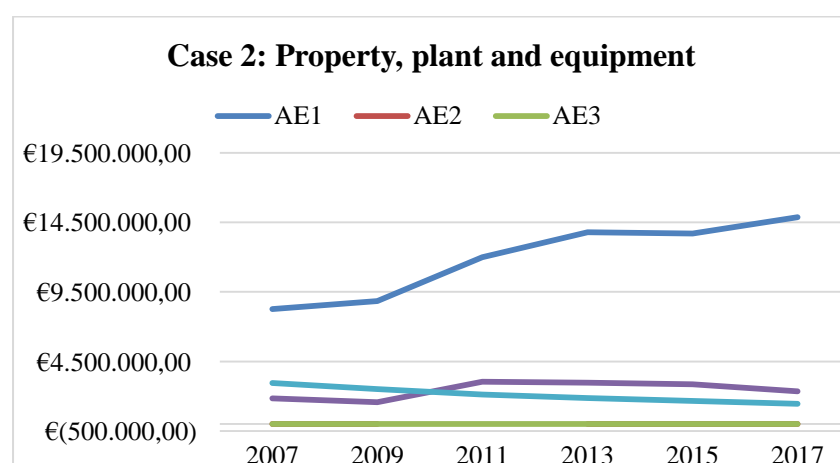
plough exchange with other local (family) farmers seems to be more relevant than in case 1.

Figure 4: Allocation of randomly selected plots of land between different agricultural enterprises (AEs). Source: IACS, different years.



Capital and assets are unevenly distributed within the holding. About 80 percent of the total value is concentrated in AE1. The following graph illustrates this. The two arable farms do not hold any property or equipment, while the hog production units own their production facilities, but only AE5 also owns agricultural land.

Figure 5: Holding 2 Values of Property, Plant and Equipment. Sources: Annual Balances.



However, it is a different story when we look at the equity capital. Here, AE1 only contributes to 65 percent of all equity, while all other enterprises contribute relatively more in comparison to their total capital value. Since receivables contribute largely to total capital of the smaller (arable) farms, it is apparent that transfer prices can be an effective mechanism to allocate profits among companies within the holding.

### 4.3. Case 3

This agriholding consists of three agricultural enterprises, of which two are located in the study region, and an agro-service enterprise. Main actors are an industrial investor, which we call the majority shareholder, and the manager of all businesses, who is also minority shareholder. Initially, the majority shareholder was a limited partner in one small company, but since 2006 the partnership has expanded significantly. The partners bought two further neighbouring agricultural companies, and the original partnership was also reorganised into a consolidated affiliated German partnership in the legal form of GmbH & Co. KG (on the following AE2) .

The legal structure of the single enterprises is similar to case 1. For the two main agricultural enterprises a limited company (GmbH) has been created to be the liable partner. Thus, every agricultural enterprise is an independent entity in a legal sense. The majority shareholder holds the majority of shares of all four enterprises. In 2011 he pooled all his shares in a new asset management company.

The third agricultural enterprise (outside of the study region) is organised as a limited company. The partners bought this enterprise in 2008, and – unlike the other two agricultural enterprises – in 2011 the minority partner has taken over the majority of shares.

All three agricultural enterprises are arable farms. No animals are kept and marketed. In total the three farms manage about 2800 ha, of which 2100 ha are allocated in the study area. In addition, the minority shareholder holds another farm of about 420 ha as sole trader.

In the study region the consortium owns about 1540 ha (~72 percent of the managed land), of which 864 ha are owned by the asset management company of the majority shareholder. In addition, the minority shareholder owns about 250 ha.

According to the annual accounts the three agricultural enterprises employ 10 people. Another 5 people are employed by the agri-service business.

The management is highly centralised. The minority shareholder is the managing director of all agricultural enterprises including the agri-service business. Unlike the other two cases, however, the structures have remained rather stable over the last decade.

*Table 3: Holding 3 UAA (ha) per Agricultural Enterprise. Source: IACS, different years.*

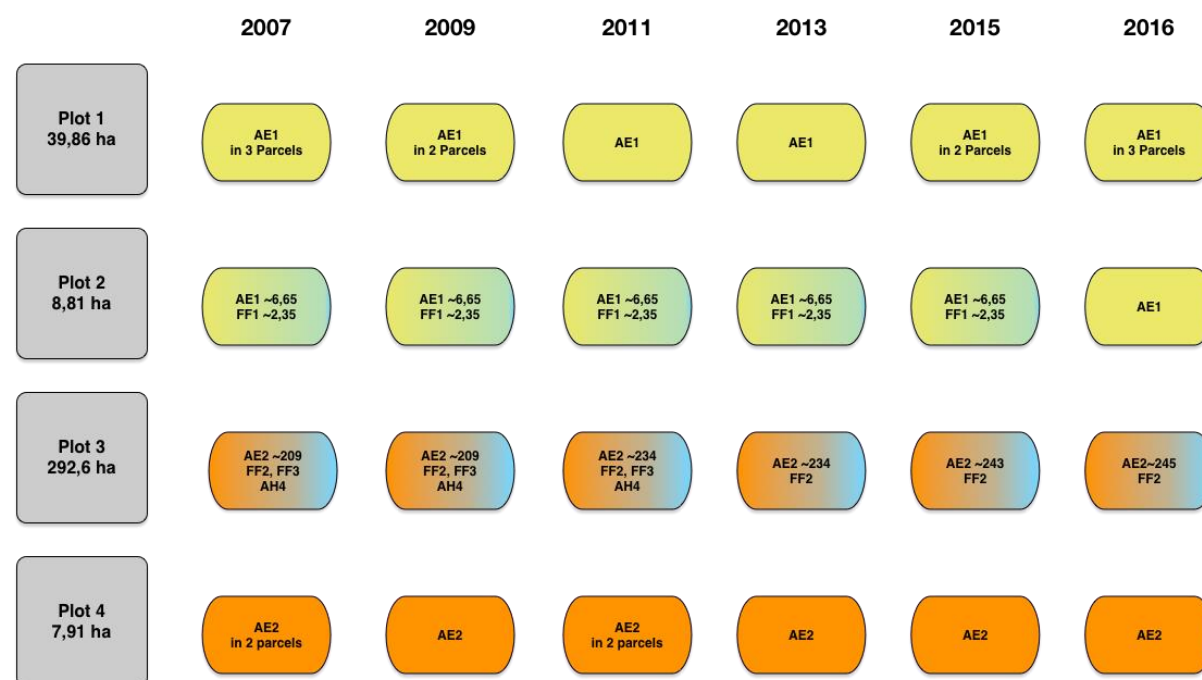
	2007	2009	2011	2013	2015	2016	2017
<b>AE1</b>	1128.1	1111.1	1112.2	1112.2	1137.9	1135.5	1147.6
<b>AE2</b>	814.0	794.0	842.4	885.2	930.6	933.7	947.0

For instance, the table 3 shows that the land allocated to AE1 has remained stable over the last decade, while AE2 is growing, but not at the expense of AE1.

This land management pattern is confirmed when looking at single plots. Figure 6 illustrates two typical patterns. Land is not rotated between the agricultural enterprises. If the land is split into smaller parcels, all parcels remain in the same enterprise. If land blocks are split among different users, land is not rotating between them (plough

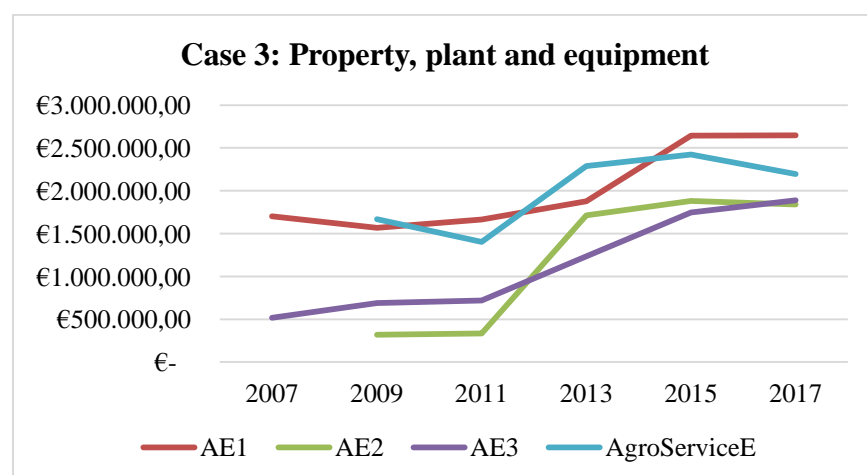
exchange), but the allocation remains stable. However, holding 3 is expanding its share of land at the expense of other land users.

Figure 6: Allocation of randomly selected plots of land among different agricultural enterprises (AEs). Source: IACS, different years.



Unlike the other cases this holding does not pool financial resources. Instead, all enterprises show indication of substantial investments into real assets (Figure 7). To some extent this can be explained by land acquisitions, since the companies own about 670 ha UAA, but there are also real investments. In particular, AE1 and AE2 serve as a container for the majority owner's financial capital. From 2009 and 2011 the total value of these two enterprises increased from around 4 Mio. € to over 16 Mio. €, largely in form of financial assets. While in the cases 1 and 2 we found undercapitalised arable farms with no fixed assets, here we find another extreme of overcapitalised firms.

Figure 7: Holding 3 Values of Property, Plant and Equipment. Source: Annual Balance, several years.



All in all, holding 3 follows another path than holding 1, although similar structures have been developed. But labour and financial resources are not pooled outside the agricultural enterprises. Instead two enterprises seem even to serve as a storage for financial assets.

#### 4.4. Consolidated Farm Structures

The cases illustrated above are not the only agricultural holdings we identified in the region. Indeed, we assigned 29 agricultural enterprises to 9 different holdings. Most, but not all of them, are legal entities usually in the form of limited companies (GmbH) or consolidated affiliated German partnerships in the legal form of GmbH & Co. KG. However, in some cases holdings include also private businesses, run by one or all partners of the consortium.

Based on the criteria ‘local/cross-regional’ and ‘the origin of the holding’ we distinguish three different types of holdings.

- **Cross-regional holdings (CRH)** are consortia where one or more non-local investors exert control as the majority shareholder. They also own further agricultural enterprises outside of the study area. They accessed the area through acquisitions of large agricultural enterprises or even holdings of type 2. We assign case 1 and case 3 to this group.
- **Local holdings as successors of socialist cooperatives (LH)** are the products of post-socialist transitions. They may have emerged when several cooperatives decided to keep the holding structures which were already established under socialism. The main reasons to maintain a decentralised structure were the complexity of property distribution after unification and the heterogeneous starting conditions in the cooperatives. However, holding structures may also have emerged as a response to changing subsidy regulations (e.g. for suckler cows or to comply with minimum requirements for the number of animal units per ha). Despite their considerable size (at least in comparison to Western Europe), their focus remains local, which means they do not expand further than into the direct neighbourhood. If they grow, they take over the land and assets of smaller farms in the community or buy corporate farms in neighbouring areas. Case 2 belongs to this group.
- **New local holdings (NLH)** are locally based holdings that have been created after German unification. The holding structure emerged through the acquisition of neighbouring farms and/or the foundation of new businesses as a response to subsidy regulations. In this group we often find a composition of sole proprietorship, non-incorporated partnership and corporate enterprises (GmbH).

Table 4: Consolidated Farm Structure 2017. Source: IACS, 2017; Land registry.

Organisational Type	Number of Parent Businesses	Number of Agricultural Enterprises that receive subsidies	UAA (ha)	UAA share (%)	UAA owned by Agri. Enterprises %	UAA owned by Agri. Enterprises and Investors %	Amount of subsidies paid	
							Total	Per Parent Business
Cross-Regional Holding	3	10	8053	20.5%	28,1%	50%	1943.2	647.7
Local Holding (Successors of Cooperatives)	4	14	13653	34.7%	57,7%	57,7%	3764.5	941.1
New Local Holding	2	5	3456	8.8%	51%	56,1%	920.6	460.3
Single Corporate Enterprises with more than 1000 ha	2	2	2502	6.4%	48,6%	48,6%	707.4	353.7
All types of AEs from 100 to 1000 ha	32	39	11123	28.3%	33,1%	33,1%	3215.7	94.6
Sole proprietors below 100 ha	33	34	534	1.4%	43%	43%	298.5	8.8
Total/ Average	76	104	39320	100.0 %	43,7%	50%	10849.9	135.6

Table 4 shows a consolidated farm structure in which holdings are treated as single entities. Therewith,

- the number of agricultural firms is decreasing from 104 to 76, and the average (consolidated) farm size is increasing to over 500 ha.
- The holdings control almost two thirds of the UAA and receive a similar proportion of agricultural subsidies.
- Although LHs on average appear to be the largest holdings, one has to take into account that the CRHs own further agricultural enterprises outside the study region. Further, currently the CRHs are in most cases continuously growing through further acquisitions inside and outside the region.
- CRHs share of land owned is substantially underestimated, when only the land owned by agricultural enterprises is known.

## 5. Summary and Discussion

Our research question was whether business parameters are affected by holding structures, and to which extent this is reflected in statistical data. In order to answer these questions, an exploratory nested case study approach was applied which combines business and community cases. It could be shown that the emergence of holding structures in the study area has a significant effect on business parameters of individual agricultural enterprises within the consortium.

Holding structures allow the separation of capital, assets, and land from the production process. A common element in all the three cases is the arable farm – in two cases without any assets (machinery, land) – and a minimum of employed staff. Within the consortium, individual enterprises may be used as pools for physical assets and people.



These pooling enterprises may be agricultural or non-agricultural enterprises (e.g. a centralised agri-service company).

In two cases of cross-regional investors we found out that agricultural land is also completely separated from agricultural enterprises and either owned by a specialised estate management company or the investor personally.

Thus, in agricultural statistics two indicators may point to the existence of holding structures:

- Agricultural enterprises that do not own land;
- Arable farms without any property, plant and equipment assets.

Taking holding structures into account by creating consolidated farm structures shows a significant impact on the interpretation of agricultural statistics. At least for East Germany, the case study evidence allows the assumption that concentration of farms and land ownership is far more advanced than standard statistical reports reveal. Particularly, the separation of land ownership from agricultural business disguises that owners of large corporate businesses might own significantly more land than agricultural statistics suggest.

At the same time, agricultural employment data may underestimate agricultural employment, since a growing number of employees who are working in or for agricultural production are organised in specialised non-agricultural service businesses.

Regarding the question whether cross-regional holdings differ from local holdings, the answer is, at the current stage of the research, moderately 'yes'. While some organisational patterns are similar (like the creation of arable farms without physical assets), others are distinctively different (e.g. the degrees of centralisation of machinery and of land ownership separation). However, it is not clear to what extent local holdings will follow the path of specialisation and outsourcing further in the future. Also, further case studies may reveal new and more differentiated evidence. What we do know, however, is the growing relevance of holding structures for the agricultural sector in general, and cross-regional holdings in particular. While the total number of the latter group appears to be modest, their impact can be considerable, since the holdings are often very large in terms of utilised land.

From a business management perspective, the trajectory of separation of assets and land ownership from production units makes sense for a couple of reasons, such as the reduction of risks and increasing efficiency, e.g. through specialisation of land and estate management functions or centralisation of supply and marketing.

However, regarding the theorising about agricultural firms, it is evident that none of these rationalities are production-related. This is reflected in the fact that the profitability of agricultural enterprises becomes subject to transfer agreements (e.g. service and product prices/land rents etc.) between companies of a holding. The holding structures can be increasingly attributed to organisational environments (markets, legal system) rather than pure production requirements. The single enterprise appears as a bundle of rights/duties rather than a production unit.

The traditional agricultural economic theorising of agricultural firms (e.g. Allen and Lueck, 1998) that is built around the image of the owner-entrepreneur and focussing the management of the production process is currently poorly equipped to adequately describe and conceptualise the newly emerging organisational structures. It is necessary to adapt organisational theories and frameworks which put a stronger focus on



organisational environments (e.g. Aldrich and Ruef, 2006, Scott and Davies, 2007). Furthermore, theory should move beyond the family vs. corporate farming dichotomy by opening perspectives not only to analyse differences between these two forms, but also to acknowledge the diversity of the newly emerging variety of organisational forms at the edge between family and corporate farming, and within corporate agriculture. Only then we will also be able to modify agricultural statistics, so that it reflects the new organisational realities.

## References

- Aldrich, H. E. and Ruef, M. (2006). *Organizations Evolving*. London: Sage.
- Allen, D. W. and Lueck, D. (1998). The Nature of the Farm. *Journal of Law and Economics* 41: 343-383.
- Bisnode Deutschland GmbH, o.J.: Bisnode Firmendatenbank, Bisnode: Darmstadt.
- Flick, U. (2014). *An Introduction to Qualitative Research*. London/ Thousand Oaks, CA/ Delhi: Sage.
- Forstner, B. and Zavyalova, E. (2017). Betriebs- und Unternehmensstrukturen in der deutschen Landwirtschaft: Workshop zu vorläufigen Ergebnissen und methodischen Ansätzen, Thünen Working Paper 80. Braunschweig: Thünen-Institut.
- Hermans, F. L. P., Chaddad, F. R., Gagalyuk, T., Senesi, S., Balmann, A. (2017). The emergence and proliferation of agroholdings and mega farms in a global context. *International Food and Agribusiness Management Review* 20: 175-186.
- Hubert, C. (2018). Capital/Labour separation in French agriculture: The end of family farming? *Land Use Policy* 77: 553-558.
- Knacksted, U. (1998). Die Holding im Zivil- und Steuerrecht. *GStB Gestaltende Steuerberatung*: 7-12.
- Laschewski, L. (1998). Continuity and Change: Agricultural Restructuring in East Germany. *Eastern European Countryside* 4: 37-48.
- Laschewski, L. (1998). *Von der LPG zur Agrargenossenschaft: Untersuchungen zur Transformation genossenschaftlich organisierter Agrarunternehmen in Ostdeutschland*. Berlin: Sigma.
- Moreno-Pérez, O. M. and Lobley, M. (2015). The Morphology of Multiple Household Family Farms. *Sociologia Ruralis* 55: 125-149.
- Nguyen, G. v. and Purseigle, F. o. (2012). Les exploitations agricoles à l'épreuve de la firme [The Corporate Challenge to the Family Farm. The Example of the Camargue Region of Southern France]. *Études rurales* 190: 99-118.
- Pritchard, B., Burch, D., Lawrence, G. (2007). Neither 'family' nor 'corporate' farming: Australian tomato growers as farm family entrepreneurs. *Journal of Rural Studies* 23: 75-87.
- Scott, W. R. and Davies, G. F. (2007). *Organizations and Organizing. Rational, Natural, and Open System Perspectives*. Upper Saddle River, New Jersey: Pearson.
- Tietz, A. (2017). Überregional aktive Kapitaleigentümer in ostdeutschen Agrarunternehmen: Entwicklungen bis 2017, Thünen Report 52. Braunschweig.

Yin, R. K. (2009). Case Study Research - Design and Methods. Thousand Oaks, London, New Delhi: Sage Publications.