

The World's Largest Open Access Agricultural & Applied Economics Digital Library

This document is discoverable and free to researchers across the globe due to the work of AgEcon Search.

Help ensure our sustainability.

Give to AgEcon Search

AgEcon Search http://ageconsearch.umn.edu aesearch@umn.edu

Papers downloaded from **AgEcon Search** may be used for non-commercial purposes and personal study only. No other use, including posting to another Internet site, is permitted without permission from the copyright owner (not AgEcon Search), or as allowed under the provisions of Fair Use, U.S. Copyright Act, Title 17 U.S.C.



Presentation from the USDA Agricultural Outlook Forum 2017

United States Department of Agriculture 93rd Annual Agricultural Outlook Forum "A New Horizon: The Future of Agriculture"

> February 23-24, 2017 Arlington, Virginia



Brexit -UK farming steps out into the world

USDA Outlook Forum Paul Temple

The EU

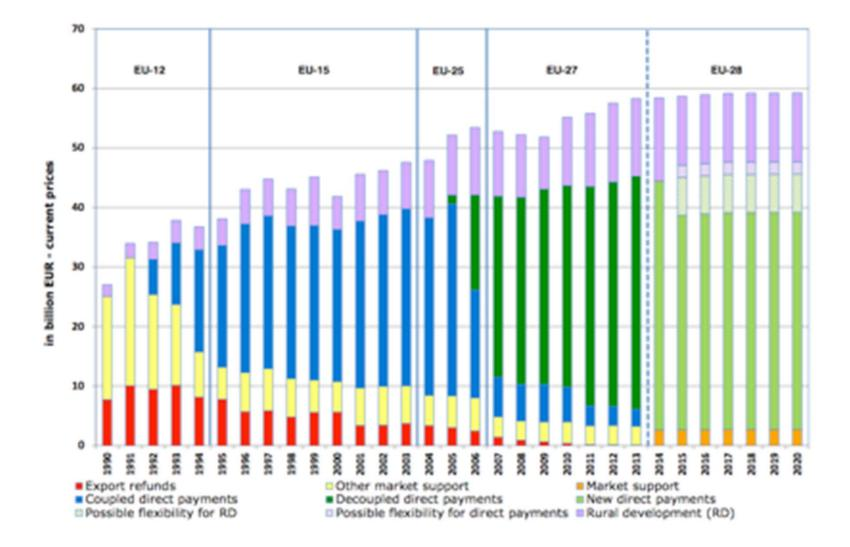


In numbers:

- 28 member states
- Covering 1.7 million square miles
- 500 million people
- 10.8 million farmers
- 431 million acres of farmland

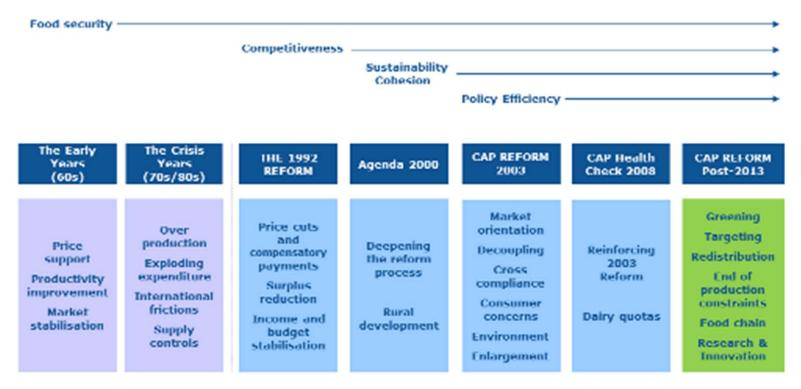


CAP and its policy levers



The evolution of the Common Agricultural Policy

Historical development of the CAP (1962 →)





A policy for UK Agriculture





Our support for the industry

http://www.ahdb.org.uk/news/EUReferendum



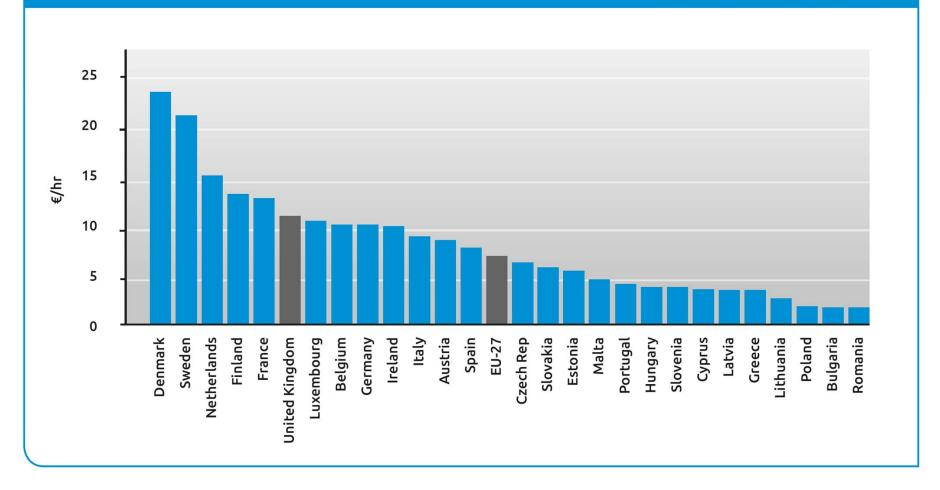


The impact of Brexit on the UK agricultural workforce



Average wages euro/hour by country (2012)

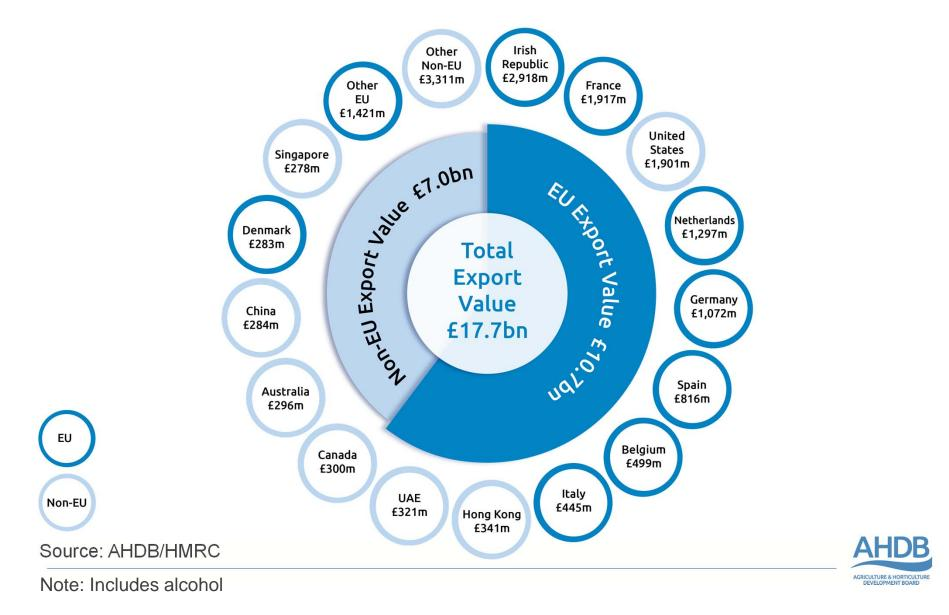
Source: Farm Accountancy Data Network 2012



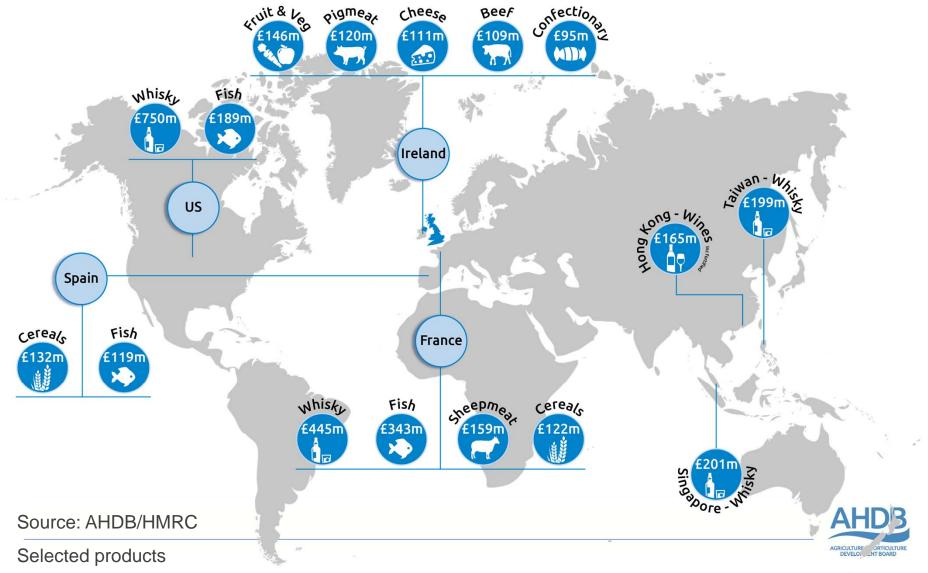


What might Brexit mean **for UK trade** in agricultural products?

2015 UK food and drink export values by destination



UK exports – key products and markets



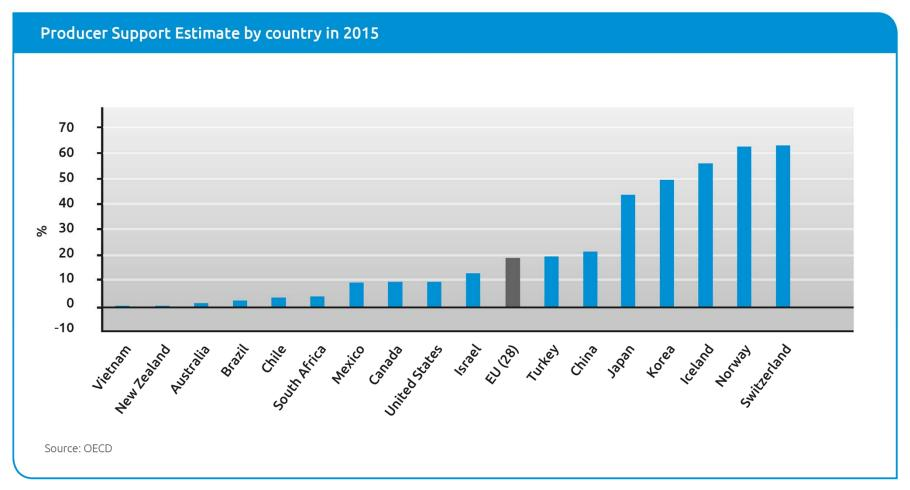
Shifting trade deal dynamics?







Agricultural support levels



UK Governments have been critical of value for money offered by Pillar 1 direct payments, but funding guaranteed until 2020.



