

The World's Largest Open Access Agricultural & Applied Economics Digital Library

This document is discoverable and free to researchers across the globe due to the work of AgEcon Search.

Help ensure our sustainability.

Give to AgEcon Search


AgEcon Search
http://ageconsearch.umn.edu
aesearch@umn.edu


Papers downloaded from **AgEcon Search** may be used for non-commercial purposes and personal study only. No other use, including posting to another Internet site, is permitted without permission from the copyright owner (not AgEcon Search), or as allowed under the provisions of Fair Use, U.S. Copyright Act, Title 17 U.S.C.

Commerce




Organization
- and Performance
- of World Food
- Systems: NC-194





The work reported herewithin contributes to the objectives of North Central Regional Project NC-194 a joint research project of state agricultural experiment stations and the U.S. Department of Agriculture



IMPERFECT COMPETITION AND INTERNATIONAL TRADE: THE USE OF SIMULATION TECHNIQUES

IAN M. SHELDON

OP-24

APRIL 1991

DEPARTMENT OF AGRICULTURAL ECONOMICS AND RURAL SOCIOLOGY OHIO STATE UNIVERSITY, COLUMBUS, OHIO

Paper presented at the Workshop on Industrial Organization and International Trade, NC-194, Columbus, Ohio, April 24-25, 1991

Introduction

Following the publication of Brander and Spencer's (1985) paper, there has been considerable development in the literature concerning the use of industrial and trade policy where markets are imperfectly competitive¹. Much of this literature indicates that, given divergences between price and marginal cost, it may be optimal for governments to help domestic firms to capture a larger share of rents from international markets through the use of policies such as export subsidies and import tariffs. Examples of the analysis of 'strategic' trade policy in the agricultural economics literature are, Thursby (1988) who applies the Brander and Spencer rationale to trade in wheat, and McCorriston and Sheldon (1991) who apply Dixit's (1988a) model to the UK fertilizer market, taking into account the effect on optimal trade policies of changes in market structure.

Despite these theoretical developments, very little empirical work has been conducted to test the scope and significance of the theoretical results. The research that has been done focusses entirely on the use of simulation techniques, the best-known industry-level studies being those of Dixit (1988b), Baldwin and Krugman (1988) and Venables and Smith (1986, 1988). There have also been some general equilibrium studies, notably that of Cox and Harris (1985)².

These simulation methods, which are conducted in a manner very similar to computable general equilibrium models, have been labelled by Krugman (1986) as, "Industrial Policy Exercises Calibrated to Actual Cases" (IPECACs). The basic method is to specify a theoretical model that captures certain features of imperfectly competitive

¹ For a recent survey of this literature, see Helpman and Krugman (1989).

² See Norman (1989) and Richardson (1990) for useful surveys of this literature.

markets such as oligopolistic interaction, product differentiation and scale economies. Each model contains a number of parameters and endogenous variables such as prices and quantities. Some of the parameters are taken from external estimates, while the rest are calibrated to the model in order to reproduce the chosen base-period data. The models are used to simulate changes in policy regimes, such as the imposition of import tariffs, and then the relevant welfare effects are calculated.

The objective of this paper is to provide both an understanding of the workings of such models, how to use them and also their limitations. As this is a relatively new area of research, there is no generally accepted methodology apart from the basic process of calibration, thus focussing on some specific calibration/simulation models is a means of understanding the procedure and its limitations. Section 1 examines in some detail the types of theoretical model that have been developed and the process of model calibration. In order to keep the analysis manageable, only industry-level, partial equilibrium models will be considered. Section 2 considers the types of problem such techniques have been used to address, while in Section 3, the limitations of the technique are outlined.

1. Calibration/Simulation Models

While several theoretical models have been developed in the calibration/simulation literature, in keeping with Helpman and Krugman (1989), it is useful to divide them into two types. First, there are those models that assume a fixed market structure, irrespective of changes in government policy. The focus here will be on the pioneering work of Dixit (1988b) and similar analysis by Thursby and Thursby (1990, 1991). These two models also

provide a useful contrast in approaches to model calibration. The second group of models assume there is freedom of entry and exit, such that in equilibrium profits are driven to zero³. The models developed by Baldwin and Krugman (1988) and Venables and Smith (1986, 1988) will be considered here. These two models are also of interest in the manner in which they deal with economies of scale.

The distinction between market structures is useful for two reasons. First, the models with fixed firm numbers allow for a direct test of the Brander and Spencer "rent-shifting" argument for trade policies, as firms will be making profits in the base-line equilibrium. In contrast, the free-entry models focus on the gains from policy where firms are able to more fully realize economies of scale and consumers benefit from greater variety as new firms enter into differentiated product markets. Second, free-entry models imply that in equilibrium, prices will equal average costs, consequently, in cases where cost data are unavailable, inferences can be made about costs from the observed market outcome.

(i) Models with Fixed Market Structure

(a) The earliest example of an IPECAC is that developed by Dixit, which he applied to the US automobile industry. The model, based on Dixit's (1988a) theoretical work, has a relatively simple structure and is fairly "user-friendly". The model is set up in the context of a market structure where a number of symmetric, domestic firms (subscript 1) compete in the home market with a number of symmetric, foreign firms (subscript 2). Both sets of firms are assumed to face a constant cost technology, market structure is fixed and although

³ If an integer constraint is observed, there can be positive profits in equilibrium that would disappear with further entry.

the domestically produced product is homogeneous, as is the foreign product, the two product types need not be perfect substitutes.

If other sectors of the economy are regarded as a competitive *numeraire*, so that the consumer's utility function is linear and separable in the *numeraire*, partial equilibrium analysis can be conducted with respect to the two goods. So a representative consumer maximizes surplus as given by:

(1)
$$S_i - U(Q_1, Q_2) - \sum_{i=1}^2 p_i Q_i$$

where Q_i and p_i are the amount and price of the home and foreign good respectively, and the utility function $U(Q_1,Q_2)$ is the following quadratic:

(2)
$$U(Q_1,Q_2) - a_1Q_1 + a_2Q_2 - (b_1Q_1^2 + b_2Q_2^2 + 2kQ_1Q_2)/2$$

where a_i, b_i and k are assumed positive.

This utility maximizing problem generates the following inverse demand functions:

$$(3) p_1 - a_1 - b_1 Q_1 - k Q_2$$

$$(4) p_2 - a_2 - b_2 Q_2 - kQ_1$$

where b_1b_2 - $k^2>0$ if the products are imperfect substitutes, b_1b_2 - $k^2=0$ if they are perfectly substitutable. The direct demand functions can be written as:

$$Q_1 - A_1 - B_1 p_1 + K p_2$$

$$Q_2 - A_2 - B_2 p_2 + K p_1$$

where all the parameters are positive, and as above, the same conditions on B_1B_2 - K^2 apply.

The parameters of the inverse demand system can also be expressed in terms of the direct demand system as:

(7)
$$a_{1} - \frac{A_{1}B_{2} + KA_{2}}{B_{1}B_{2} - K^{2}}; \qquad a_{2} - \frac{A_{2}B_{1} + KA_{1}}{B_{1}B_{2} - K^{2}}$$

$$b_{1} - \frac{B_{2}}{B_{1}B_{2} - K^{2}}; \qquad b_{2} - \frac{B_{1}}{B_{1}B_{2} - K^{2}}; \qquad k - \frac{K}{B_{1}B_{2} - K^{2}}$$

On the supply side, there are n_1 and n_2 domestic and foreign firms respectively. Profits for a representative firm in each sector are given by:

(8)
$$\pi_1 - (p_1 - c_1 + s)q_1$$

(9)
$$\pi_2 - (p_2 - c_2 - t)q_2$$

where c_i are costs, s is a production subsidy that may be paid to the domestic firm and t is a tariff that may be imposed on the imported product⁴.

The behavioral assumption of the model is one where firms' reactions to one another are treated as a Nash equilibrium with conjectural variations. (The problems associated with this approach to modelling oligopoly are discussed in Section 3). Following Dixit (1988a), suppose the conjectures are denoted as v_{ij} , where i,j=1,2, and are interpreted as the amount by which each firm i believes each other firm j will react to a change in its output. Hence a domestic firm expects domestic output Q_1 to increase by $1+(n_1-1)v_{11}$ when it increases its output by one unit and imports Q_2 to increase by n_2v_{12} .

⁴ Dixit (1988a) has shown that in a full optimum, a production subsidy should be targeted at the domestic firms in order to remove the monopoly distortion and a tariff imposed on imports.

Assuming domestic and foreign firms set output to maximize profits, the first-order conditions can be written as:

(10)
$$p_1 - c_1 + s + q_1 \left[\frac{\delta p_1}{\delta q_1} \left\{ 1 + (n_1 - 1) v_{11} \right\} + \frac{\delta p_1}{\delta q_2} n_2 v_{12} \right]$$

(11)
$$p_2 - c_2 - t + q_2 \left[\frac{\delta p_2}{\delta q_2} \left\{ 1 + (n_2 - 1) v_{22} \right\} + \frac{\delta p_2}{\delta q_1} n_1 v_{21} \right]$$

Given the n_1 domestic and n_2 foreign firms are assumed to be symmetric, expressions (10) and (11) can be aggregated to give:

$$(12) p_1 - c_1 + s - Q_1 V_1 - 0$$

$$(13) p_2 - c_2 - t - Q_2 V_2 - 0$$

where the aggregate versions of the conjectural variations parameters can be defined as:

$$(14) V_1 - [b_1\{1 + (n_1 - 1)v_{11}\} + kn_2v_{12}]/n_1$$

(15)
$$V_2 - [b_2\{1 + (n_2 - 1)v_{22}\} + kn_1v_{21}]/n_2$$

The conjectural variations parameters V_i can reflect varying degrees of competitiveness in the market. For example, if firms act in Cournot fashion, $V_i = -b_i/n_i$, and as n_i increases, the more competitive the Cournot outcome becomes. In the limit, $V_i = 0$, i.e. the perfectly competitive outcome.

Notice that although conjectures can be split into components corresponding to the separate responses of the domestic and foreign firms, these are collapsed into the single parameter V_i , which determines the effect of domestic and foreign firms' behavior on the market outcome. Consequently, in calibrating Dixit's model, given data on p_i , Q_i , c_i , t and s_i , the V_i can be solved for from the first-order conditions (12) and (13). However, as will

be discussed shortly, Thursby and Thursby explicitly separate out the conjectures in their work.

In order to obtain equilibrium prices and quantities following a change in the policy regime, the first-order conditions (12) and (13) are combined with the inverse demand functions, the explicit solutions being:

(16)
$$\begin{bmatrix} Q_1 \\ Q_2 \end{bmatrix} - \frac{1}{\Delta'} \begin{bmatrix} b_2 + V_2 & -k \\ -k & b_1 + V_1 \end{bmatrix} \begin{bmatrix} a_1 - c_1 + s \\ a_2 - c_2 - t \end{bmatrix}$$

(17)
$$\begin{bmatrix} p_1 \\ p_2 \end{bmatrix} - \begin{bmatrix} a_1 \\ a_2 \end{bmatrix} - \frac{1}{\Delta'} \begin{bmatrix} \Delta + b_1 V_2 & kV_1 \\ kV_2 & \Delta + b_2 V_1 \end{bmatrix} \begin{bmatrix} a_1 - c_1 + s \\ a_2 - c_2 - t \end{bmatrix}$$

where $\Delta = (b_1b_2-k^2)$ and $\Delta' = (b_1+V_1)(b_2+V_2)-k^2$.

(b) Turning to Thursby and Thursby's model, this is essentially of the same generic type as Dixit's, the major difference being the context in which it is used and the manner in which conjectural variations are handled. Following the Brander and Spencer model, Thursby and Thursby consider a situation where two countries, both producing an agricultural commodity, compete in the world market. The commodity is produced under competitive market conditions in each country and sales are conducted through distributors in both the home and world market. In country 1, distribution is via a marketing board, while in country 2, distribution is via n private firms, j=1....n, each assumed to maximize profits. Of these firms, g sell in the domestic and export market, h sell only in the domestic market. Similar to Dixit's model, the two countries' commodities are not necessarily perfect substitutes.

The model is based on the same type of demand system described in expressions (3)(6) for the world market, where in what follows, p_i^x and Q_i^x are the prices and quantities of

commodity exports from the two countries, subscript 1 referring to the marketing board in country 1, subscript 2 to the private marketing firms in country 2. The superscript x refers to exports, and p_i^x can incorporate tariffs. An inverse demand function for the commodity also exists in each country where p_i^d and Q_i^d are the respective domestic prices and quantities.

For simplicity, assume the world market is one country. The marketing board maximizes the joint returns R_1 of domestic commodity producers plus export revenue, while the private marketing firms in country 2 maximize profits, their respective objective functions being:

(18)
$$R_1 - (p_1^d + r_1)Q_1^d + (p_1^x - c_1^x + xs_1)Q_1^x - f_1 - \int_0^{Q_1^d + Q_1^x} [p_1^f(q) - s_1]dq$$

$$\pi_{2j} - p_2^d q_{2j}^d + p_2^x q_{2j}^x - p_2^f (Q_2^d + Q_2^x) (q_{2j}^d + q_{2j}^x) - f_{2j}^x - f_{2j}^d + (s_2 + r_2) q_{2j}^d + (s_2 + xs_2 - c_2^x) q_{2j}^x$$

In expression (18) for the marketing board p_1^d , p_1^x , Q_1^d , Q_1^x are as defined, $p_1^f(q)$ is the competitive commodity supply price, c_1^x are export transport costs, f_1 are fixed costs and r_1 , xs_1 and s_1 are consumer, export and marketing board subsidies respectively⁵. Expression (19) refers to that for a representative firm j, where p_2^d , p_2^x , q_{2j}^d and q_{2j}^x are as defined and $p_2^f(Q_2^d + Q_2^x)$ is the competitive commodity supply price, c_2^x are export transport costs, f_{2j}^x and f_{2j}^d are the fixed costs of export and domestic operations, where for firms j = 1....g, f_{2j}^x are lower than those for firms j = g + 1....n, i.e. export firms g have an advantage over those

⁵ These policies are included in line with Thursby's (1988) earlier analysis of optimal intervention whereby policies are targeted at each distortion, i.e. the consumer subsidy deals with monopoly power, the marketing board subsidy with any potential monopsony power and the export subsidy with foreign trade.

that compete only in the domestic market. Finally, r_2 , xs_2 and s_2 are consumer, export and producer subsidies respectively.

As with Dixit's model, the behavioral assumption adopted here is one of a Nash equilibrium with conjectural variations. So assuming the marketing board is not regulated in country 16, its first-order conditions in the home and export market are:

(20)
$$p_1^d(1+e_1^d) - p_1^f - (s_1+r_1)$$

(21)
$$p_1^x(1+e_1^x+e_{12}^x\nu_{12}Q_1^x/Q_2^x)-p_1^f+c_1^x-(s_1+xs_1)$$

where e_1^{d} is the domestic inverse elasticity of demand, e_1^{x} is the inverse elasticity of demand for country 1's exports and e_{12}^{x} is the inverse cross elasticity of demand for country 1's exports with respect to country 2's exports. v_{12} is the marketing board's conjecture about how country 2's firms will react to a change in its output, i.e. dQ_2^{x}/dQ_1^{x} , where for Cournot conjectures $v_{12}=0$. In the case of Bertrand conjectures, the marketing board believes that when it increases its exports, country 2's firms will reduce their exports by just enough to keep their prices constant. Hence the conjectural variations term v_{12} can be defined as⁷:

(22)
$$v_{12} - \left(\frac{\delta Q_2^x}{\delta p_1^x} / \frac{\delta Q_1^x}{\delta p_1^x} \right) \bigg|_{\delta p_2^x = 0} - \frac{K}{-B_1} - \frac{k}{b_2}$$

where K, B_1 , k and b_2 are taken from the direct and inverse demand functions respectively. If the goods are perfect substitutes, v_{12} =-1 which would be the limiting case of perfect competition, and as the goods become less substitutable, v_{12} declines in value.

For the private firms in country 2, it is assumed that the domestic market is

⁶ The case of a regulated marketing board is also considered by Thursby and Thursby.

⁷ See Eaton and Grossman (1985) for a derivation of this.

competitive, the focus being on the first-order condition for those firms that export. As with Dixit, there are g symmetric exporters, the first-order condition for a representative firm being:

(23)
$$p_2^x[1 + (e_2^x/g)(1 + v_{j22}) + e_{21}^x v_{j21} q_{2j}^x/Q_1^x) - p_2^f + e_2^x - s_2 - xs_2 + \psi q_{2j}^x(1 + v_{j22})$$

where e_2^x is the inverse elasticity of demand for country 2's exports, e_{21}^x is the inverse cross elasticity of demand for country 2's exports with respect to country 1's exports. v_{j22} is the conjecture of a representative exporting firm about other exporting firms from country 2, while v_{j21} is the conjectural variations term vis-à-vis the marketing board⁸. Ψ is defined as $\delta p_2^f/\delta(Q_2^d+Q_2^x)$. Again the conjectural variations terms take particular values for the Cournot and Bertrand cases. Critically, however, it is possible that $v_{j22} \neq v_{j21}$.

In order to obtain equilibrium prices and quantities following a change in policy, the first-order conditions (20) and (21), g versions of (23), a market-clearing equation for country 2's domestic market, and the inverse demand functions for exports are combined in order to get a solution similar to (16) and (17).

(ii) Calibration of Models with Fixed Market Structure

Turning to the process of calibrating the two models outlined, although they are essentially the same model, differing approaches to calibration have been adopted. In the case of Dixit's model, if the focus is on equations (3)-(6), in order to use the model for simulation, estimates of the demand parameters are required. Inspection of (5) and (6) shows that, given base-line values of P_1 , P_2 , Q_1 and Q_2 , there are still five unknowns, A_1 , A_2 , B_1 , B_2 and K, consequently three further expressions are required to solve the system. Dixit deals with this by deriving expressions for the elasticities of demand and substitution which can then be set equal to external estimates of those parameters.

⁸ Note that v_{j21} is defined in a similar fashion to v_{j12} and can be derived in similar fashion, however, v_{j22} cannot be derived explicitly in terms of the parameters of the demand system.

Taking the price elasticity of demand first, as the products are being treated as imperfect substitutes, this is interpreted as being the effect of an equiproportionate rise in the price of the two products on total consumer expenditure Q. Therefore letting $p_1 = p_1^0 P$ and $p_2 = p_2^0 P$, where p_1^0 and p_2^0 are initial prices and P is the proportional change factor, consumer expenditure can be written as:

$$(24) Q - p_1^0 Q_1 + p_2^0 Q_2$$

Given that in calibrating the model, p_1 and p_2 will be the initial base-line prices, and given (5) and (6), then (24) can be re-written as:

$$(25) Q - p_1 A_1 + p_2 A_2 - (B_1 p_1^2 + B_2 p_2^2 - 2K p_1 p_2) P$$

The total market elasticity of demand for the product, ε , is then defined and evaluated at the base-line point where P equals 1. By differentiating (25) with respect to P, and multiplying by P/Q, the elasticity is given by:

(26)
$$\varepsilon - \frac{-(B_1p_1^2 + B_2p_2^2 - 2Kp_1p_2)}{O}$$

which is then set equal to the external estimate of ε .

The elasticity of substitution would normally be defined as:

(27)
$$\sigma - d\log(Q_1/Q_2)/d\log(p_1/p_2)$$

which gives a fourth expression when set equal to an external estimate of σ . However, (5) and (6) in general define the ratio Q_1/Q_2 as a function of the vector (p_1,p_2) and not in terms of p_1/p_2 . For Q_1/Q_2 to be a function of p_1/p_2 , at least locally, the parameters are assumed to satisfy the following fifth expression:

$$(28) p_1(A_1K + A_2B_1) - p_2(A_2K + A_1B_2)$$

which implies homotheticity of the utility function.

From (27), and using (5),(6) and (28), the final expression for σ is:

(29)
$$\sigma = \frac{\frac{p_1}{p_2}(B_1B_2 - K^2)}{(B_1\frac{p_1}{p_2} - K)(B_2 - K\frac{p_1}{p_2})}$$

Given base-line values of p_1 , p_2 , Q_1 and Q_2 , and external estimates of ϵ and σ , estimates of the direct demand parameters A₁, A₂, B₁, B₂ and K are obtained by solving the simultaneous equation system (5), (6), (26), (28) and (29). In turn (7) is used to obtain estimates of the inverse demand parameters a₁, a₂, b₁, b₂ and k. Finally, in order to run simulations and solve (16) and (17), estimates of the aggregate conjectural variations parameters V₁ and V₂ are required. As noted earlier, these are obtained by using base-line data on p_i, Q_i, s and t, and estimates of c_i and using expressions (12) and (13). Note that Dixit assumes that marginal costs can be approximated by average variable costs in his analysis.

It turns out that interpreting the V_i directly is not easy, as a result, Dixit has suggested the following procedure. Given the derived values of V_i, if these actually reflected Cournot behavior, then the Cournot-equivalent number of firms would be $n_i^c = b_i/V_i$, this can then be compared with the actual number of firms n_i, where n_i is based on the numbersequivalent of the Herfindahl index. Using the latter is necessary given the assumption of symmetric firms. Given n_i^c and n_i , the following applies:

 $n_i\!<\!n_i^{\;c}$ - the market is more competitive than Cournot $n_i\!=\!n_i^{\;c}$ - the market exhibits Cournot behavior $n_i\!>\!n_i^{\;c}$ - the market is less competitive than Cournot

As an example of this type of calculation, for 1980, Dixit derived a value of $V_{\rm 1}$ for US automobile firms of 4.66494⁻⁵, which implied a Cournot-equivalent number of firms of 19.116. This compared with the numbers-equivalent of the Herfindahl index of 2.077, i.e. the conduct of US firms was a lot more competitive than the Cournot outcome in that year.

This is clearly a very crude test of market competitiveness, and because the model is only calibrated to one base-period, no variances can be attached to the values of V_i . This problem is dealt with explicitly in the calibration method adopted by Thursby and Thursby. They assume that exporters in both countries ignore any effects on domestic commodity supply prices, so the focus is on estimating the conjectural variations parameters v_{12} , v_{j22} and v_{j21} . Explicit expressions for these can be obtained by re-arranging the first-order conditions. So, for the marketing board, re-arranging (21):

(30)
$$v_{12} = -Q_2^x (\mu_1 + p_1^x e_1^x) / e_{12}^x p_1^x Q_1^x$$

$$where \quad \mu_1 = (p_1^x - p_1^f - c_1^x + xs_1 + s_1)$$

In any given year, base-line data are available for p_1^x , Q_1^x , Q_2^x and μ_1 , but the inverse demand elasticities e_1^x and e_{12}^x are not observable. Rather than follow the Dixit approach, Thursby and Thursby choose to estimate the elasticities and then solve for the conjectural variations term.

For the g exporters in country 2, expression (23) indicates that an explicit expression for either of the conjectural variations terms would have to be conditioned on an assumed value for the other, i.e. in solving for v_{j21} , v_{j22} would be assigned a value, and vice-versa. So re-arranging (23) and summing over the g exporting firms:

(31)
$$v_{i21} = -Q_1^x [g \mu_2 + p_2^x e_2^x (1 + v_{i22})]/e_{21}^x p_2^x Q_2^x$$

(32)
$$v_{j22} = -[g \mu_2 + p_2^x (e_2^x + e_{21}^x v_{j21} Q_2^x / Q_1^x)] / p_2^x e_2^x$$

$$where \quad \mu_2 = (p_2^x - p_2^f - c_2^x + x s_2 + s_2)$$

Again in any given year, p_2^x , Q_1^x , Q_2^x and μ_2 are available, and as with Dixit's model, the numbers-equivalent of the Herfindahl index is used to derive g due to the assumed symmetry of firms. For example, in the years that Thursby and Thursby looked at US wheat exporting firms, there were 30 to 60 firms in the market, with Herfindahl indices ranging from 0.07 to 0.11, which in numbers-equivalent form implied symmetric firm numbers in the range 9 to 14. The remaining elasticities are then estimated econometrically. In order to obtain estimates of the inverse demand elasticities, Thursby and Thursby estimate linear inverse demand functions of a form similar to (3) and (4) using time-series data.

In contrast to Dixit's methodology, because Thursby and Thursby have estimated variances of the inverse demand elasticities, they are able to approximate variances for the estimated conjectural variations parameters, and so are able to conduct statistical tests as to whether conjectures are significantly different from zero, the Cournot case. These conjectures were estimated for the Canadian Wheat Board and private US exporting firms over the period 1976/77 to 1984/85. An example of their results for 1984/85 are:

| $v_{12} = -1.223$ (0.672) | | | | | | |
|---------------------------|-------------------|------------------------|-------------------|--|--|--|
| v _{j21} given | v _{j22} | v _{j22} given | v _{j21} | | | |
| -0.160 (0.067) | -0.900 (Bertrand) | -0.546 (0.188) | -0.810 (Bertrand) | | | |
| -0.895 (0.382) | -0.500 | -0.715 (0.116) | -0.500 | | | |
| -1.814 (0.777) | 0.000 (Cournot) | -0.987 (0.003) | 0.000 (Cournot) | | | |

Source: Thursby and Thursby (1991) (Standard errors in parentheses)

The conditional value of v_{j22} is set at 0 for the case of Cournot, and -0.9 for the case of Bertrand, just below the limiting case of perfect competition, and the value of -0.5 represents the case of competition somewhere between Cournot and Bertrand competition with homogeneous goods. The conditional value of v_{j21} is set at 0 for Cournot behavior and -0.5 for more competitive behavior while the case of Bertrand behavior is derived from the estimates of the own price and cross-price parameters k and b_1 . These results indicate that the estimated conjectures of both the Canadian Wheat Board and private US firms were significantly different from Cournot behavior, i.e. firms were behaving more competitively. Similar results were found for the other marketing years in the sample.

(iii) Models with Free Entry/Exit

The best-known examples of IPECACs with free entry/exit assumptions are those of Baldwin and Krugman and Venables and Smith. Compared to the fixed market structure models of the previous section, these models are quite different in structure, their main similarity is that they both incorporate economies of scale and draw on theoretical models from the intra-industry trade literature.

(a) The distinctive feature of Baldwin and Krugman's model, is the modelling of learning economies, which under certain circumstances are a form of increasing returns. Suppose at the start of a product cycle a firm j invests in capacity K_j which can be used to produce one "batch" per unit of time t. Over the cycle, because of learning, it is assumed that the yield of any batch increases according to:

(33)
$$y_i(t) - [K_i t]^{\theta}$$

Hence total output q_i in any time period will be:

$$q_j(t) - K_j y_j(t) - K_j^{1+\theta} t^{\theta}$$

and cumulative output to date is found by integrating (33):

(35)
$$\int_{0}^{t} (K_{j}^{1+\theta}t^{\theta})dt - \chi_{j}(t) - \frac{(K_{j}t)^{1+\theta}}{(1+\theta)}$$

Assuming the cost of a unit of capacity can be annualized, then current average costs $C_i(t)$ are:

(36)
$$C_{j}(t) - \frac{c_{j}K_{j}}{q_{j}(t)} - c_{j}(K_{j}t)^{-\theta}$$

where c_j is the annualized cost of a unit of capacity. Re-arranging (34) in terms of (K_jt) and substituting into (36), an expression for the behavior of costs over time is:

(37)
$$C_{i}(t) - c_{i}[\chi_{i}(t)(1+\theta)]^{-\theta/(1+\theta)}$$

where $\theta/(1+\theta)$ can be interpreted as the slope of the learning curve.

Given this technology, Baldwin and Krugman describe a market structure very similar to the "reciprocal" dumping models of intra-industry trade of Brander (1981) and Brander and Krugman (1983). There are two countries, 1 and 2, where the relevant demand functions are of constant elasticity form:

$$(38) p_1 - a_1 Q_1^{-\epsilon}$$

$$(39) p_2 - a_2 Q_2^{-\epsilon}$$

where the elasticity of demand 1/e is the same in both markets.

Firms are based in one market and can export to the other subject to "iceberg" transport costs. The decision problem of firms is to choose capacity at the start of the product cycle, and in each time period t, choose how much to sell in each country. So for a given level of capacity K_j , each firm will allocate output to the two markets such that

marginal revenue is the same for both. For a representative firm j in country 1, marginal revenues can be written as:

(40)
$$MR_{j1}^d - p_1(1 - \varepsilon \frac{q_{j1}^d}{Q_1} v_{j11})$$

(41)
$$MR_{j1}^{x} - p_{2}(1 - \varepsilon \frac{q_{j1}^{x}}{Q_{2}} v_{j12})/(1 + z)$$

where p_1 and p_2 are prices in markets 1 and 2, $q_{j1}^{\ d}$ and $q_{j1}^{\ x}$ are outputs of the representative firm from country 1 in both its domestic and export markets, z is a parameter reflecting transport costs and v_{j11} and v_{j12} are conjectural variations parameters with respect to home and foreign firms respectively. The conjectures measure the extent to which a firm expects a one unit increase in its own output to increase total deliveries to the market. Hence, for Cournot, the values of v_{j11} and v_{j12} would be equal to one, while for more collusive behavior, they would be greater than one. Similar expressions for a representative firm in country 2 can also be derived. This type of structure generates two-way trade in the product, and given expression (33), it can be shown that there will be balanced growth over the product cycle such that firms' market shares remain constant but output rises and prices fall.

In terms of the dynamic problem, the objective of a representative firm j in country 1 is to maximize the following:

(42)
$$\pi_{j1} - \int_{0}^{T} [p_{1}q_{j1}^{d}(t) + p_{2}q_{j1}^{x}(t)/(1+z)]dt - c_{j}K_{j}$$
subject to (34) for all t

T is the length of the product cycle, and following Spence (1981), it is assumed that this is sufficiently short for discounting to be ignored. Also, it is assumed that firms follow

'open-loop' strategies, i.e. they set their time-path of outputs taking other firms' output paths as given.

Given that firm j, in any period t, will equalize marginal revenues between markets 1 and 2, the marginal returns from increasing capacity K can be evaluated in terms of market 1 alone. The first-order condition is written as:

(43)
$$(1 + \theta) \int_{0}^{T} p_{1}(t) (1 - \varepsilon \frac{q_{j1}^{d}}{Q_{1}} v_{j11}) (K_{j}t)^{\theta} dt$$

which can be re-written as9:

(44)
$$[(1 + \theta)/\{(1 - \varepsilon)\theta + 1\}]p_1(T)(1 - \varepsilon \frac{q_{j1}^d}{Q_1}v_{j11}) - c_jK_j^{-\theta}$$

which in turn simplifies to:

(45)
$$P_1(1 - \varepsilon \frac{q_{j1}}{Q_1} v_{j11}) - c_j K_j^{-0}$$

where P_1 is the average price received over the cycle and $c_j K_j^{-\theta}$ is the marginal cost of producing one more unit of total cycle output. This result looks essentially like marginal revenue being equated with marginal cost.

In the light of expression (45), the dynamic problem for the firm can be collapsed into an equivalent static one where there are increasing returns. Essentially (45) can be interpreted in the following way; firms should act as if the true marginal cost at any point in the cycle is the direct marginal cost which is incurred at the end of the period. True marginal cost is defined as the sum of direct marginal costs plus the effects of higher production now on future production costs. Direct marginal costs fall over the cycle due to

⁹ The derivation is tedious, see Krishna's (1988) comment on Baldwin and Krugman for complete working.

learning, however the effects of learning diminish over the cycle, and, as Spence has shown, the two effects precisely offset each other. As a result, true marginal costs remain constant throughout the cycle and will be equal to direct marginal costs at the end of the cycle. Hence, the capacity choice will be optimal if the firm simply assumes that the learning economies have already occurred and sets output to maximize profits given direct marginal costs.

Therefore, an equlibrium can be defined for this simpler, static problem. As the model is characterized by balanced growth, then there will be a one-to-one relationship between total sales in each market and average price over the cycle, which will take a constant elasticity form in each market, as given by the inverse demand functions (38) and (39). Also average cost for cumulative output over the cycle can be written down for a representative firm j in country 1 as:

$$(46) C_{j1} - C_{j}\chi^{-\theta/(1+\theta)}$$

Expressions (45), (46) and the inverse demand functions define the equilibrium for the static problem. Similar expressions can be defined for a representative firm in country 2.

The preceding analysis also suggests a solution procedure for this model. For any given value of marginal costs, equilibrium market prices and the market share of a representative firm can be solved for. From these, total market sales can be derived by using the inverse demand function, and given market shares, output per firm can be derived. However, this output level implies a level of marginal cost, so in order that this level of marginal cost coincides with the assumed value, i.e. the equilibrium is a fixed point, an iterative procedure is used whereby marginal costs are chosen, output is solved for, marginal

costs are re-computed until convergence of the two values for marginal cost. Once the static problem for the firm has been solved, the implied capacity choice can be derived and hence the time-path of output and prices.

Finally, Baldwin and Krugman assume free entry and exit into the market. There are many potential entrants, with the same costs and perfect foresight about the post-entry equilibrium. Given an integer constraint, this implies non-negative profits for those that enter, any further entry generating losses.

Calibrating the model is relatively straightforward. First, estimates of the elasticity of demand ε , the slope of the learning curve $\theta/(1+\theta)$ and transport costs z are taken from external estimates. Second, given assumptions about the number of symmetric, equal-cost home and foreign firms, marginal costs can be inferred in the following way. Under free entry, and ignoring integer constraints, profits should be driven to zero, such that in equilibrium, average revenue is equal to average costs for any given firm. Average revenue over the product cycle for a representative firm in country 1 is defined as:

(47)
$$AR_{j1} = \int_{0}^{T} \left[P_{1}(t) q_{j1}^{d}(t) + P_{2}(t) q_{j1}^{x}(t) / (1+z) \right] dt / \int_{0}^{T} \left[q_{j1}^{d}(t) + q_{j1}(t) \right]$$

So given average revenue, average costs can be inferred and from this marginal cost can be computed. This is done using the expression for the elasticity of costs v, which is the ratio of marginal to average costs. In the case of learning, v is defined as $1+\theta$, so given θ and the inferred value of average cost in equilibrium, marginal cost can be derived. Given the estimate of average cost, the constant term C_j in the average cost function (46) can also be solved for. Third, the conjectural variations parameters can be calculated for the home and

foreign firms by solving out from the first-order conditions, given data on the elasticity of demand, marginal costs and market shares.

Given this calibration, the model can then be used for simulation. In order to calculate policy effects, the simulation is conducted in two stages. First, the initial number of firms in the market is taken and the equilibrium prices and outputs implied by the policy change are computed by the iterative procedure on marginal cost just described. Second, given these prices and outputs, the entry equilibrium is derived. Importantly, the interest is in determining the effects of protection on the international competitiveness of firms where there are learning economies (see Krugman, 1984).

(b) Finally, the calibration model of Venables and Smith is considered. In some ways this is the most general IPECAC in that it deals with imperfectly competitive market structures, economies of scale and product differentiation, however, it is also the least transparent of the models. In its most developed form, the model has been applied to simulating the completion of the European Communities' (EC's) internal market, however, for simplicity, the presentation here refers to a domestic market (subscript 1) and the world market (subscript 2).

The focus is specifically on the domestic market, where it is assumed that the number of firms is small relative to the number in the world market, i.e. a small country assumption. As a result, the number of firms in the world market can be treated as a constant. On the demand side, in order to allow for product differentiation in the relevant industry, functions

are specified for both aggregate industry output and also individual product types. So for market i, the welfare function is written as:

(48)
$$S_i - [\eta/(\eta - 1)]B_i^{1/\eta}Q_i^{(\eta - 1)/\eta} - P_iQ_i$$

where Q_i is a quantity index, P_i is a price index, and B_i is a parameter measuring the size of market i. The relevant aggregate demand function can be written as:

$$Q_i - B_i P_i^{-\eta}$$

where η is the elasticity of demand, which is assumed constant and the same across the two markets.

Each market is supplied by firms in both the domestic and world markets. In the domestic market there are n symmetric¹⁰ firms each producing m brands, selling q_{1i} of each brand to market i. The world market has an exogenously determined number of firms and brands normalized to one. The sales of a brand from the world market to market i are denoted as q_{2i} . So re-defining the quantity index (47):

(50)
$$Q_{i} - [b_{1i} n m q_{1i}^{(\epsilon-1)/\epsilon} + b_{2i} q_{2i}^{(\epsilon-1)/\epsilon}]^{\epsilon/(\epsilon-1)}$$

where b_{1i} and b_{2i} are parameters reflecting the shares of products from the domestic and world markets in market i. Q_i can be thought of as a sub-utility function of the form suggested by Dixit and Stiglitz (1977).

Dual to this quantity index is a price index, where the world price is normalized at unity. So the price in the domestic market is defined as:

(51)
$$P_{1} - [b_{11}^{\varepsilon} nmp_{11}^{1-\varepsilon} + b_{21}^{\varepsilon} p_{21}^{1-\varepsilon}]^{1/(1-\varepsilon)}$$

where p_{11} and p_{21} are the prices of a brand sold in market 1 by firms from the domestic and world markets respectively, and b_{11} and b_{21} are scaling parameters determining market

¹⁰ The full version of the model does allow firms to be sub-divided into different size classes, however, this has been dropped here for simplicity.

shares of a brand in the domestic market. The demand functions for a single brand sold in market i are:

$$q_{1i} - p_{1i}^{-t} b_{1i}^{t} P_{i}^{t} Q_{i}$$

$$q_{2i} - p_{2i}^{-\epsilon} b_{2i}^{\epsilon} P_i^{\epsilon} Q_i$$

where ε is the elasticity of demand for a single brand, which is assumed constant and the same for both markets. Demand for each brand depends, therefore, on both its own price and the industry price index.

On the supply side, each firm in the domestic market has two types of output choice, the number of brands m to produce and the quantity of each brand to be sold. The profits of a representative domestic firm are:

(54)
$$\pi_1 - m \sum_{i=1}^2 q_{1i} [p_{1i} - c_1(q_{1i}, m)]$$

where $c_1(q_{1i},m)$ is the firm's cost function, which is assumed to take the following form:

(55)
$$c_1(q_{1i},m) - mc_1(q_{11} + q_{12}) + f(m)$$

such that if the number of brands m is held constant, production incurs a fixed cost f(m) and the marginal costs of increasing output of one brand are c_1 , i.e. there are increasing returns to scale. Adding an additional brand raises operating costs by $c_1(q_{11}+q_{12})$ and fixed costs by f'(m). Hence the shape of f(m) may capture economies of scope.

Therefore, if the domestic firm sets the price of each brand to maximize profits in both the domestic and world markets, the first-order condition can be written as:

$$p_{1i}(1-\frac{1}{e_{1i}})-c_1$$

where e_{1i} is the perceived elasticity of demand, which depends on both the elasticity of

demand for a single brand and also the perceived effect of the firm's action on industry supply:

(57)
$$e_{1i} = \frac{\delta q_{1i}}{\delta p_{1i}} \frac{p_{1i}}{q_{1i}} - \left[-\varepsilon + (\varepsilon - \eta) \frac{p_{1i}}{P_i} \frac{\delta P_i}{\delta p_{1i}} \right]$$

If firms believe that their actions have no effect on market price, the latter term on the right hand side of (57) would be zero, thus the perceived elasticity of demand coincides with the actual elasticity of demand ε . This would be the Chamberlinian large numbers case, firm's market power deriving from the extent of product differentiation alone as reflected in ε .

Firms also choose the number of brands in order to maximize profits, where the firstorder condition for a representative domestic firm can be written as:

(58)
$$\sum_{i=1}^{2} q_{1i}(p_{1i} - c_1)(1 + \Theta_{1i}) - f'(m)$$

where:

(59)
$$\Theta_{1i} - \frac{m}{q_{1i}} \frac{\delta q_{1i}}{\delta m} - \frac{(\varepsilon - \eta)}{(1 - \varepsilon)} \left[mn \frac{p_{1i}q_{1i}}{P_iQ_i} w_{1i} \right]$$

This is the perceived elasticity of sales per brand with respect to the number of brands offered, where w_{1i} is the conjectured increase in other firms' brands.

(58) indicates that the increment to revenue of adding a brand, net of marginal operating costs c_1 , weighted by the change in sales of existing brands m, is set equal to the marginal cost of adding a new brand. The term Θ_{1i} is the conjecture that the firm makes about the effect of adding a brand on the industry aggregate sales and price indices and hence on the sales per brand in the domestic and world markets. Essentially, the conjecture

about brands is based on beliefs about industry aggregates, so the model is analogous to a homogeneous product oligopoly.

For the foreign firms, it is assumed that the number of firms and brands is fixed.

Consequently, the relevant first-order condition will be:

$$(60) p_{2i}(1-\frac{1}{e_{2i}}) - c_2$$

where e_{2i} collapses to ϵ under the Chamberlinian assumption. Equations (48) to (60) characterize the equilibrium of this model, and, in addition, if free entry and exit are allowed for in the domestic market in response to policy changes, then expression (54) is set equal to zero.

In running a simulation through the model, it is assumed that at the base-line, free entry has driven profits to zero, however, in evaluating policy changes, three stages can be followed. First, output per brand adjusts to a policy change, given fixed numbers of brands and firms. The focus here is on an industry with a fixed market structure and differentiated products. Second, the number of brands is allowed to adjust, consequently, given the structure of conjectures in (59), oligopolistic interaction is allowed for. Third, free entry is allowed, so that the model is characterized by a structure of monopolistic competition with intra-industry trade. Consequently, the model captures two levels of competition; firms interact oligopolistically in terms of brands but play out a monopolistically competitive outcome in terms of pricing. Also, two types of welfare effect due to government intervention can be measured. First, if output per brand of domestic firms increases, there is fuller realization of economies of scale; second, if existing firms and entrants increase the number brands, consumers benefit from greater variety.

The model is calibrated in the following manner. First, base-line data are required on prices quantities and trade for the domestic market. Second, data are required on the cost functions of firms in a chosen industry. Venables and Smith use engineering estimates of both economies of scale and scope, and then choose parameters of the cost function to satisfy these reported properties. Third, data are required on the elasticities of demand η and ϵ , and the perceived elasticity θ_{1i} . The aggregate industry elasticity η is obtained from external econometric estimates, while ϵ and θ_{1i} are derived by solving out from expressions (54) and (56) and the zero profit condition under free entry. So given data on sales and costs, the mark-up of price over marginal cost consistent with zero profits, generates an estimate of ϵ , and similarly θ_{1i} can be solved for from (56).

(iv) Summary of Calibration/Simulation Models

The development and use of IPECACs is a very recent phenomenon, the previous sections representing a fairly detailed coverage of most of this literature. The fixed numbers models of Dixit and Thursby and Thursby are both based on similar, linear demand structures and model oligopolistic interdependence through the use of conjectural variations, where the latter are derived through manipulation of firms' first-order conditions. Apart from the context in which the models are set, the critical difference between them is the method of calibration. Dixit calibrates all the demand system parameters by solving a system of simultaneous equations, while Thursby and Thursby estimate the demand parameters econometrically. Also, Dixit derives aggregate conjectural variations parameters, while Thursby and Thursby separate conjectures for home and foreign reactions and are able to

approximate their variances. Note, however, that Thursby and Thursby aggregate the conjectures in their policy simulations.

The free entry models of Baldwin and Krugman and Venables and Smith are based on very different market structures, although both generate intra-industry trade, allow for increasing returns and compute conjectural variations from firms' first-order conditions. Baldwin and Krugman's model, based on the "reciprocal" dumping models of Brander and Brander and Krugman, is notable for its characterization of dynamic learning economies in a one-shot static game and the use of the free entry condition to infer marginal cost. Venables and Smith's model, which is largely in the tradition of Krugman's (1979) earlier work on intra-industry trade, is characterized by both the two stages of competition in terms of numbers of brands and output per brand and also the characterization of economies of scale and scope. In terms of calibration, both adopt very similar techniques, based on external estimates of parameters and inference.

The analysis indicates several points that need to be taken into account when adopting this type of methodology. First, the type of model used to capture imperfect competition and trade has to be chosen. All those presented in the previous sections are based on variations of models developed in the recent theoretical literature on imperfect competition and international trade, although the model choice has partly been dictated by the specific industry(ies) under study. Second, the method of model solution and calibration are important factors to be decided. Third, the nature of the data required for calibration and simulation is critical. Table 1 presents a summary of the main features of these models which might be thought of as a check-list of factors that would be relevant in the development of other models.

| Table 1 Summary of Main Features of Calibration/Simulation Models | | | | | | |
|---|---|---|---|---|--|--|
| | Dixit | Thursby and Thursby | Baldwin and Krugman | Venables and Smith | | |
| Market Structure | Domestic firms competing with importers | Marketing board competing with private exporters in world market | 'Reciprocal' dumping model of oligopoly | Domestic firms competing in domestic and world markets | | |
| Size Distribution of Firms | Symmetric | Symmetric | Symmetric | Symmetric-sized firms within size-classes | | |
| Entry Assumption | Fixed number of firms | Fixed number of firms | Free entry/exit | Free entry/exit | | |
| Product Differentiation | Domestic products not necessarily substitutable with imports | Goods not perfectly substitutable | None | Firms produce range of brands | | |
| Costs - | Constant average and marginal costs | Constant costs | Learning economies | Economies of scale and scope, fixed costs plus constant marginal costs | | |
| Strategic Interaction | Conjectural variations | Conjectural variations | Conjectural Variations | Conjectural variations in terms of brand price and brand numbers | | |
| Structure of Trade | Imports only | Exports only | Intra-industry trade | Intra-industry trade | | |
| External Parameters and Data | Prices and quantities, elasticities of demand and substitution, marginal costs | Prices, quantities and numbers of firms | Prices and quantities, elasticities of demand and learning, transport costs | Prices and quantities, aggregate elasticity of demand, engineering estimates of scale economies | | |
| Calibrated Parameters | Solve out simultaneous equation system for demand parameters. Conjectural variations derived from first-order conditions. Cournot- equivalent number of firms compared to actual number | Conjectural variations derived from estimates of inverse elasticities of demand. Can be compared to Cournot and Bertrand behavior | Marginal costs inferred from elasticity of costs given free entry. Conjectural variations estimated from first-order conditions. Time-path of outputs and prices. | Parameters of cost function. Elasticity of demand for single brand, and conjectures about effect of changes in brand numbers estimated from first-order conditions. | | |

2. Uses of Calibration/Simulation Models

Once the above models are calibrated they can be used for simulation, what Richardson (1990) has called "counterfactual" exercises. Essentially, the models described are maintained as true, and generate the observed data for the base-line period. The counterfactual step is to arbitrarily alter one of the variables in the model, assuming the other parameters remain constant. The new equilibrium is then calculated and compared with the base-line equilibrium. Hence, the aim is not to test the validity of the underlying model, but to gain an idea of the broad effects of trade policy, assuming such market structures exist.

In all studies, it has been normal to adjust policy variables, e.g. tariffs and subsidies are implemented, and then to calculate the net welfare effects in terms of consumer and producer surplus and net government revenue. Different methods have been adopted in these studies for handling the policy variables. Dixit uses expressions for optimal tariffs and production subsidies which have been derived by assuming the domestic government maximizes economic welfare. So in the case where government uses both a tariff and a production subsidy¹¹, the explicit solutions for the tariff and production subsidy can be written as:

(61)
$$t = \frac{-(a_1 - c_1)kV_2 + (a_2 - c_2)b_1V_2}{(b_2 + 2V_2)b_1 - k^2}$$

(62)
$$s = \frac{(a_1 - c_1)V_1(b_2 + 2V_2) - (a_2 - c_2)kV_1}{(b_2 + 2V_2)b_1 - k^2}$$

¹¹ The full optimum is where both a tariff and a subsidy are implemented. Constrained optima can also be derived where either the tariff or the subsidy are implemented. In this case, different expressions for the policies are derived.

Expressions (61) and (62) show that the optimal tariff and subsidy are affected by the relative cost levels of the domestic and foreign firms, firms' conjectural variations and also the parameters of the demand system. Consequently, after calibration of the model, values for these policies can be derived and their welfare effects calculated. Alternatively, it is possible to compare optimal policies with those actually implemented in a given market. In addition, McCorriston and Sheldon have shown that Dixit's optimal tariff and subsidy should be adjusted in response to changes in market structure and they have simulated the resultant welfare effects.

Venables and Smith also simulate the effects of tariffs and export subsidies through their model, although these are not based on any optimization problem for the domestic government. In contrast, Thursby and Thursby and Baldwin and Krugman have simulated the removal of implicit import tariffs through their models. In the case of Thursby and Thursby, because Japan limits wheat imports through a combination of import licenses and high resale prices, they proxy this type of protection via an implicit tariff which is calculated as the difference between the c.i.f import price and the resale price. Baldwin and Krugman use an implicit import tariff for the Japanese superconductor sector because, although no formal tariffs and quotas have been in place, there is circumstantial evidence for a closed Japanese market. Specifically, it has been claimed that the Japanese government has encouraged Japanese users of superconductors to buy from Japanese firms such there has been an implicit form of protection in place.

Table 2 summarizes the applications made to date of the models described in Section 1, focussing on the markets to which they have been applied and the policy experiments

| Table 2 Uses of Simulation Models | | | | | | | |
|---|--|---|---|--|--|--|--|
| | Market | Policy Experiment | Welfare Effects | | | | |
| Dixit (1988b) | US-Japanese competition in US automobile market | Implementation of optimal tariffs and subsidies | Small | | | | |
| Laussel <i>et al</i> (1988) ¹ | European-Japanese competition in European automobile market | Elimination of voluntary export restraints and implementation of optimal tariffs and subsidies | Small | | | | |
| Thursby and Thursby (1991) | US-Canadian competition in wheat exports to Japan | Removal of Japanese import restrictions, US and Canadian producer subsidy equivalents | None calculated | | | | |
| McCorriston and Sheldon (1991) ¹ | UK fertilizer industry competition with Eastern bloc imports | Implementation of optimal tariffs and subsidies and adjustments with respect to changes in market structure | Small | | | | |
| Baldwin and Krugman (1988) | US-Japanese competition in superconductors | Removal of Japanese trade barriers and simulation of trade war | Japanese firms exit, increase in consumer surplus and US firms' profits after removal of Japanese barriers. Trade war reduces US and Japanese welfare | | | | |
| Venables and Smith (1986) | UK-world competition in refrigerators and footwear | Implementation of import tariffs, export and production subsidies and simulation of trade war | Moderate | | | | |
| Digby, Smith and Venables (1988) | European-Japanese competition in European automobile market | Removal of voluntary export restraints | Moderate | | | | |
| Smith and Venables (1988) | Sample of industries in the European Community | Removal of non-tariff barriers through EC 1992 process | Moderate | | | | |

^{1.} Use Dixit's model

conducted. Although the purpose of this paper has been to focus on the mechanics of using IPECACs rather than the evaluation of simulation results, a broad indication of the simulated welfare gains is also included in the table 12.

3. Limitations of the Technique

In evaluating the use of IPECACs, it is useful to distinguish between the underlying theoretical models and the technique itself. As far as the models are concerned, they are essentially extensions of theoretical work already developed in the international economics literature. In that respect, IPECACs are important and innovative extensions to this literature, however, they are also subject to the same kind of problems, in particular, the predictions of the models are fairly sensitive to the underlying assumptions. However, in defense of the models, they are designed, in many respects, to characterize specific industries - Baldwin and Krugman's model being a particularly good example. Therefore IPECACs are partly following in the tradition of the recent work in industrial organization where individual industries are taken to have important idiosyncracies¹³.

The theoretical analysis underlying IPECACs can be criticized for two important technical reasons, which have been acknowledged by all those working in this area. The first is the use of conjectural variations to characterize oligopolistic behavior. Conjectural variations have long been regarded as an unsatisfactory way of modelling oligopoly. The standard objection being that they represent an attempt to impose dynamic interaction of

¹² See Richardson for a more complete survey of the results of calibration models.

¹³ See Bresnahan (1989) for a survey.

firms on a single-period game (see Tirole, 1989, and Helpman and Krugman). If firms are playing a one-period non-cooperative game, where they choose either output or price simultaneously and independently, then the Nash equilibrium (Cournot or Bertrand) is the standard maximizing outcome. However, a static game, by definition, cannot allow firms to react one another, and so the notion of firms having beliefs about their rivals' reactions is unsatisfactory.

In addition, as Helpman and Krugman and Dixit point out, when conducting comparative statics exercises with calibration models, the conjectural variations parameters are treated as fixed. However, there is no reason why this should be so, particularly in light of the results of Harris (1985) and Krishna (1989) who have shown that firms will act more collusively than Bertrand when voluntary export restraints are imposed in a specific market. Unfortunately, if conjectures are varied arbitrarily in simulation analysis, then virtually any equilibrium can be sustained following a policy change.

Notwithstanding these criticisms, conjectural variations are usually adopted in empirical work on imperfect competition. The standard defense is twofold; first, conjectural variations, if treated as parameters, can capture a range of oligopolistic behavior. This is important in light of Eaton and Grossman's (1985) result that the choice of optimal trade policy can be highly sensitive to the underlying game being played by firms. Hence, the empirical work is able to avoid some of the ambiguities of the theoretical analysis by allowing the data to determine the nature of competition in a specific market rather than impose a specific form on the model. Second, their use is often defended on the grounds

of tractability and the lack of a suitable alternative (see Dixit, 1986). Krugman (1986) has neatly summarized the justification for using conjectural variations,

"The only justification for committing conjectural variations is that nothing else is available. In the meantime, while we wait for tungsten steel to be invented, we will chip away at the problem with our blunt stone axes." (p.662).

The second technical criticism is that the models generally assume an industry is made up of a number of symmetric-sized firms, which is empirically unreasonable. Researchers get around the problem by using the numbers-equivalent of the Herfindahl index such that, a number of actual, non-symmetric firms are treated as if they are a smaller number of symmetric firms. The defense of this is again one of tractability and the lack of any suitable models within which to allow for a non-uniform size distribution of firms.

Turning to the technique itself, two potential limitations can be pointed out which have already been noted elsewhere in the literature (see Richardson). First, calibration exercises do not allow the data used to reject the underlying theoretical model, which is maintained throughout the simulation process¹⁴. Consequently, the research conducted has simply been an empirical exercise in comparative statics to which no statistical robustness can be attached. However, IPECACs are probably no worse than other kinds of simulation methods used by economists. Also, the work of Thursby and Thursby is an indication that greater efforts can be made to test parts of the underlying models.

Second, the technique has been criticized for its "selective and judgmental use of data" (Richardson, p.53). For example, McCorriston and Sheldon, in their analysis of the

¹⁴ Krugman (1986) reports Whalley as describing calibration techniques as "non-stochastic estimation"!

UK fertilizer industry, were forced, through lack of precise data, to use an external estimate of the elasticity of demand based on empirical work conducted in the 1960s and an estimate of the elasticity of substitution between domestically produced fertilizers and imports based on an Australian estimate. Also, Venables and Smith, in calibrating their cost function for the UK refrigerator and footwear industries, use estimates derived in the 1960s.

The use of data on elasticities from earlier econometric studies has been specifically commented on by Love and Murniningtyas (1990). They suggest that many of the estimates used in simulation studies are based on market structures of perfect competition. Therefore, they argue that there is a discrepancy between the maintained hypothesis of the simulation and that of the models used to estimate the elasticities, and the simulations, therefore, could lead to misleading conclusions.

However, in partial defense of the method, most analyses make some effort to conduct sensitivity analysis on the chosen external parameter estimates. For example, Dixit varies the values of costs and elasticities, while Baldwin and Krugman vary the values of transport costs, the elasticity of demand and learning economies. In changing these external parameters, the models have to be re-calibrated, consequently other model parameters change. Baldwin and Krugman, in using quite wide ranges for their parameters, conclude that, "we need not worry too much about the accuracy of 'outside' parameters" (p.194), while Dixit indicates that his results are not particularly sensitive to changes in the elasticities but are sensitive to changes in the values of costs. Clearly these are not sophisticated tests, but they are a useful way of checking the direction and magnitude of the welfare changes.

4. Summary and Conclusion

In this paper, the use of industry-level calibration/simulation models has been outlined and reviewed. These models have been developed to assess the welfare implications of the use of trade policies where international markets are imperfectly competitive. In order to get a feel for this methodology, the four best-known simulation/calibration models have been outlined in some detail, focusing on the underlying theoretical structure, the solution and calibration procedures, the type of external data required and the policy simulations run.

In conclusion, IPECACs need to be used with a certain amount of caution and a recognition that they are not a particularly sophisticated form of analysis, both theoretically and empirically. Also, it is important to understand that because the technique maintains the underlying theoretical model as true, their use is limited to "counterfactual" exercises of the type discussed, so the models give us only a "snap-shot" of the actual nature of competition in international markets. Nonetheless they do represent an interesting contribution to the analysis of trade policy where markets are imperfectly competitive. Baldwin (1989), in describing his own simulation work, best sums up the calibration/simulation methodology,

"The results should be thought of as rough, back-of-the-envelope calculations. Samuel Johnson's quip about a dog walking on its hind legs applies to my empirical work: the interest lies not in that it is done well, but rather that it is done at all." (p.249)

References

- Baldwin, R. (1989) "The Growth Effects of 1992", Economic Policy, 9, 247-281.
- Baldwin, R. and Krugman, P.R. (1988) "Market Access and International Competition: A Simulation Study of 16K Random Access Memories", in R. Feenstra (ed.), <u>Empirical Methods for International Trade</u>, Cambridge MA: MIT Press.
- Brander, J.A. (1981) "Intra-Industry Trade in Identical Commodities", <u>Journal of</u>
 <u>International Economics</u>, <u>11</u>, 227-242.
- Brander, J.A. and Krugman, P.R. (1983) "A Reciprocal Dumping Model of Intra-Industry International Trade", <u>Journal of International Economics</u>, 13, 313-321.
- Brander, J.A. Spencer, B.J. (1985) "Export Subsidies and International Market Share Rivalry", <u>Journal of International Economics</u>, <u>18</u>, 83-100.
- Bresnahan, T.F. (1989) "Empirical Studies of Industries with Market Power", in R.Schmalensee and R.Willig (eds.), <u>Handbook of Industrial of Industrial Organization</u>, Vol.2, Amsterdam: North Holland.
- Cox, D. and Harris, R. (1985) "Trade Liberalization and Industrial Organization: Some Estimates for Canada", <u>Journal of Political Economy</u>, <u>93</u>, 115-145.
- Digby, C., Smith, A. and Venables, A. (1988) "Counting the Cost of Voluntary Export Restrictions in the European Car Market", Centre for Economic Policy Research Discussion Paper, No. 249.
- Dixit, A. (1986) "Comparative Statics for Oligopoly", <u>International Economic Review</u>, <u>27</u>, 107-122.
- Dixit, A. (1988a) "Anti-Dumping and Countervailing Duties under Oligopoly", <u>European Economic Review</u>, 32, 55-68.
- Dixit, A. (1988b) "Optimal Trade and Industrial Policies for the US Automobile Industry", in R.Feenstra (ed.), Empirical Methods for International Trade, Cambridge MA: MIT Press.
- Dixit, A. and Stiglitz, J.E. (1977) "Monopolistic Competition and Optimum Product Diversity", American Economic Review, 67, 297-322.

- Eaton, J. and Grossman, G.M. (1985) "Optimal Trade Policy under Oligopoly", <u>Quarterly</u> <u>Journal of Economics</u>, <u>101</u>, 383-406.
- Helpman, E. and Krugman, P.R. (1989) <u>Trade Policy and Market Structure</u>, Cambridge MA: MIT Press.
- Harris, R. (1985) "Why Voluntary Export Restraints are 'Voluntary'", <u>Canadian Journal</u> of Economics, 18, 799-801.
- Krishna, K. (1988) "Comment on 'Market Access and International Competition'", in R.Feenstra (ed.), Empirical Methods for International Trade, Cambridge MA: MIT Press.
- Krishna, K. (1989) "Trade Restrictions as Facilitating Practices", <u>Journal of International</u> <u>Economics</u>, 26,251-270.
- Krugman, P.R. (1979) "Increasing Returns, Monopolistic Competition and International Trade", <u>Journal of International Economics</u>, 9, 469-479.
- Krugman, P.R. (1984) "Import Protection as Export Promotion: International Competition in the Presence of Oligopoly and Economies of Scale", in H.Kierzkowski (ed.), <u>Monopolistic Competition in International Trade</u>, Oxford: Oxford University Press.
- Krugman, P.R. (1986) "Comment on 'Trade and Industrial Policy under Imperfect Competition", <u>Economic Policy</u>, <u>3</u>, 660-663,
- Laussel, D., Montet, C. and Peguin-Feisolle, A. (1988) "Optimal Trade Policy under Oligopoly-A Calibrated Model of the Europe-Japan Rivalry in the EEC Car Market", <u>European Economic Review</u>, 32, 1547-1565.
- Love, H.A. and Murniningtyas, E. (1990) "Measuring the Degree of Market Power Exerted By Government Trade Agencies", <u>Organization and Performance of World Food</u> Systems: NC-194, Occasional Paper, <u>OP-16</u>.
- McCorriston S. and Sheldon I.M. (1991) "Government Intervention in Imperfectly Competitive Agricultural Input Markets", <u>American Journal of Agricultural Economics</u>, forthcoming, August issue.
- Norman, V. (1989) "Trade Policy under Imperfect Competition-Theoretical Ambiguities-Empirical Regularities", <u>European Economic Review</u>, <u>33</u>, 473-479.

- Richardson J.D. (1990) "International Trade, National Welfare, and the Workability of Competition: A Survey of Empirical Estimates", in C.A.Carter, A.F.McCalla and J.A. Sharples (eds.), <u>Imperfect Competition and Political Economy-The New Trade Theory in Agricultural Trade Research</u>, Boulder CO: Westview Press.
- Smith, A. and Venables, A. (1988) "Completing the Internal Market in the European Community-Some Industry Simulations", <u>European Economic Review</u>, 32, 1501-1525.
- Spence, A.M. (1981) "The Learning Curve and Competition", <u>The Bell Journal of Economics</u>, 12, 49-70.
- Thursby, M.C. (1988) "Strategic Models, Market Structure and State Trading: An Application to Agriculture", in R.E. Baldwin (ed.), <u>Trade Policy and Empirical Analysis</u>, Chicago: University of Chicago Press.
- Thursby, M.C. and Thursby, J.G. (1990) "Strategic Trade Theory and Agricultural Markets: An Application to Canadian and US Wheat Exports to Japan", in C.A.Carter, A.F.McCalla and J.A. Sharples (eds.), <u>Imperfect Competition and Political Economy-The New Trade Theory in Agricultural Trade Research</u>, Boulder CO: Westview Press.
- Thursby, M.C. and Thursby, J.G. (1991) "Strategic Trade Theory and Agricultural Markets: An Application to Canadian and US Wheat Exports to Japan", Organization and Performance of World Food Systems: NC-194, Occasional Paper, OP-21.
- Tirole, J. (1989) The Theory of Industrial Organization, Cambridge MA: MIT Press.
- Venables, A. and Smith A. (1986) "Trade and Industrial Policy under Imperfect Competition", Economic Policy, 3, 622-672.

