



The World's Largest Open Access Agricultural & Applied Economics Digital Library

This document is discoverable and free to researchers across the globe due to the work of AgEcon Search.

Help ensure our sustainability.

Give to AgEcon Search

AgEcon Search

<http://ageconsearch.umn.edu>

aesearch@umn.edu

*Papers downloaded from **AgEcon Search** may be used for non-commercial purposes and personal study only. No other use, including posting to another Internet site, is permitted without permission from the copyright owner (not AgEcon Search), or as allowed under the provisions of Fair Use, U.S. Copyright Act, Title 17 U.S.C.*

No endorsement of AgEcon Search or its fundraising activities by the author(s) of the following work or their employer(s) is intended or implied.

Impact of Climate Policy on the Basque Economy

Mikel González and Rob Dellink

NOTA DI LAVORO 113.2005

SEPTEMBER 2005

CCMP – Climate Change Modelling and Policy
--

Mikel González , *Fundamentos del Análisis Económico I, Universidad del País Vasco, Bilbao*
Rob Dellink, *Environmental Economics and Natural Resources group, Wageningen University*

This paper can be downloaded without charge at:

The Fondazione Eni Enrico Mattei Note di Lavoro Series Index:
<http://www.feem.it/Feem/Pub/Publications/WPapers/default.htm>

Social Science Research Network Electronic Paper Collection:
<http://ssrn.com/abstract=825584>

The opinions expressed in this paper do not necessarily reflect the position of
Fondazione Eni Enrico Mattei
Corso Magenta, 63, 20123 Milano (I), web site: www.feem.it, e-mail: working.papers@feem.it

Impact of Climate Policy on the Basque Economy

Summary

In this paper we analyze the economic effects of CO₂ emission reductions in the Basque Country (Spain) using an applied general equilibrium (AGE) model with specific attention to environment-energy-economy interactions. Environmental policy is implemented through a system of tradable pollution permits that the government auctions. The costs of different levels of CO₂ abatement are discussed, focusing on the variations of macroeconomic, sectoral and environment-energy variables. Results show that the costs for achieving the Kyoto targets can remain limited if the appropriate combination of changes in fuel-mix and restructuring of the economy is induced.

Keywords: Applied general equilibrium, Climate change, Tradable pollution permits, Basque country

JEL Classification: D58, H21, Q20, Q48

Mikel González is grateful to the Environmental Economics and Natural Resources Group of Wageningen University for their hospitality in the period spent in Wageningen University and to Spanish Ministry of Education for financial support (FPU-ref.-2002-1001). We thank Andrea Bigano for his valuable comments on an earlier version of this paper.

Address for correspondence:

Mikel González
Fundamentos del Análisis Económico I
University of Basque Country
Avda. Lehendakari Aguirre, 83 4º planta
Bilbao
48015 Bizkaia
Spain
Phone: +34 94 6017049
Fax: +34 94 4475154
E-mail: mgonzalez070@ikasle.ehu.es

1. INTRODUCTION

Scientists have extensively studied the facts and relations between human actions, accumulation of greenhouse gases (GHGs) and climate change. One of the hottest topics on the international environmental agenda is to what extent regional emission levels should be reduced to reach global concentration targets and how local climate policy can be formulated. Projecting the local cost of GHG reduction is crucial in taking rational decisions and, hence, an extensive literature has flourished around this matter (Nordhaus, 1991; Springer, 2003; Weyant, 2004).

According to the Kyoto Protocol, Spain was allowed to increase their GHG emissions by 15% from 1990 levels by 2008-2012. In 2004, Spanish emissions had increased to 40% above 1990 levels, implying that a substantial emission reduction is required to achieve the Kyoto target. Though emission reductions do not necessarily cost money (for example, savings on energy use through ‘good housekeeping’), such win-win situations are rare. Consequently, it is of increasing importance to focus on how to achieve the policy targets in a least-cost manner.

Different types of models study this subject but, so far, there are very few studies concerning empirical estimation of these effects for Spain and none for the Basque region. Labandeira et al. (2004 a,b) used an applied general equilibrium (AGE) model to study the impact of climate policy on Spain, and Manresa et al.(2004) studied the Catalonia region in an input-output framework. A few other studies investigate this issue for Spain (André et al., 2003; Gomez et al., 2004; Manresa and Sancho, 2005), but these focus primarily on the double dividend hypothesis. These studies show that the costs of immediate and medium-size reductions are not very significant in the short run and they are optimistic about the cost of attaining Kyoto objectives. All these studies agree that a double dividend is possible to achieve in Spain as the economy is highly distorted and the unemployment rate is high.

Although greenhouse gas abatement objectives are normally decided by national governments, it is important to know how these policies can affect different areas in order to develop the best adaptative actions. Moreover, the important differences in economic structure limit the extrapolation from the national to the regional level and complicate decisions about regional energy and climate policy strategies.

The Basque country is a region in Spain with a considerable level of autonomy to develop its own fiscal and energy policy. As far as climate change is concerned, the Basque country assumes national objectives but has the possibility to develop its own policy to meet targets with taxes, regulations or industrial organization plans. Energy demand in Basque region is around 7.5 Mtep and represents a cost for final consumers of 3.5 million Euro of which 40% corresponds to transport costs. Around 50% of total energy demand is constituted by oil, 23% by gas and 6% by coal. Electricity represents a 14% of the total and renewable energies are still below 7%. Most fossil fuels are imported from Spain and the Rest of the world as there is an insignificant extraction of fossil fuels in the region.

In this paper we aim to evaluate the regional impacts of Spanish climate policy by analyzing the economics effects of CO₂ emissions reduction in the Basque Country in an AGE framework with specific attention to environment-energy-economy interactions.

The article is organized as follows. In Section 2 we present the characteristics of the AGE model used in the analysis. Section 3 discusses the main results for the macro economy, sectoral composition, energy use and marginal abatement costs. In Section 4 we conduct a sensitivity analysis to assess the robustness of the model with respect to the main model parameters; and, finally, Section 5 contains some final remarks.

2. CHARACTERISTICS OF THE MODEL

2.1. General description of AGE models

The framework we use for our model is multi-sectoral, static, applied general equilibrium (AGE) modeling for a small open economy. AGEs are essentially empirical versions of the Arrow-Debreu general equilibrium structure. These models consider the fully closed economic cycle and are suitable when indirect effects for the policy to be analyzed are relevant. For a good introduction into AGE modelling see Ginsburgh & Keyzer (1997) and Shoven & Whalley (1992).

General equilibrium can be described by a set of economic agents, households and firms, that demand and supply different goods. AGE model results are the solution of a non-linear equations system where 1) zero profit, 2) income balance, and 3) market clearance conditions hold simultaneously and for all agents. According to neoclassical theory assumptions, agents

behave rationally, take prices as given and solve their own optimization problem. Producers operate under full competition and maximize profit subject to current technology. Under constant returns to scale net profits are zero; the value of output has to equal the value of all inputs used (zero profit condition). Consumers have an initial endowment of factors and maximize utility subject to the budget constraint; the value of income must equal the total value of expenditures (income balance condition). Finally, equilibrium is characterized by a set of equilibrium prices such that demand equals supply for all commodities simultaneously (market clearance condition). In this situation agents cannot do better by altering their behaviour. The zero homogeneity of demand functions and the linear homogeneity of profits in prices imply that, in the general equilibrium context, only relative prices matter. Hence, a numéraire has to be chosen to fix the absolute price level; in our model this role is played by the consumer price index.

2.2. Description of the CGE model for the Basque country

The economy is disaggregated in 27 sectors, including four energy sectors. Sectors and goods correspond: each sector produces one unique good and vice versa. Apart from the energy carriers, we consider two other production factors; labor and capital. Private households are aggregated into a representative consumer; a government sector is specified that deals with taxes, consumption of public goods and implements environmental policy, and finally, trade takes place with two regions; Rest of Spain and Rest of the World. The general structure of the model is represented in figure 1 and the main elements are briefly described in the subsections below. The model is solved using GAMS/MPSGE (Rutherford, 1999)¹ and a complete specification of the equations and notation can be found in Appendices.

2.2.1. Producers

Producers maximize profits subject to a technology constraint (production function). They need intermediate inputs, labor, capital and CO₂ emissions permits for their activity, and receive income from selling their products after paying the corresponding taxes.

¹ MPSGE is a programming tool that runs in GAMS platform and solves general equilibrium models in a mixed complementarity (MCP) format.

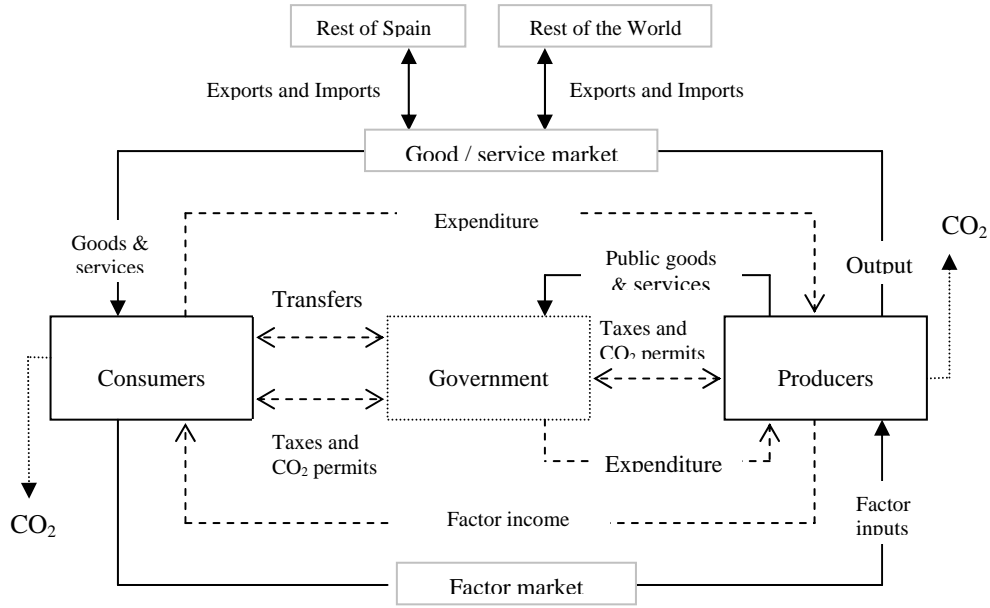


Fig. 1 General structure of the model

In most AGE models technology and substitution possibilities are described by a nested production structure in which constant elasticity of substitution (CES) functions are hierarchically combined. This article assumes the same production structure as in the GTAP-E model (Rutherford & Paltsev, 2000a, 2000b). CO₂ emission permits are considered a necessary input in production and emissions are generated in fixed proportion to the use of coal, oil and gas.

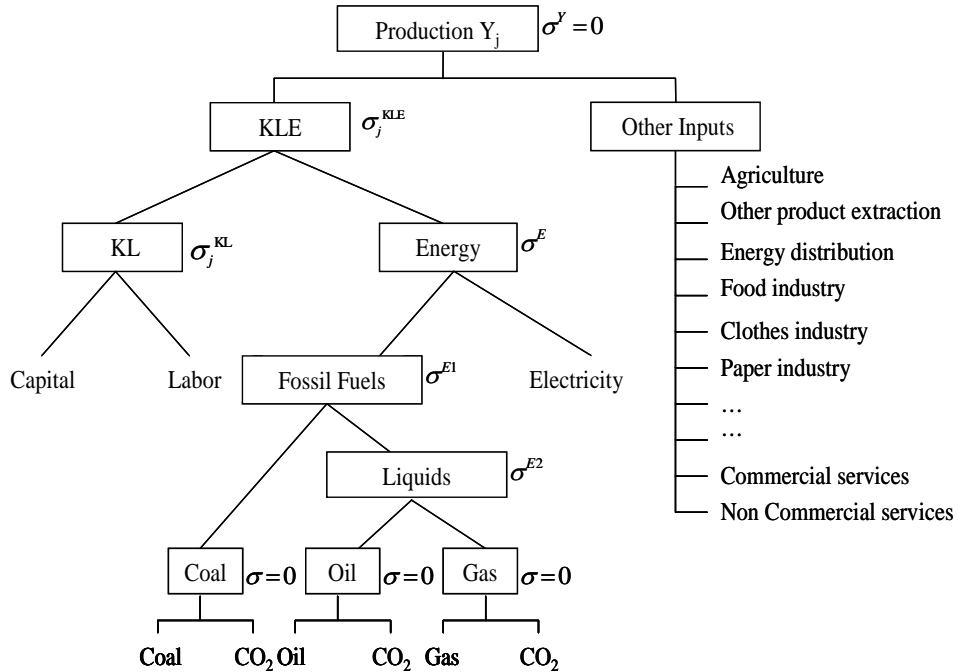


Fig. 2: CES Nested Production Structure

The production structure is represented in figure 2. The parameters (σ), at the left side of each composite, represents the substitution elasticity to produce this composite between the inputs right below within a CES function². Elasticities are the same for all sectors except in the case of the elasticity between Energy and Capital-Labor (σ_j^{KEL}) and between Labor and Capital (σ_j^{KL}), where sectoral differentiation is important. The values of all the elasticities can be found in Appendices.

2.2.2. International Trade

International trade is modelled following two common assumptions. First, we adopt the ‘small open economy’ assumption, meaning (a) that the domestic market is too small to influence world prices and (b) that the world market can satisfy all the importing and exporting requirements of the domestic economy. Secondly, we adopt the ‘Armington assumption’ (Armington, 1969) which considers domestic and foreign goods as imperfect substitutes. This approach helps to explain the observed differences in domestic and foreign goods prices and, practically, avoids an outcome with full specialisation. This is implemented, as in the production function, within a CES framework as illustrated in figure 2.

As the policy simulated in the model is part of a national policy for Spain, it is natural to assume that there are no possibilities to substantially change the trading relations with the Rest of Spain. We implement this by adopting trade elasticities between Basque Country and Rest of Spain equal to zero. In contrast, there are possibilities to change trade patterns with the Rest of the World. This is incorporated by positive trade elasticities between the composite of Basque and Rest of Spain with the Rest of the World. The structure of trade function is represented in figure 2.

Finally it is necessary to specify a closure rule for economic flows. In this model, we consider the common assumption that the trade surplus, i.e. the excess of exports over imports, is financed by savings on the consumer’s budget. Given that most trade from the Basque country is performed with other regions that have adopted the Euro currency, we adopt the (ad

² For instance, Capital and Labor can be mutually substituted with the elasticity σ_j^{KL} to form the KL composite. Similarly, KL and Energy can be also substituted with the elasticity σ_j^{KEL} to produce the KEL composite. In the case of emissions and CO₂ permits a zero elasticity implies that for each unit of emissions a permit is required.

hoc) assumption that the trade deficit adjusts to clear the trade market while the exchange rate is constant.

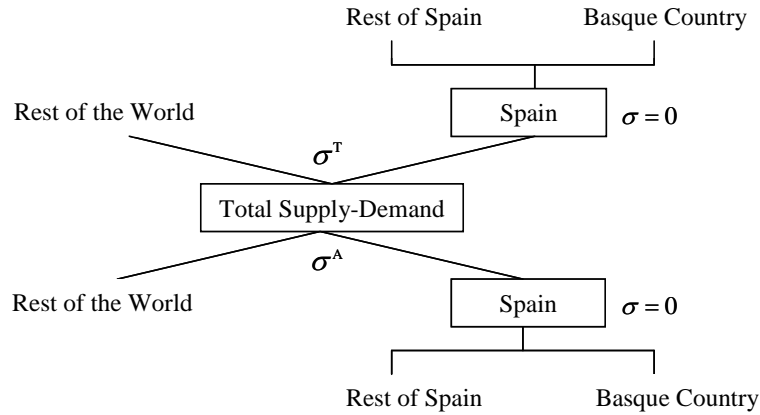


Fig.3. CES Nested Trade Structure

2.2.3. Consumers

We consider a representative consumer that maximizes utility subject to the budget constraint. Utility is formed in a CES function between consumption composite and leisure, as illustrated in figure 4. The consumption composite is similarly formed with a CES function of energy and non energy goods. Consumers get income by selling their endowments of labor and capital and from lump sum transfers from the government. As producers, they need to buy emission permits in fixed proportion to the use of fossil fuels. Savings are used to finance investment and to cover the trade surplus.

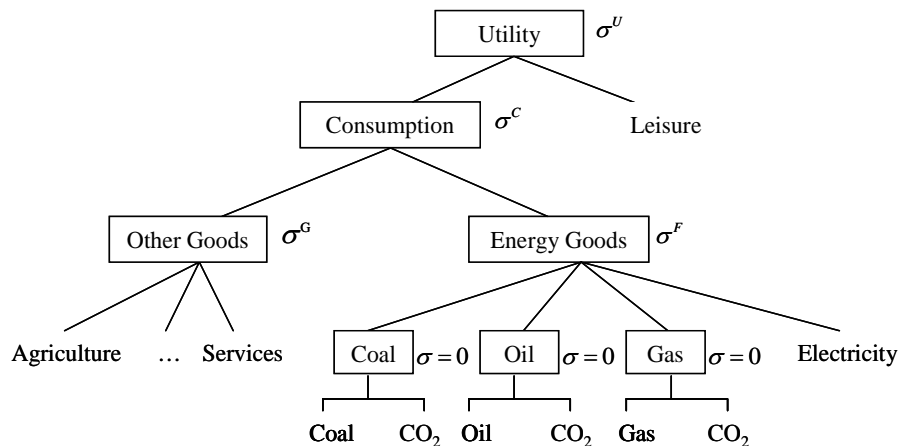


Fig.4: CES Nested Utility Structure

2.2.4. Government

The government collects taxes on production, labor and consumption, and auctions the emission permits. Revenues are spent on public consumption and transfers to the consumers

so that public deficit remains zero. We assume that any change in government income, due to the extra income received from the emission permits, is balanced with increasing lump sum transfers and, hence, the size of public consumption and public deficit remains constant. This implies that utility from public goods is constant and changes in utility only stem from changes in private consumption (equal-yield assumption). For simplicity we consider there are no explicit financial transfers between Basque and Spanish government and all relations go through the trade balance.

2.2.5. Labor and Capital Supply

Labor supply is endogenized using the labor-leisure choice in the utility function. The representative consumer is endowed with an exogenous amount of time to share between labor and leisure. More time dedicated to labor means more revenues to be used for consumption.

Another important feature concerns capital flows and the investment decision specification in a static AGE model. The level of investment in a real economy depends upon interest rates, depreciation, and on previous capital stock but, in a static context, this cannot be fully incorporated in the model. Therefore, we assume that consumers are endowed initially with a certain capital stock that adjusts following the condition that in equilibrium the price of investment should be equal to the rental price of capital delivered by that investment (cf. Hayashi, 1982). In this way, the investment decision is consistent with the return to capital in the counterfactual analysis.

2.3. Data and model calibration

The model is calibrated using a social accounting matrix (SAM) for the Basque Country built from the I/O Tables (EUSTAT 2000, see Appendices). In the calibration process, values are given to parameters such that the model can reproduce the SAM as an equilibrium solution. This replication represents the initial allocation of resources, the so called benchmark equilibrium.

For a comparative static analysis we need data for the agents' responses to changes in circumstances. These reactions are given by elasticities and govern the transition to a new

equilibrium solution or counterfactual equilibrium. We use data from a literature selection made for the Spanish economy by Gomez, Faehn, & Kverndokk (2004) and from GTAP-E model (Rutherford & Paltsev, 2000b).

Physical emission coefficients from coal, oil and gas for each sector are provided by Eurostat Statistics (Eurostat, 1991) and are adapted with Spanish energy price data for producers and consumers. Another adjustment has been carried out on these coefficients to account for the amount of fossil fuel that is not used for combustion, as is the case in some industries and especially in the chemical sector (see Appendices). It is relevant to note that there is no domestic extraction of coal, oil or gas in the Basque country.

2.4. Implementation of environmental policy

Environmental policy in the Basque Country is modeled within a system of marketable pollution permits. Emission permits are exchanged between Basque economic agents, but the trade structure proposed imitates a situation in which similar climate policy objectives are also implemented within Spain; thus, the Basque Country is not able to transfer its environmental problems to the rest of Spain (cf. Dellink, 2005).

The government fixes the number of permits to reflect the emission target and auctions them in the market. As there is perfect information, they are assigned efficiently at the equilibrium price. Theoretically this approach has the main advantages that it is cost effective, i.e. targets are reached at the minimum cost, and that is effective, i.e. government can be sure targets are achieved by controlling the number of permits. Furthermore, the tradable pollution permits approach is a natural way of modelling optimal abatement policies in an AGE structure; permits can be treated as another commodity with its own equilibrium price where demand equals supply and the market clears (cf. Dellink, 2005).

In the benchmark, permits are distributed for free according to benchmark emissions by agent; there is no scarcity and the price of permits in the market is zero. In the counterfactual policy scenarios the government auctions a limited number of permits. The substitution possibilities between inputs govern the way the model adapts to policy implementation and the competition between the polluters for the scarce permits ensures that reduction is achieved at minimum cost. These adaptation effects can be summarized by the variations in the: i) mix of

energy use: from CO₂ intensive fuels to cleaner ones; ii) production structure: substitution between inputs used for production; iii) economic structure: increasing the production of cleaner sectors and decreasing the dirtier ones and, finally, iv) scale of economy: reducing economic activity.

Other abatement options such as end of pipe or process oriented technologies are not considered because we suppose that they are more costly than input substitution and fuel switch. This assumption is appropriate for short term policy analysis, simplifies calculations considerably and is common in most of the major energy-economic models (Bohringer & Rutherford, 2002; Manne et al., 1995; Nordhaus, 1993; Whalley & Wigle, 1991). Finally, it should be noted that we are assessing exclusively the cost of abatement and not the benefits from lower emissions in the form of lower environmental damage or higher amenity values. This analysis is therefore limited to a cost-effectiveness analysis for the short term and we cannot claim whether the targets analyzed are efficient.

3. RESULTS

The analysis focuses on the economic impacts of CO₂ abatements in steps of 5% up to a limit of 30%. Spain, including the Basque Country, is allowed to increase their greenhouse gases emission up to 15% according to the Kyoto protocol, but by 1999 emissions had increased by 29% (INE, 2002). This put the Kyoto reference target around a reduction of 15% in emissions from the base year. As it is not clear what the contribution of the Basque country in this national reduction effort will be, we explore a range of required emission reductions from 5% to 30%.

The analysis starts with a discussion of the general effects and then turns the attention to some specific issues such as changes in energy consumption and sectoral production levels. The marginal abatement cost curve of progressive emission reductions is another interest result that this analysis can offer. AGE models use some parameters that are uncertain and, hence, the study is complemented with a systematic analysis of the sensitivity of the model with respect to the elasticities of substitution parameters to gain insight in the possible variations in results.

3.1. General results

The effects on macro-economic variables indicators are shown for each level of emission reduction in figure 5. As a general overview, we observe a decrease of all variables for all levels of emission reductions. This result supports the idea that there are no free options to cut down emissions. It is also important to notice that higher levels of required emission reduction lead to larger decreases in variables and, hence, economic costs increase more than proportionately with increasing environmental policy levels; this is due to the non-linear functions in the model.

In Table 1 we present a general overview of the results for three levels of reduction; 10%, 20%, and 30%. Two indicators are presented to reflect the macro-economic impact of the policies: utility and GDP. Utility is a good indicator of the welfare costs of the policy; welfare changes can be calculated as a Hicksian Equivalent Variation (EV) measure of the policy, as the AGE distinguishes changes in quantities and prices. It should however be stressed that the benefits of the policy, in terms of increased environmental quality, are not taken into account, and hence the utility losses only represent the cost-side of changes in total welfare. Utility decreases with 0.2% when emission levels are reduced by 10%, but welfare losses increase to 0.7% and 1.2%, respectively, as the policy becomes more stringent. GDP shows a reduction of 0.6%, 1.4% and 2.3%, respectively. As consumption levels decrease less than investment, it is not surprising that GDP losses are larger than utility losses. The model is static so we do not account for the impact that a smaller level of investments has on future economic growth.

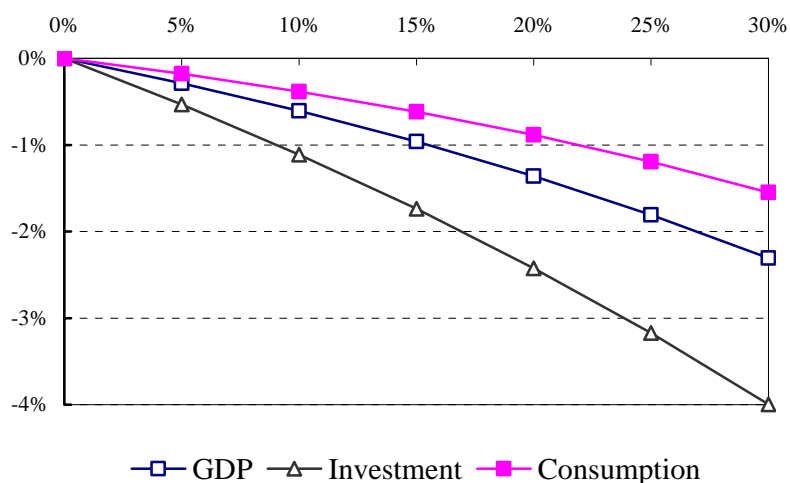


Figure 5: GDP, Investment and Total Consumption reduction for different CO₂ abatement levels

From the results it can be inferred that production is more affected than consumption, because the demand for produced goods by other production sectors is reduced, but especially because the use of goods for investments decreases substantially. Imports and exports generally go in the same direction, but there may be differences at a sectoral level. The increase in imports is somewhat smaller than the increase in exports, indicating that the trade surplus increases.

Table 1: General Results for abatement levels compared to benchmark 1995

	10%	20%	30%
<i>Macroeconomics results (% volume variation)</i>			
Utility	-0,21	-0,51	-0,94
GDP	-0,61	-1,36	-2,31
Private Consumption	-0,38	-0,88	-1,55
Savings/ Investments	-1,11	-2,42	-4,00
Production	-1,07	-2,30	-3,74
<i>International Trade results (% volume variation)</i>			
Imports	-1,36	-2,91	-4,70
Exports	-1,45	-3,11	-5,03
Trade Balance	-4,60	-10,52	-17,80
<i>Economic Structure¹ (% volume variation)</i>			
Sectoral Production Agriculture	-0,76	-1,72	-2,95
Sectoral Production Industry	-1,46	-3,13	-5,08
Sectoral Production Services	-0,57	-1,25	-2,05
Private Consumption Agriculture	-0,49	-1,15	-2,04
Private Consumption Industry	-0,72	-1,65	-2,87
Private Consumption Services	-0,22	-0,51	-0,91
<i>Energy² (% volume variation)</i>			
Total Energy Use	-5,50	-11,45	-17,96
Energy consumption Producers	-7,72	-15,74	-24,11
Energy consumption Consumers	-2,42	-5,49	-9,41
<i>Prices (% variation from index price 1995= 1)</i>			
Price of Capital	1,00	1,00	1,00
Price of Labor	0,99	0,98	0,97
Permit Price (euro / ton. CO2 eq.)	13,60	32,61	60,16
<i>Climate Policy and Closure rules</i>			
Total CO2 Emissions (% volume variation)	-10,00	-20,00	-30,00
Exchange rate index (% variation from index price 1995 = 1))	1,00	1,00	1,00
Goverment Consumption (% volume variation)	0,00	0,00	0,00

¹ All sectors are grouped in three categories: Agriculture (1), Industry (2 a 16) and Services (17 a 22)

² Energy groups the consumption of coal, oil, gas and electricity.

The environmental policy has a substantial impact on all economic sectors. As many sectors use fossil fuels for their activity, changes in economic structure are considerable. This can be seen by the big impacts on agricultural and industrial production and the smaller impact on the services sectors. In consumption the impact levels are much smaller and more evenly spread across sectors. This result also shows that consumers can limit their need to adapt their consumption patterns, while the production structure is adapted substantially to comply with the more stringent environmental policy.

It is obvious that the largest source of emission reduction comes from the reduction in the use of fossil fuels. Total use of energy decreases by 5% for a reduction of 10% in CO₂ emissions and by 18% for a reduction of 30%. This approximately reflects that changes in the fuel mix and energy savings both are critical in achieving the required emission reductions. Consumer's reduction of energy use is much higher than the reduction of energy use by producers, reflecting the fewer possibilities for consumers to switch between different energy carriers as compared to producers.

3.2. Sectoral results

Multi-sectoral AGE's are an appropriate tool to identify how policy changes affect different sectors. Any shock in the initial general equilibrium situation will result in a different allocation of the resources and, consequently, sectors will be affected in different ways. These effects are much more diverse than the macroeconomic results; dirty sectors are affected more than clean ones and some sectors may even benefit from environmental policy. Figure 6 shows the results for sectoral domestic production for a reduction in emissions of 10%, 20% and 30% level.

Domestic production decreases for almost all sectors and for all levels of CO₂ abatement. The group of sectors that is severely affected is, not surprisingly, the group of highly polluting and energy-intensive industries. This includes not only the energy sectors themselves, but also for instance the transport sectors. The impact is especially severe for the oil refinery industry. These impacts are a combination of changes on the supply side, where high emission intensities make the production process more costly, and the demand side, where higher prices for goods induce demand reductions. Transport by water is more affected than other transport sectors because the high emission intensity of the sector; though in absolute terms this is a

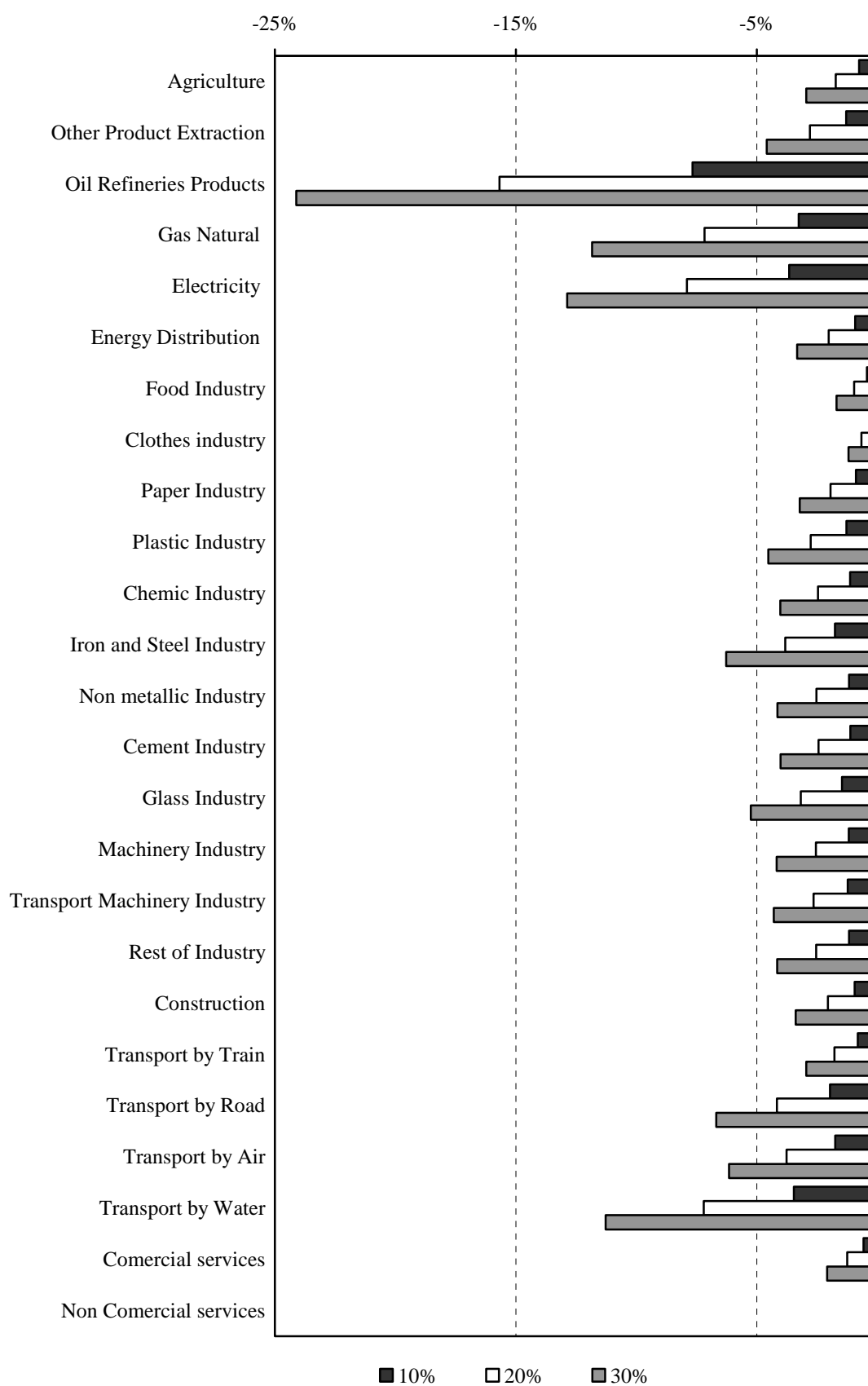


Figure 6: Sectoral Production volumes changes (%) for different abatement levels

very small sector, and the influence on the rest of the economy is very limited (see table A.2). Agricultural production is reduced moderately, but this effect would be much bigger if other GHGs had been taken into account, as it is very intensive in methane (CH₄) and nitrous oxide (N₂O) emissions.

The service sectors are relatively well-off as the proportions of non polluting production factors, labor and capital, are much higher than in other sectors. Moreover, the services sectors represent around 40% of total economic production (see Appendices). In general, these results indicate a restructuring of the economy from energy and dirty industrial sectors toward the services sectors.

The decline in the total use of energy is substantial, but there are important differences between coal, oil, gas and electricity. Figure 7 illustrates that use of coal is reduced much more than the use of the other energy carriers and a 30% required reduction in emissions induces a reduction in coal use of 42%. Oil use is reduced less than coal, but more than gas and electricity. These changes in fuel mix clearly reflect the underlying differences in CO₂

emission intensities of the different energy carriers (cf. Appendices). Note that the reduction in electricity use is the result of an indirect effect: the sector itself is not coupled to emissions, but only through the use of fossil fuels in the production of electricity.

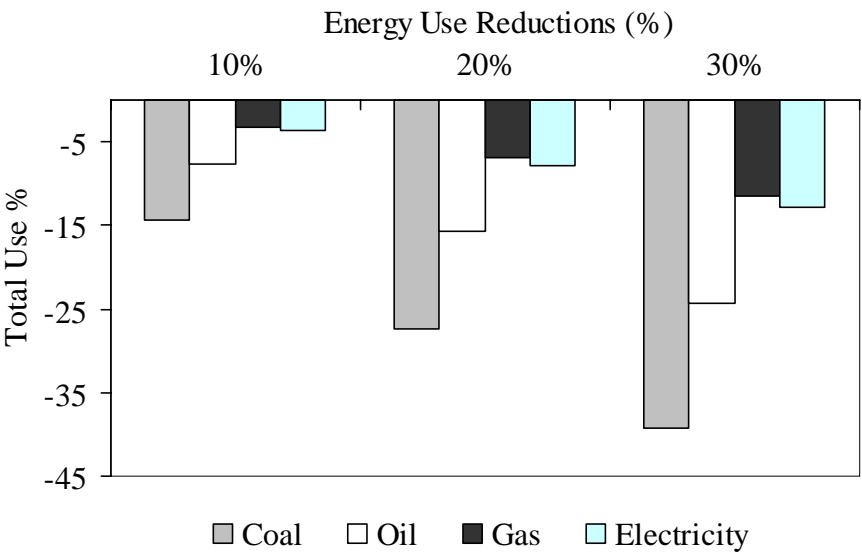


Figure 7 Total changes in energy use for different abatement levels

Results in consumption can be found in Figure 8. The consumption of products from Oil refineries shows a large reduction that comprises changes in heating from oil to other

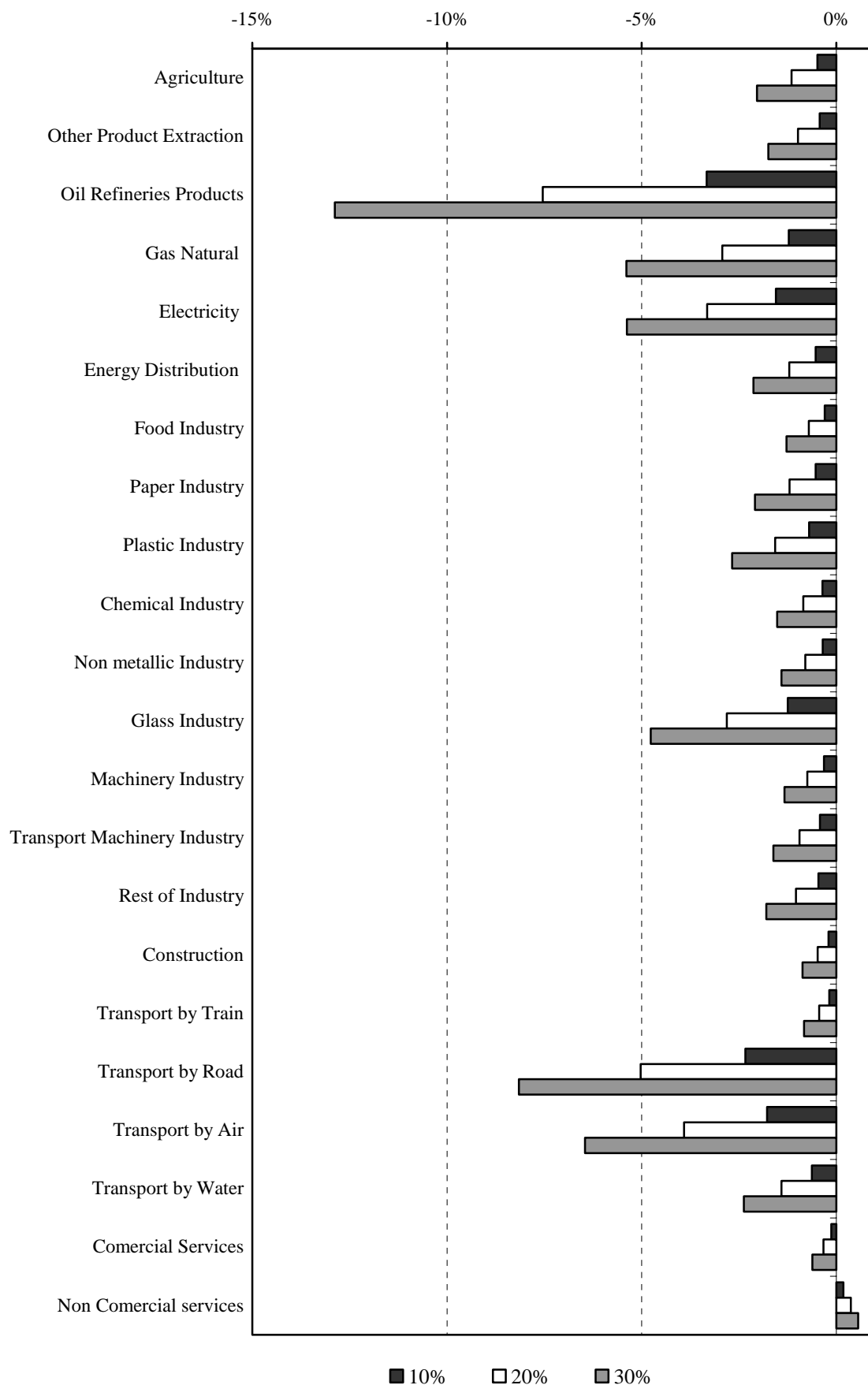


Figure 8: Sectoral Consumption volumes changes (%) for different abatement levels

alternatives. Consumption of goods that are CO₂-intensive in production also reduces relatively much, induced by the price increases of these goods and services. Reductions in the consumption of services remain limited, and the non-commercial services sector even increases very slightly. These results indicate that consumption patterns change to some extent towards cleaner products.

3.3. Marginal abatement cost

AGE models can give us the implicit marginal abatement costs (MAC) at different levels of emission reduction (Ellerman and Deceaux, 1998). As solutions found for each policy level are cost-effective, emission permit prices reflect marginal abatement costs from a macroeconomic perspective. The advantage of this way of calculating abatement cost curves is that both the direct and indirect costs are incorporated in the estimate, whereas bottom-up oriented studies of marginal abatement costs tend to ignore indirect effects (cf. Dellink, 2005). Nonetheless, the quality of the MAC curves depends on the alternative options for emission reduction that have been introduced in the model. In line with other climate-economy models, we ignore end-of-pipe options as they are prohibitively costly for the range of emission reductions we investigate. Nonetheless, this implies that the MAC we obtain cannot easily be extrapolated to more far-reaching emission reduction targets. The marginal abatement cost curve obtained is presented in Figure 9 in Euro per ton of CO₂.

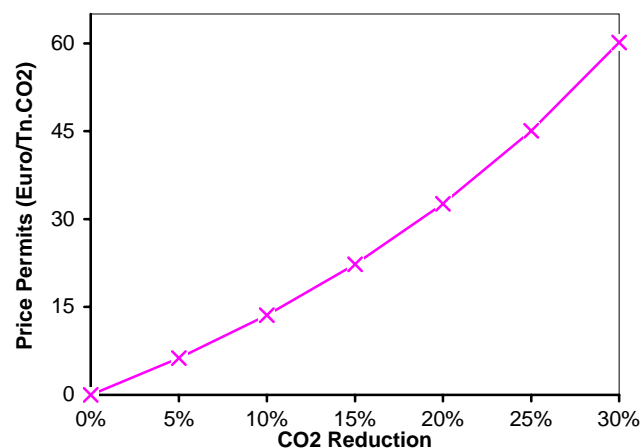


Figure 9: Marginal abatement cost for different abatement levels

The marginal cost for the reduction range considered is between 0 and 60 Euro per Ton of CO₂, in line with other studies (Weyant, 2004). The price of emissions increases more than proportionally for stricter environmental policy; marginal abatement costs increase more and more rapidly as cheaper options are gradually exhausted. For a reduction of 15% in emission,

similar to the Kyoto reference target, the cost per ton of CO₂ would be 21 Euro per ton of CO₂. These results are good reference points for policy makers that like to know ex-ante what approximately the price of emission permits could be in a permit market system for a unilateral environmental policy within the Basque Country, or that want to implement a carbon tax.

3.4. Unilateral versus multilateral policy

The environmental policy investigated above is implemented unilaterally in a regional economy, though the trade setting with respect to the Rest of Spain mimics a similar Spanish policy. However, climate change policy depends highly on global agreements and on international (European) emission trading market systems. In this section we explore the impacts of climate policy on a regional economy in a context in which the environmental policy is implemented multilaterally for all countries the Basque region trades with.

The Armington specification on trade allows some substitutability between domestic and foreign goods, and we assumed that world market prices are constant. As the model does not specify explicitly other countries, it is necessary to make an approximation that resembles this situation by assuming that relative world market prices change in the same way as relative domestic prices do (Dellink, 2005). This is true if sectoral impacts of environmental policy are similar across countries and means that import and export shares in trade goods will not change. This specification can be implemented by assuming that Armington (σ^A) and Transformation (σ^T) elasticities on trade are zero; in this case, there is no possibility of substitution between domestic and foreign goods and both are demanded in fixed proportion.

The results obtained with the multilateral specification differ from those observed in the unilateral one. As there is no possibility to specialize on clean goods, especially consumption patterns are affected more severely. The welfare costs are around two thirds higher in the multilateral scenario as illustrated in Figure 10. This results is often found in AGE models (Gerlagh et al., 2002), contradicts the common argument that environmental policy negatively affects international competitiveness and shows that environmental friendly specialization can turn environmental policy into an opportunity or advantage (Greaker, 2003).

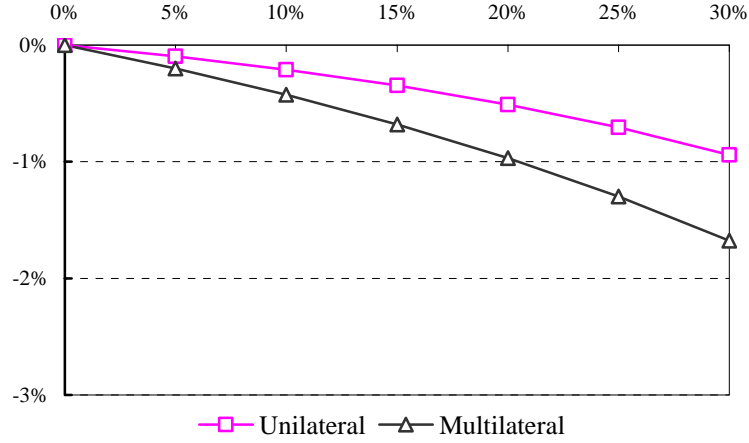


Figure 10: Welfare change (%) for different abatement levels in a unilateral and multilateral scenario

4. SENSIVITY ANALYSIS

Sensitivity analysis is essential for testing the robustness of any model. Calibration with systematic sensitivity analysis is the most common practice with AGE models as it gives a good measurement of the cost and deviations from variations in parameter values. We have performed sensitivity analyses on all the elasticities used in the production, trade and utility functions, for the case where the emissions are reduced by 15% compared to the benchmark. Two simulations are considered; in the low simulation, the value of one of the elasticities is the half of the base case value and in high simulation the value is doubled.

The results in figure 11 illustrate the range of variation in GDP for the different simulations. GDP turns out to be sensitive to the top level in the nested CES structure, as is the case of Energy & Value added and Consumption & Leisure. Moreover, the trade elasticities have a substantial impact, in line with the analysis of the multilateral specification above. The elasticity between Labor and Capital is also significant as value added represent a very high proportion of all the inputs used in production. The rest of elasticities do not influence considerably the final results.

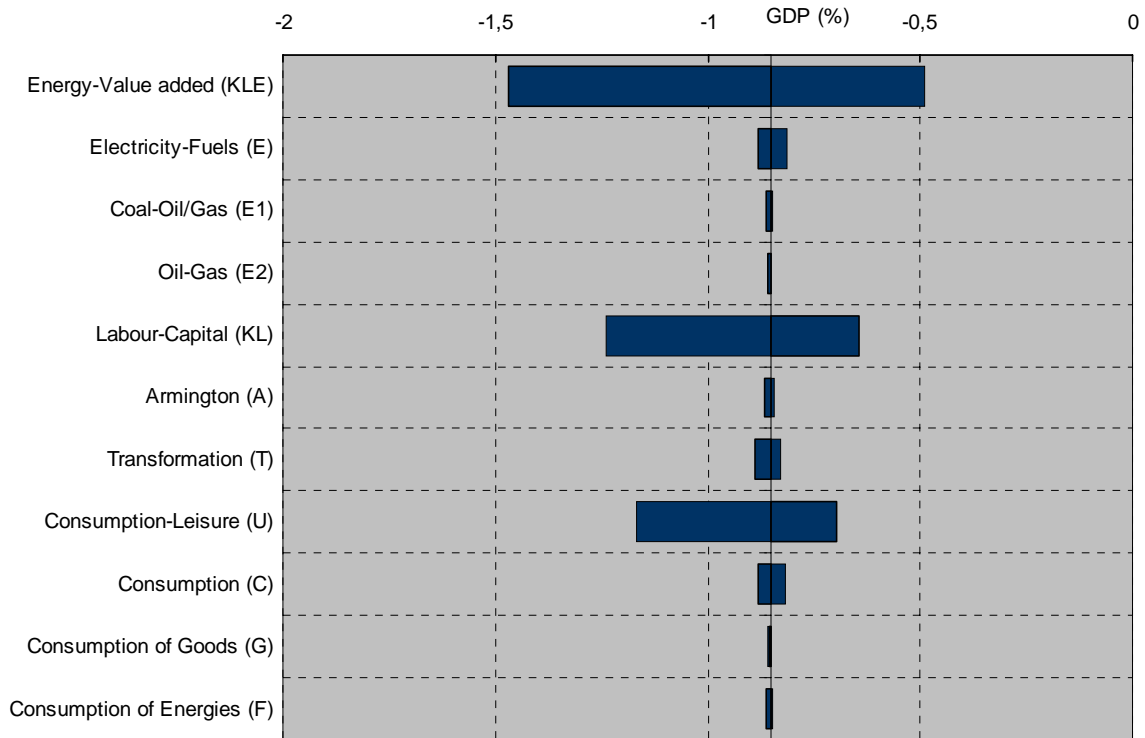


Figure 11: Elasticities Sensitivity analysis results for an abatement level of 15%

5. CONCLUSIONS

In this article, the economic impact of CO₂ abatement policies for the Basque Country is analyzed. We use a static multi-sectoral applied general equilibrium (AGE) model with specific attention to energy use and CO₂ emissions. The instrument used to implement environmental policy is a tradable emission permit system. The model quantifies the effects on macro-economic variables, energy consumption, and sectoral production activity, and provides insights into the least cost effects for different emission reduction goals.

Some caveats should be considered in order to put these results in perspective. Concerning the model, it should be mentioned that the absence of consideration of end-of-pipe abatement options restricts the appropriate scope of the analysis to environmental policy targets that are not too far-reaching. Moreover, it is important to remind that the lack of accounting of the benefits of environmental policy limits a proper welfare analysis. There are also caveats concerning the data used; this is the case for the elasticities of substitution, for which an econometric estimation would be valuable. Finally, the details of the interactions between the Basque Country and the Rest of Spain can be improved. This includes among others financial transfers, permit trading between both regions and perhaps even a full disaggregation of the

Basque economy in the GTAP or GTAP-E database and model may be envisaged. Any progress on these issues will lead to a more realistic model and better simulations results.

There are several conclusions that can be obtained from this empirical analysis. A policy to cut CO₂ emissions in the Basque Country will have to face some costs. However, there are many possibilities in terms of fuel substitution in order to make this reduction not so costly: a reduction in emissions of 15% induces a decrease in GDP of approximately 1%. The required emission reductions are achieved through a combination of fuel switch, away from coal and oil, and a restructuring from the ‘dirty’ energy and industrial sectors toward the ‘cleaner’ services sectors. Trade is an important factor for keeping the costs low; the welfare costs are substantially higher if the circumstances on the international markets do not allow a specialization of the domestic economy in clean production. Finally, it is estimated that the price of CO₂ emission permits reaches just over 60 Euro per ton for the more stringent policy target of 30% emission reduction.

The purpose of this analysis was to contribute to a better understanding of the economic impacts of climate change policies applied to Basque Country. As we have seen, the economic cost of pollution reduction is limited by the substitution possibilities and fuel switch options, but some sacrifice has to be made. We hope these results will assist in a better informed climate policy action in the Basque Country, considering the trade-offs between economic costs and environmental quality.

REFERENCES

- André, F.J., Cardenete, M.A., Velazquez, E., 2003. Performing an environmental tax reform in a regional economy: a CGE approach. CENTER Series, Tilburg University.
- Armington, P.S., 1969. A theory of production distinguished by place of production. IMF Staff Papers 16, 159-178.
- Bacharach, M., 1969. Bi-proportional matrices and Input-Output change, Cambridge University Press, Cambridge.
- Bohringer, C., Rutherford, T., 2002. Carbon abatement and international spillovers: a decomposition of general equilibrium effects. Environmental and Resource Economics, vol. 22 (3), 391-417.
- Capros, P., Proost, S., Conrad, K., Kotsomiti S., Atsaves, G., 1998. The GEM-E3 model: Reference Manual. Report to European Commission.
- Dellink, R.B., 2005. Modelling the costs of environmental policy: a dynamic applied general equilibrium assessment. Edward Elgar Publishing, Cheltenham.
- Ellerman, A., Deceaux, A., 1998. Analysis of Post-Kyoto CO₂ emissions trading using marginal abatement curves. Joint Program on the Science and Policy of Global Change, MIT and Cambridge.
- EUROSTAT, 1991. Environmental statistics. European Statistics, Luxemburg.
<http://www.eurostat.eu.int/>.
- EUROSTAT, 2005, Energy and environment statistics. European Statistics, Luxemburg.
<http://www.eurostat.eu.int/>.
- EUSTAT, 2000. Input-Output Tables. Instituto Vasco de Estadística, Vitoria.
<http://www.eustat.es/>.
- EVE, 2000. Energy data of the Basque Country 1999. Ente Vasco de la Energía, Bilbao.
<http://www.eve.es/>.
- Gerlagh, R., Dellink, R.B., Hofkes M.W., Verbruggen, H. 2002. A measure of Sustainable National Income for The Netherlands. Ecological Economics, 41, pp. 157-174.
- Ginsburgh, V. and M.A. Keyzer, 1997. The structure of applied General Equilibrium Models. MIT Press, Cambridge.
- Gomez A., Faehn, T., Kverndokk, S., 2004. Can carbon taxation reduce Spanish unemployment?. Working Paper, Univ. of Oslo.
- Greaker, M., 2003. Strategic environmental policy; eco-dumping or a green strategy?. Journal of Environmental Economics and Management, 45(3), 692-707.
- Hayashi, F., 1982. Tobin's q, rational expectations and optimal investment rule. Econometrica, 50, 213-224.
- Hertel, T., 1997. Global trade analysis: modeling and applications. Cambridge University Press, Cambridge.
- IEA, 1998. Energy Statistics of OECD Countries 1995-1996. International Energy Agency, Paris.

- INE, 2002. Air pollution integrated statistics. Instituto Nacional de Estadística, Madrid., <http://www.ine.es/>.
- Kemfert, C., Welsch, H. 2000. Energy-Capital-Labor substitution and the economics effects of CO₂ abatement: evidence for Germany. *Journal of Policy Modelling*, 22, 641-660.
- Labandeira X., Labeaga, J., Rodriguez, M. 2004a, The effects of a sudden CO₂ reduction in Spain, Working Paper, Vigo University.
- Labandeira X., Labeaga, J., Rodriguez, M., 2004b, New analytical approach integrating micro and macro-economic models to simulate energy policies. Working Paper, Univ. of Vigo.
- Manne A., Mendelsohn, R., Richels, R. 1995. MERGE: A model for evaluating regional and global effects of GHG reduction policies. *Energy Policy*, 23(1), 17-34.
- Manresa, A., Sancho, F., 2004. Energy intensities and CO₂ emissions in Catalonia: a SAM analysis. *International Journal of Environment, Workplace and Employment*, 1, 96-106.
- Manresa A., Sancho, F., 2005. Implementing a Double Dividend: Recycling Ecotaxes Towards Lower Labor Taxes. *Energy Policy*, 33(12), 1577-1585.
- MITYC, 2001. The energy book of Spain 2001. Ministerio de Industria, Turismo y Comercio. <http://www.mityc.es/>.
- Nordhaus, W., 1991. The Cost of Slowing Climate Change: A Survey. *Energy Journal*, 12 (1), 37-65.
- Nordhaus, W., 1993. Rolling the "DICE": An Optimal Transition Path for Controlling Greenhouse Gases. *Resource and Energy Economics*, 15 (1), 27-50.
- Rutherford, T., 1999. Applied General Equilibrium Modelling with MPSGE as a GAMS subsystem: an overview of the modeling framework and syntax. *Computational Economics*, 14, 1-46.
- Rutherford, T. Paltsev, S., 2000a. GTAP-EG: Incorporating energy statistics into GTAP format. Univ. of Colorado. <https://www.gtap.agecon.purdue.edu/>.
- Rutherford, T. Paltsev, S., 2000b., GTAP-Energy in GAMS: The Dataset and Static Model, Univ. of Colorado. <https://www.gtap.agecon.purdue.edu/>.
- Shoven, J., Whalley, J., 1992. *Applying General Equilibrium*. Cambridge University Press, Cambridge.
- Springer, U., 2003. The market for tradable GHG permits under the Kyoto Protocol: a survey of model studies. *Energy Economics*, 25 (5), 27-551.
- UN, 1999. Handbook of Input-Output Table compilation and analysis studies in methods: handbook of national accounting. Series F, 74, United Nations, New York.
- Weyant, J.P., 2004. Introduction and overview to the Special Issue on EMF 19: Alternative technology strategies for climate change policy. *Energy Economics* 26, 501-515.
- Whalley, J. and R. Wigle, 1991, Cutting CO₂ Emissions: The Effects of Alternative Policy Approaches. *Energy Journal*, 12 (1), 109-124.

APPENDICES

A1. Model Equations

Production

Production function for goods ³ $\forall j \in (1, \dots, J)$

$$Y_j = CES(Y_{1,j}^{ID}, \dots, Y_{J,j}^{ID}; K_j; L_j; E_j^P : \sigma^Y, \sigma^{KLE}, \dots, \sigma^{E2})^4 \quad (\text{Ec.1})$$

Zero profit condition $\forall j \in (1, \dots, J)$

$$(P_j - \tau_j^P) \cdot Y_j - [P_j \cdot Y_{jj,j}^{ID} + P_K \cdot K_j + (P_L + \tau_j^L) \cdot L_j + P_E \cdot E_j^P] = 0 \quad (\text{Ec.2})$$

Trade

Total supply from import and production for goods ⁵ $\forall j \in (1, \dots, J), \forall r \in (1, \dots, R)$

$$Y_j^{TS} = CES(Y_j, M_{j,r}; \sigma^A) \quad (\text{Ec.3})$$

Domestic demand and export from total demand $\forall j \in (1, \dots, J) \forall r \in (1, \dots, R)$

$$Y_j^{TD} = CET(Y_j^D, X_{j,r} : \sigma^T) \quad (\text{Ec.4})$$

Closure rule on trade $\forall j \in (1, \dots, J) \forall r \in (1, \dots, R)$

$$\sum_{j=1}^J \sum_{r=1}^R P_X (M_{j,r} - X_{j,r}) = XD \text{ with } P_X \text{ fixed.} \quad (\text{Ec.5})$$

Market balance

Goods markets balance $\forall j \in (1, \dots, J)$

$$Y_j^{DD} = \sum_{jj=1}^J Y_{j,jj}^{ID} + C_j + G_j + I_j \quad (\text{Ec.6})$$

³ The nesting structure for production function is represented graphically in figure 2.

⁴ CES functions have the following structure for the case of two level of nesting and two inputs:

In the first level $Y = CES(X_1, X_2; \sigma) = (a_1 X_1^{\sigma-1/\sigma} + a_2 X_2^{\sigma-1/\sigma})^{\sigma/\sigma-1}$ and in the second level

$X_2 = CES(X_3, X_4; \psi) = (a_3 X_3^{\psi-1/\psi} + a_4 X_4^{\psi-1/\psi})^{\psi/\psi-1}$, where a_1, a_2, a_3, a_4 are parameters and σ, ψ represent the elasticities of substitution between the inputs

⁵ The nesting structure for trade function is represented graphically in figure 3.

Capital markets balance $\forall j \in (1, \dots, J)$

$$\sum_{j=1}^J K_j = \bar{K} \quad (\text{Ec.7})$$

Labor markets balance $\forall j \in (1, \dots, J)$

$$\sum_{j=1}^J L_j = \bar{L} \quad (\text{Ec.8})$$

Savings/investments balance $\forall j \in (1, \dots, J)$

$$S = \sum_{j=1}^J P_j \cdot I_j + XD \quad (\text{Ec.9})$$

Consumer

Utility function representative consumer ⁶ $\forall j \in (1, \dots, J)$

$$U_H = CES(C_1, \dots, C_J; LS; E^C : \sigma^U, \dots, \sigma^F) \quad (\text{Ec.10})$$

Income balance representative consumer $\forall j \in (1, \dots, J)$

$$[P_K \cdot K + P_L \cdot L + T] - \left[\sum_{j=1}^J (P_j + \tau_j^C) \cdot C_j + P_E \cdot E^C + S \right] = 0 \quad (\text{Ec.11})$$

Government

Utility function government $\forall j \in (1, \dots, J)$

$$U_G = CES(G_1, \dots, G_J) = \bar{U}_G \quad (\text{Ec.12})$$

Income balance government $\forall j \in (1, \dots, J)$

$$\left[P_E \cdot (E^P + E^C) + \sum_{j=1}^J (P_L \cdot \tau_j^L \cdot L_j + P_j \cdot \tau_j^C \cdot C_j + P_j \cdot \tau_j^P \cdot Y_j) \right] - \left[\sum_{j=1}^J P_j \cdot G_j + T \right] = 0 \quad (\text{Ec.13})$$

Environment

⁶ The nesting structure for utility function is represented graphically in figure 4.

CO2 Emission on production $\forall j \in (1, \dots, J) \quad e \in (coal, oil, gas)$

$$E_j^P = \sum_{e=1}^3 \alpha_e \cdot Y_{e,j}^{ID} \quad (\text{Ec.14})$$

CO2 Emission on consumption $\forall j \in (1, \dots, J) \quad e \in (coal, oil, gas)$

$$E^C = \sum_{e=1}^3 \beta_e \cdot C_e \quad (\text{Ec.15})$$

CO2 Emission permits market balance $\forall j \in (1, \dots, J)$

$$E = \sum_{j=1}^J E_j^P + E^C = \overline{\text{target}} \quad (\text{Ec.16})$$

A2. Symbols

Indices

Label	Entries	Description
j, jj	1, ..., J	Sectors, Intermediate Inputs or Goods
n	1, ..., N	Non-Energy Sectors, Intermediate Inputs or Goods
e	Coal, Oil, Gas	Fossil Fuels
r	ROS, ROW	Regions; Rest of Spain and Rest of the World

Parameters

Label	Description
σ^Y	Substitution elasticity between energy-capital-labor and intermediate inputs
σ_j^{KEl}	Substitution elasticity between energy and capital-labor for sector j
σ_j^{KL}	Substitution elasticity between labor and capital for sector j
σ^E	Substitution elasticity between electricity and fossil fuels in production
σ^{E1}	Substitution elasticity between coal and liquid fossil fuels in production
σ^{E2}	Substitution elasticity between oil and gas in production
σ^U	Substitution elasticity between consumption and leisure
σ^C	Substitution elasticity between energy and non-energy goods
σ^F	Substitution elasticity between energy goods in consumption
σ^G	Substitution elasticity between non-energy goods in consumption

σ^A	Armington elasticity between domestic production and imports
σ^T	Transformation elasticity between domestic demand and exports
τ_j^L	Labor tax rate in sector j
τ_j^P	Production net tax rate in sector j
τ_j^C	Consumption tax rate in good j
T	Lump sum transfers between government and consumer
α_e	Production CO ₂ emission coefficient of coal, oil and gas
β_e	Consumption CO ₂ emission coefficient of coal, oil and gas

Variables

Label	Description
Y_j	Production in sector j
$Y_{j,jj}^{ID}$	Intermediate demand of input jj in sector j
Y_j^D	Domestic demand of good j
Y_j^{TS}	Total supply of good j
Y_j^{TD}	Total demand of good j
$M_{j,r}$	Imports of good j from region r
$X_{j,r}$	Exports of good j from region r
K_j	Capital demand by sector j
L_j	Labour demand by sector j
XD	Trade deficit with rest of the regions
U_H	Utility for Consumers
$\overline{U_G}$	Utility for Consumers
LS	Leisure
C_j	Private Consumption of good j
S	Savings
G_j	Public Consumption of good j
K	Capital supply
L	Labour supply
I_j	Investment in sector j

E_j^P	CO2 emissions by producer j
E^C	CO2 emissions by consumers
E	Total CO2 emissions
$\overline{\text{target}}$	CO2 emission targets
P_j	Equilibrium market price of good j
P_K	Equilibrium market price of capital
P_L	Equilibrium market price of labour
P_E	Equilibrium market price of emission permits
P_X	Equilibrium real exchange rate (price of foreign good)
P_I	Equilibrium price of investment

A3. Social Accounting matrix and data

We use a Social Accounting Matrix (SAM) to calibrate the model from Input-Output Tables (EUSTAT, 2000) with the following specific adaptations;

a) *Reallocation of secondary products row*: The Input-Output Table includes a row for reallocating secondary production (products that are produced by more than one sector and vice versa). Secondary production has been removed following the product-by-product approach (UN, 1999) and RAS (Bacharach, 1969) technique.

b) *Integration of physical energy data into Input-Output Table*: Energy sectors are essential in the model but in the original SAM some are aggregated with other activities (i.e. natural gas is mixed with hot water and steam, and oil products with nuclear products). Moreover, Input-Output Tables do not offer disaggregation between quantities and prices which is important for calculation of CO₂ emissions. To overcome these problems, we obtained new energy demand rows for crude, coal, oil, gas and electricity multiplying physical data from energy balances (table A3) and energy prices (table A5). We include this new information in the SAM and correct the imbalance by minimizing the square distance between new and old SAM coefficients as shown in Rutherford & Paltsev (2000a).

c) *Closure of economic flows*: A SAM can be considered as an Input-Output Table extended with the closure of economic flows. The government sector accounts are balanced by transfers to / from consumers to account for any differences between public expenditures and revenues.

Finally, the *physical emission coefficients* from table A4 need to be adapted to be used in the model. As AGE models normally assume that all benchmark prices are equal to one (Harberger convention), it is necessary to multiply these values by energy prices of producers and consumers from the table A5. We consider CO₂ emission that mostly comes from combustion process and are calculated by multiplying the use of fossil fuels by some coefficients. However there are some uses of fuels that are not energetic, as is the case of many products in the chemic, plastic or cloth industry, and this effect is quite big to not be considered. For this reason is necessary to multiply emission coefficients by the corrective numbers presented in table A4 for chemic and industry sectors. Now emission coefficients can be used in the model and gives the CO₂ emission presented for different sectors in table A2.

Table A1: SAM 1999 for Basque Country (mln. Euros)⁷

	Y1	Y2	Y3	Y4	Y5	Y6	Y7	Y8	Y9	Y10	Y11	Y12	Y13	Y14	Y15	Y16	Y17	Y18
Y1	676	0	0	0	0	0	0	0	-536	-35	-224	-22	-11	0	0	0	0	0
Y2	0	0	0	0	-7	-1	-39	0	0	0	0	0	0	-1	-2	-4	0	0
Y3	0	0	0	0	-929	-118	0	0	0	0	0	0	0	0	0	0	0	0
Y4	0	0	0	152	0	0	0	0	-7	0	-5	0	-17	-16	-158	-2	-3	-6
Y5	-31	0	0	-3	1449	0	-87	-3	-3	-1	-7	-6	-3	-5	-2	-2	0	-2
Y6	0	0	0	0	0	184	-31	0	-2	-1	-7	-5	-6	-39	-4	-2	-10	-7
Y7	-2	0	0	-2	-4	-1	672	-31	-16	-3	-60	-40	-48	-284	-17	-6	-10	-87
Y8	-2	0	0	-1	-10	-1	0	570	-5	-1	-16	-15	-21	-37	-21	0	-9	-19
Y9	-40	0	0	-1	0	0	0	0	1846	-10	-5	0	-10	0	0	0	0	-1
Y10	-3	0	0	0	0	0	0	0	-1	186	-1	-8	-1	-3	-2	0	-1	-2
Y11	-1	0	0	0	0	0	0	0	-54	0	1797	-19	-27	-10	-23	0	-15	-49
Y12	-2	0	0	0	0	0	0	0	-16	-1	-11	1847	-15	-1	-13	0	-1	-131
Y13	-22	0	0	-6	-16	-2	0	-53	-8	-7	-86	-627	1033	-40	-64	0	-13	-111
Y14	0	0	0	-1	0	0	0	0	-1	0	-1	-28	-13	2396	-743	0	-2	-939
Y15	0	0	0	-1	0	0	0	0	0	0	-2	-3	-1	-81	3445	0	-1	-465
Y16	0	0	0	0	0	0	0	0	0	0	-2	0	0	-3	-66	87	0	-1
Y17	0	0	0	0	0	0	0	0	-34	0	-1	-4	-1	0	-2	0	280	-16
Y18	-15	0	0	-5	-23	-3	-7	-55	-9	-2	-34	-34	-18	-83	-94	-1	-5	5309
Y19	-10	0	0	0	0	0	0	0	0	0	0	0	0	0	0	0	0	-28
Y20	-6	0	0	-3	0	0	0	-2	-15	-1	-8	-5	-14	-31	-66	0	-4	-141
Y21	-1	0	0	-8	-4	0	-3	-25	-7	0	-9	-5	-5	-13	-21	0	-1	-27
Y22	0	0	0	0	0	0	0	0	-2	0	-4	-6	-8	-22	-11	0	-1	-8
Y23	-8	0	0	-18	-4	0	0	-2	-55	-4	-77	-54	-67	-77	-119	-1	-12	-134
Y24	-1	0	0	0	0	0	0	0	-2	-1	-1	0	0	0	0	0	0	-2
Y25	-2	0	0	-1	-48	-6	0	0	0	0	-3	-3	-10	-28	-10	0	-2	-5
Y26	-34	0	0	-28	-110	-14	-45	-155	-253	-38	-355	-184	-233	-343	-399	-2	-25	-939
Y27	-3	0	0	0	-1	0	-1	-6	-1	0	-6	0	-5	-7	-11	0	0	-22
L	-71	0	0	-21	-32	-4	-64	-40	-218	-44	-392	-352	-182	-540	-785	-15	-67	-1015
K	-420	0	0	-46	-107	-14	-305	-192	-283	-27	-384	-315	-268	-572	-594	-47	-80	-890
TAXL	-22	0	0	-6	-8	-1	-40	-10	-64	-12	-97	-112	-47	-159	-217	-4	-18	-288
SUBP	39	0	0	0	0	0	0	7	5	2	8	4	2	5	9	0	1	34
TAXP	-19	0	0	-1	-146	-19	-50	-3	-259	0	-7	-4	-4	-6	-10	-1	-1	-8
TAXC	0	0	0	0	0	0	0	0	0	0	0	0	0	0	0	0	0	0
TAXLS	0	0	0	0	0	0	0	0	0	0	0	0	0	0	0	0	0	0
Savings	0	0	0	0	0	0	0	0	0	0	0	0	0	0	0	0	0	0
Tradebal	0	0	0	0	0	0	0	0	0	0	0	0	0	0	0	0	0	0
Total	0	0	0	0	0	0	0	0	0	0	0	0	0	0	0	0	0	0

⁷ Financial flow between Rest of Spain and Basque Country is only implicitly captured in the SAM.

Table A1: (Continued)

	Y19	Y20	Y21	Y22	Y23	Y24	Y25	Y26	Y27	PRIV	GOVT	I	Mros	Mrow	Xros	Xrow	Total
Y1	0	0	-3	0	0	0	0	-218	-23	-795	0	-12	975	354	-77	-49	0
Y2	0	0	0	0	0	0	0	0	0	0	0	0	36	18	0	0	0
Y3	0	0	0	0	0	0	0	0	0	0	0	0	0	1047	0	0	0
Y4	-1	-2	-139	0	0	0	0	-5	0	-1	0	0	154	76	-10	-10	0
Y5	-2	-12	0	0	-289	-14	-3	-11	-4	-572	0	-28	137	52	-245	-303	0
Y6	-1	-2	0	0	0	0	0	-7	-2	-270	0	0	178	184	-150	0	0
Y7	-17	-16	-4	-14	0	0	0	-112	-37	-224	0	0	363	0	0	0	0
Y8	-12	-11	-21	0	-5	0	0	-59	-46	-175	0	0	0	0	-83	0	0
Y9	0	0	0	0	0	0	0	-640	-65	-2165	0	-45	1842	407	-860	-253	0
Y10	-4	-10	-3	0	-1	0	0	-18	-14	-815	0	-3	716	191	-107	-96	0
Y11	-22	-156	-78	0	-23	0	0	-380	-115	-199	0	-23	389	322	-999	-315	0
Y12	-123	-29	-40	0	-21	0	0	-75	-16	-100	0	-25	125	137	-750	-739	0
Y13	-54	-61	-36	-1	-5	-1	-1	-95	-100	-320	0	-1	1275	472	-740	-310	0
Y14	-442	-581	-227	-1	-2	0	0	-15	-2	0	0	-26	2058	1366	-1059	-1737	0
Y15	-267	-86	-866	0	-3	0	0	-4	-2	-2	0	-438	515	178	-1258	-658	0
Y16	0	0	-185	0	-1	0	0	0	0	0	0	0	189	2	-9	-11	0
Y17	-21	-2	-76	0	0	0	0	-8	-2	-5	0	0	110	34	-144	-108	0
Y18	-142	-56	-465	-1	-6	0	0	-362	-23	-329	0	-2583	1998	1666	-2211	-2407	0
Y19	2841	-2	0	-9	-24	-12	-14	-85	0	-375	0	-703	733	541	-623	-2230	0
Y20	-136	2743	-194	-1	-2	0	0	-16	-22	-212	0	-544	349	421	-1189	-901	0
Y21	-6	-9	6337	-6	-51	0	0	-1796	-169	-12	0	-4159	0	0	0	0	0
Y22	-6	-5	-3	111	-5	0	0	-26	-11	-46	0	-2	55	0	0	0	0
Y23	-56	-79	-175	-5	2409	-17	-14	-419	-156	-727	0	-81	791	43	-540	-342	0
Y24	-2	0	0	0	-1	87	0	-61	-18	-85	0	0	142	7	-32	-30	0
Y25	-4	-5	-1	0	-4	0	94	-6	-3	-18	0	-1	135	12	-37	-44	0
Y26	-439	-356	-1497	-12	-487	-9	-13	16764	-959	-9463	0	-573	2334	38	-1841	-330	0
Y27	-44	-5	-16	0	-16	0	0	-72	6526	-2063	-4126	-187	76	1	-6	-5	0
L	-455	-586	-1082	-70	-457	-20	-21	-4033	-3564	14130	0	0	0	0	0	0	0
K	-409	-506	-832	-40	-850	-8	-22	-6965	-541	14717	0	0	0	0	0	0	0
TAXL	-128	-174	-310	-21	-156	-8	-6	-1173	-972	0	4053	0	0	0	0	0	0
SUBP	17	14	6	70	17	2	0	84	391	0	-717	0	0	0	0	0	0
TAXP	-65	-6	-90	0	-17	0	0	-187	-51	0	954	0	0	0	0	0	0
TAXC	0	0	0	0	0	0	0	0	0	-1926	1926	0	0	0	0	0	0
TAXLS	0	0	0	0	0	0	0	0	0	2090	-2090	0	0	0	0	0	0
Savings	0	0	0	0	0	0	0	0	0	-9434	0	9434	0	0	0	0	0
Tradeba	0	0	0	0	0	0	0	0	0	-604	0	0	-15675	-7569	12970	10878	0
Total	0	0	0	0	0	0	0	0	0	0	0	0	0	0	0	0	0

Source: From Input-Output Tables 1999 Basque Country (EUSTAT, 2000)

Table A2: Sectoral Production, Consumption and CO2 Emissions calculated from SAM

Sector Numbers and Description	A-84 Code	Production		Consumption		Emissions	
		mIn Euro	(share)	mIn Euro	(share)	Gg CO ₂	(share)
Y1 Agriculture	1-4	676	(1,1%)	764	(3,6%)	539	(3,8%)
Y2 Coal Extraction	5	0	(0,0%)	0	(0,0%)	0	(0,0%)
Y3 Oil and Natural Gas Extraction	6	0	(0,0%)	0	(0,0%)	0	(0,0%)
Y4 Other Product Extraction	7-9	152	(0,3%)	1	(0,0%)	52	(0,4%)
Y5 Oil Refineries Products	23	1449	(2,4%)	270	(1,3%)	176	(1,2%)
Y6 Gas Natural Products	23	184	(0,3%)	240	(0,9%)	25	(0,2%)
Y7 Electricity	52	672	(1,1%)	182	(0,9%)	2995	(21,2%)
Y8 Energy Distribution	53. 54	570	(1,0%)	154	(0,7%)	52	(0,4%)
Y9 Food Industry	10-16	1846	(3,1%)	2009	(9,5%)	77	(0,5%)
Y10 Clothes. leader and shoes industry	17-19	186	(0,3%)	699	(3,3%)	30	(0,2%)
Y11 Paper and Cardboard Industry	20-22	1797	(3,0%)	172	(0,8%)	213	(1,5%)
Y12 Plastic Industry	27.28	1847	(3,1%)	84	(0,4%)	168	(1,2%)
Y13 Chemic Industry	24-26	1033	(1,7%)	270	(1,3%)	94	(0,7%)
Y14 Iron and Steel Industry	32-34	2396	(4,0%)	0	(0,0%)	663	(4,7%)
Y15 No metallic Industry	31.35-37	3445	(5,8%)	1	(0,0%)	140	(1,0%)
Y16 Cement Industry	30	87	(0,1%)	0	(0,0%)	161	(1,1%)
Y17 Glass Industry	29	280	(0,5%)	4	(0,0%)	143	(1,0%)
Y18 Machines Industry	39-45	5309	(8,9%)	263	(1,2%)	132	(0,9%)
Y19 Transport machines Industry	46-48	2841	(4,7%)	306	(1,4%)	47	(0,3%)
Y20 Rest of industry	38.49-51	2743	(4,6%)	169	(0,8%)	222	(1,6%)
Y21 Construction	55	6337	(10,6%)	11	(0,1%)	0	(0,0%)
Y22 Transport by train	60	111	(0,2%)	42	(0,2%)	0	(0,0%)
Y23 Transport by road	61.62.65	2409	(4,0%)	656	(3,1%)	5029	(35,6%)
Y24 Transport by air	64	87	(0,1%)	70	(0,3%)	244	(1,7%)
Y25 Transport by water	63	94	(0,2%)	16	(0,1%)	52	(0,4%)
Y26 Commercial services	56-59. 66-72. 74. 82.83	16764	(28,0%)	8655	(41,0%)	305	(2,2%)
Y27 Non Commercial services	73.75-81	6526	(10,9%)	6135	(29,0%)	102	(0,7%)
Household						2590	(17,4%)
Total		59841	(100%)	21173	(100%)	14250	(100%)

Table A3: Energy Balance For Basque Country 1999 (Ktep)

	Crude	Coal	Oil	Gas	Electricity
Y1 Agriculture	0	0	116	1	3
Y2 Coal Extraction	0	0	0	0	0
Y3 Oil and Natural Gas Extraction	0	0	0	0	0
Y4 Other Product Extraction	0	81	140	1	6
Y5 Oil Refineries Products	9693	0	0	0	0
Y6 Gas Natural Products	184	369	329	0	0
Y7 Electricity	0	0	279	1	40
Y8 Energy Distribution	0	0	12	21	21
Y9 Food Industry	0	9	20	323	372
Y10 Clothes industry	0	16	8	36	23
Y11 Paper and Cardboard Industry	0	0	12	3	3
Y12 Plastic Industry	0	148	6	16	19
Y13 Chemic Industry	0	0	0	85	13
Y14 Iron and Stell Industry	0	0	13	54	62
Y15 No metalic Industry	0	0	8	61	113
Y16 Cement Industry	0	0	7	11	22
Y17 Glass Industry	0	0	3	6	4
Y18 Machinery Industry	0	0	26	61	79
Y19 Transport machinery Industry	0	0	23	41	52
Y20 Rest of industry	0	0	45	14	21
Y21 Construction	0	0	1	0	6
Y22 Transport by train	0	0	0	0	18
Y23 Transport by road	0	0	1089	0	0
Y24 Transport by air	0	0	54	0	0
Y25 Transport by water	0	0	10	0	0
Y26 Comercial services	0	0	40	61	147
Y27 Non Comercial services	0	0	13	20	49
Households	0	1	166	156	197

Source: (EVE, 2000)

Table A4: Physical emission coefficients and contribution of fossil fuels in combustion

	Coal	Oil	Gas
Ton CO ₂ Equiv. / Ktep	4,104	2,851	2,187
Chemical Industry ²	69%	65%	38%
Industry ²	-	75%	-

Source: ¹(Eurostat 1991), ²(Eurostat 2005)

Table A5: Price of Energy (M€/Ktep)

	Crude ¹	Coal ²	Oil ¹	Gas ³	Electricity ³
Producers	0.108	0.105	0.265	0.219	0.763
Consumers	-	-	1.062	0.472	1.135

Source: ¹(IEA 1998) ²(MITYC 2001) and ³(Eurostat 2005)

Table A6: Elasticities of Substitution on production, trade and consumption

Elasticities	Values	Elasticities	Values
$\sigma_j^{KEL} \text{ (1)}$	0.5 (Sect. 1-3, 5-8)	σ^E	0.3
	0.69 (Sect. 4, 9-21)	σ^{E1}	0.5
	0.88 (Sect. 22-25)	σ^{E2}	2
$\sigma_j^{KL} \text{ (2)}$	0.56 (Sect. 1)	σ^U	0.5
	1.12 (Sect. 2, 5, 7, 8)	σ^C	0.5
	1.26 (Sect. 3, 4, 6, 9-10, 26, 27)	σ^F	1
	1.40 (Sect. 21)	σ^G	1
	1.68 (Sect. (22-25)	$\sigma^A = \sigma^T$	3

Source: Gomez A., Faehn T., & Kverndokk S (2004) and (1) Kemfert & Welsch (2000); (2) Hertel (1997)

NOTE DI LAVORO DELLA FONDAZIONE ENI ENRICO MATTEI

Fondazione Eni Enrico Mattei Working Paper Series

Our Note di Lavoro are available on the Internet at the following addresses:

<http://www.feem.it/Feem/Pub/Publications/WPapers/default.html>

<http://www.ssrn.com/link/feem.html>

<http://www.repec.org>

NOTE DI LAVORO PUBLISHED IN 2004

IEM	1.2004	Anil MARKANDYA, Suzette PEDROSO and Alexander GOLUB: <u>Empirical Analysis of National Income and So2 Emissions in Selected European Countries</u>
ETA	2.2004	Masahisa FUJITA and Shlomo WEBER: <u>Strategic Immigration Policies and Welfare in Heterogeneous Countries</u>
PRA	3.2004	Adolfo DI CARLUCCIO, Giovanni FERRI, Cecilia FRALE and Ottavio RICCHI: <u>Do Privatizations Boost Household Shareholding? Evidence from Italy</u>
ETA	4.2004	Victor GINSBURGH and Shlomo WEBER: <u>Languages Disenfranchisement in the European Union</u>
ETA	5.2004	Romano PIRAS: <u>Growth, Congestion of Public Goods, and Second-Best Optimal Policy</u>
CCMP	6.2004	Herman R.J. VOLLEBERGH: <u>Lessons from the Polder: Is Dutch CO2-Taxation Optimal</u>
PRA	7.2004	Sandro BRUSCO, Giuseppe LOPOMO and S. VISWANATHAN (lxv): <u>Merger Mechanisms</u>
PRA	8.2004	Wolfgang AUSENNEGG, Pegaret PICHLER and Alex STOMPER (lxv): <u>IPO Pricing with Bookbuilding, and a When-Issued Market</u>
PRA	9.2004	Pegaret PICHLER and Alex STOMPER (lxv): <u>Primary Market Design: Direct Mechanisms and Markets</u>
PRA	10.2004	Florian ENGLMAIER, Pablo GUILLEN, Loreto LLORENTE, Sander ONDERSTAL and Rupert SAUSGRUBER (lxv): <u>The Chopstick Auction: A Study of the Exposure Problem in Multi-Unit Auctions</u>
PRA	11.2004	Bjarne BRENDSTRUP and Harry J. PAARSCH (lxv): <u>Nonparametric Identification and Estimation of Multi-Unit, Sequential, Oral, Ascending-Price Auctions With Asymmetric Bidders</u>
PRA	12.2004	Ohad KADAN (lxv): <u>Equilibrium in the Two Player, k-Double Auction with Affiliated Private Values</u>
PRA	13.2004	Maarten C.W. JANSSEN (lxv): <u>Auctions as Coordination Devices</u>
PRA	14.2004	Gadi FIBICH, Arie GAVIOUS and Aner SELA (lxv): <u>All-Pay Auctions with Weakly Risk-Averse Buyers</u>
PRA	15.2004	Orly SADE, Charles SCHNITZLEIN and Jaime F. ZENDER (lxv): <u>Competition and Cooperation in Divisible Good Auctions: An Experimental Examination</u>
PRA	16.2004	Marta STRYSZOWSKA (lxv): <u>Late and Multiple Bidding in Competing Second Price Internet Auctions</u>
CCMP	17.2004	Slim Ben YOUSSEF: <u>R&D in Cleaner Technology and International Trade</u>
NRM	18.2004	Angelo ANTOCI, Simone BORGHESI and Paolo RUSSU (lxvi): <u>Biodiversity and Economic Growth: Stabilization Versus Preservation of the Ecological Dynamics</u>
SIEV	19.2004	Anna ALBERINI, Paolo ROSATO, Alberto LONGO and Valentina ZANATTA: <u>Information and Willingness to Pay in a Contingent Valuation Study: The Value of S. Erasmo in the Lagoon of Venice</u>
NRM	20.2004	Guido CANDELA and Roberto CELLINI (lxvii): <u>Investment in Tourism Market: A Dynamic Model of Differentiated Oligopoly</u>
NRM	21.2004	Jacqueline M. HAMILTON (lxvii): <u>Climate and the Destination Choice of German Tourists</u>
NRM	22.2004	Javier Rey-MAQUIEIRA PALMER, Javier LOZANO IBÁÑEZ and Carlos Mario GÓMEZ GÓMEZ (lxvii): <u>Land, Environmental Externalities and Tourism Development</u>
NRM	23.2004	Pius ODUNGA and Henk FOLMER (lxvii): <u>Profiling Tourists for Balanced Utilization of Tourism-Based Resources in Kenya</u>
NRM	24.2004	Jean-Jacques NOWAK, Mondher SAHLI and Pasquale M. SGRO (lxvii): <u>Tourism, Trade and Domestic Welfare</u>
NRM	25.2004	Riaz SHAREEF (lxvii): <u>Country Risk Ratings of Small Island Tourism Economies</u>
NRM	26.2004	Juan Luis EUGENIO-MARTÍN, Noelia MARTÍN MORALES and Riccardo SCARPA (lxvii): <u>Tourism and Economic Growth in Latin American Countries: A Panel Data Approach</u>
NRM	27.2004	Raúl Hernández MARTÍN (lxvii): <u>Impact of Tourism Consumption on GDP. The Role of Imports</u>
CSRM	28.2004	Nicoletta FERRO: <u>Cross-Country Ethical Dilemmas in Business: A Descriptive Framework</u>
NRM	29.2004	Marian WEBER (lxvi): <u>Assessing the Effectiveness of Tradable Landuse Rights for Biodiversity Conservation: an Application to Canada's Boreal Mixedwood Forest</u>
NRM	30.2004	Trond BJORN DAL, Phoebe KOUNDOURI and Sean PASCOE (lxvi): <u>Output Substitution in Multi-Species Trawl Fisheries: Implications for Quota Setting</u>
CCMP	31.2004	Marzio GALEOTTI, Alessandra GORIA, Paolo MOMBRINI and Evi SPANTIDAKI: <u>Weather Impacts on Natural, Social and Economic Systems (WISE) Part I: Sectoral Analysis of Climate Impacts in Italy</u>
CCMP	32.2004	Marzio GALEOTTI, Alessandra GORIA, Paolo MOMBRINI and Evi SPANTIDAKI: <u>Weather Impacts on Natural, Social and Economic Systems (WISE) Part II: Individual Perception of Climate Extremes in Italy</u>
CTN	33.2004	Wilson PEREZ: <u>Divide and Conquer: Noisy Communication in Networks, Power, and Wealth Distribution</u>
KTHC	34.2004	Gianmarco I.P. OTTAVIANO and Giovanni PERI (lxviii): <u>The Economic Value of Cultural Diversity: Evidence from US Cities</u>
KTHC	35.2004	Linda CHAIB (lxviii): <u>Immigration and Local Urban Participatory Democracy: A Boston-Paris Comparison</u>

KTHC	36.2004	<i>Franca ECKERT COEN and Claudio ROSSI (Ixviii): <u>Foreigners, Immigrants, Host Cities: The Policies of Multi-Ethnicity in Rome. Reading Governance in a Local Context</u></i>
KTHC	37.2004	<i>Kristine CRANE (Ixviii): <u>Governing Migration: Immigrant Groups' Strategies in Three Italian Cities – Rome, Naples and Bari</u></i>
KTHC	38.2004	<i>Kiflemariam HAMDE (Ixviii): <u>Mind in Africa, Body in Europe: The Struggle for Maintaining and Transforming Cultural Identity - A Note from the Experience of Eritrean Immigrants in Stockholm</u></i>
ETA	39.2004	<i>Alberto CAVALIERE: <u>Price Competition with Information Disparities in a Vertically Differentiated Duopoly</u></i>
PRA	40.2004	<i>Andrea BIGANO and Stef PROOST: <u>The Opening of the European Electricity Market and Environmental Policy: Does the Degree of Competition Matter?</u></i>
CCMP	41.2004	<i>Micheal FINUS (Ixix): <u>International Cooperation to Resolve International Pollution Problems</u></i>
KTHC	42.2004	<i>Francesco CRESPI: <u>Notes on the Determinants of Innovation: A Multi-Perspective Analysis</u></i>
CTN	43.2004	<i>Sergio CURRARINI and Marco MARINI: <u>Coalition Formation in Games without Synergies</u></i>
CTN	44.2004	<i>Marc ESCRIHUELA-VILLAR: <u>Cartel Sustainability and Cartel Stability</u></i>
NRM	45.2004	<i>Sebastian BERVOETS and Nicolas GRAVEL (Ixvi): <u>Appraising Diversity with an Ordinal Notion of Similarity: An Axiomatic Approach</u></i>
NRM	46.2004	<i>Signe ANTHON and Bo JELLES MARK THORSEN (Ixvi): <u>Optimal Afforestation Contracts with Asymmetric Information on Private Environmental Benefits</u></i>
NRM	47.2004	<i>John MBURU (Ixvi): <u>Wildlife Conservation and Management in Kenya: Towards a Co-management Approach</u></i>
NRM	48.2004	<i>Ekin BIROL, Ágnes GYÓVAI and Melinda SMALE (Ixvi): <u>Using a Choice Experiment to Value Agricultural Biodiversity on Hungarian Small Farms: Agri-Environmental Policies in a Transition al Economy</u></i>
CCMP	49.2004	<i>Gernot KLEPPER and Sonja PETERSON: <u>The EU Emissions Trading Scheme. Allowance Prices, Trade Flows, Competitiveness Effects</u></i>
GG	50.2004	<i>Scott BARRETT and Michael HOEL: <u>Optimal Disease Eradication</u></i>
CTN	51.2004	<i>Dinko DIMITROV, Peter BORM, Ruud HENDRICKX and Shao CHIN SUNG: <u>Simple Priorities and Core Stability in Hedonic Games</u></i>
SIEV	52.2004	<i>Francesco RICCI: <u>Channels of Transmission of Environmental Policy to Economic Growth: A Survey of the Theory</u></i>
SIEV	53.2004	<i>Anna ALBERINI, Maureen CROPPER, Alan KRUPNICK and Nathalie B. SIMON: <u>Willingness to Pay for Mortality Risk Reductions: Does Latency Matter?</u></i>
NRM	54.2004	<i>Ingo BRÄUER and Rainer MARGGRAF (Ixvi): <u>Valuation of Ecosystem Services Provided by Biodiversity Conservation: An Integrated Hydrological and Economic Model to Value the Enhanced Nitrogen Retention in Renaturated Streams</u></i>
NRM	55.2004	<i>Timo GOESCHL and Tun LIN (Ixvi): <u>Biodiversity Conservation on Private Lands: Information Problems and Regulatory Choices</u></i>
NRM	56.2004	<i>Tom DEDEURWAERDERE (Ixvi): <u>Bioprospection: From the Economics of Contracts to Reflexive Governance</u></i>
CCMP	57.2004	<i>Katrin REHDANZ and David MADDISON: <u>The Amenity Value of Climate to German Households</u></i>
CCMP	58.2004	<i>Koen SMEKENS and Bob VAN DER ZWAAN: <u>Environmental Externalities of Geological Carbon Sequestration Effects on Energy Scenarios</u></i>
NRM	59.2004	<i>Valentina BOSETTI, Mariaester CASSINELLI and Alessandro LANZA (Ixvii): <u>Using Data Envelopment Analysis to Evaluate Environmentally Conscious Tourism Management</u></i>
NRM	60.2004	<i>Timo GOESCHL and Danilo CAMARGO IGLIORI (Ixvi): <u>Property Rights Conservation and Development: An Analysis of Extractive Reserves in the Brazilian Amazon</u></i>
CCMP	61.2004	<i>Barbara BUCHNER and Carlo CARRARO: <u>Economic and Environmental Effectiveness of a Technology-based Climate Protocol</u></i>
NRM	62.2004	<i>Elissaios PAPYRAKIS and Reyer GERLAGH: <u>Resource-Abundance and Economic Growth in the U.S.</u></i>
NRM	63.2004	<i>Györgyi BELA, György PATAKI, Melinda SMALE and Mariann HAJDÚ (Ixvi): <u>Conserving Crop Genetic Resources on Smallholder Farms in Hungary: Institutional Analysis</u></i>
NRM	64.2004	<i>E.C.M. RUIJGROK and E.E.M. NILLESEN (Ixvi): <u>The Socio-Economic Value of Natural Riverbanks in the Netherlands</u></i>
NRM	65.2004	<i>E.C.M. RUIJGROK (Ixvi): <u>Reducing Acidification: The Benefits of Increased Nature Quality. Investigating the Possibilities of the Contingent Valuation Method</u></i>
ETA	66.2004	<i>Giannis VARDAS and Anastasios XEPAPADEAS: <u>Uncertainty Aversion, Robust Control and Asset Holdings</u></i>
GG	67.2004	<i>Anastasios XEPAPADEAS and Constadina PASSA: <u>Participation in and Compliance with Public Voluntary Environmental Programs: An Evolutionary Approach</u></i>
GG	68.2004	<i>Michael FINUS: <u>Modesty Pays: Sometimes!</u></i>
NRM	69.2004	<i>Trond BJØRNDAL and Ana BRASÃO: <u>The Northern Atlantic Bluefin Tuna Fisheries: Management and Policy Implications</u></i>
CTN	70.2004	<i>Alejandro CAPARRÓS, Abdelhakim HAMMOUDI and Tarik TAZDAÏT: <u>On Coalition Formation with Heterogeneous Agents</u></i>
IEM	71.2004	<i>Massimo GIOVANNINI, Margherita GRASSO, Alessandro LANZA and Matteo MANERA: <u>Conditional Correlations in the Returns on Oil Companies Stock Prices and Their Determinants</u></i>
IEM	72.2004	<i>Alessandro LANZA, Matteo MANERA and Michael MCALEER: <u>Modelling Dynamic Conditional Correlations in WTI Oil Forward and Futures Returns</u></i>
SIEV	73.2004	<i>Margarita GENIUS and Elisabetta STRAZZERA: <u>The Copula Approach to Sample Selection Modelling: An Application to the Recreational Value of Forests</u></i>

CCMP	74.2004	<i>Rob DELLINK and Ekko van IERLAND</i> : <u>Pollution Abatement in the Netherlands: A Dynamic Applied General Equilibrium Assessment</u>
ETA	75.2004	<i>Rosella LEVAGGI and Michele MORETTO</i> : <u>Investment in Hospital Care Technology under Different Purchasing Rules: A Real Option Approach</u>
CTN	76.2004	<i>Salvador BARBERÀ and Matthew O. JACKSON (lxx)</i> : <u>On the Weights of Nations: Assigning Voting Weights in a Heterogeneous Union</u>
CTN	77.2004	<i>Àlex ARENAS, Antonio CABRALES, Albert DÍAZ-GUILERA, Roger GUIMERÀ and Fernando VEGA-REDONDO (lxx)</i> : <u>Optimal Information Transmission in Organizations: Search and Congestion</u>
CTN	78.2004	<i>Francis BLOCH and Armando GOMES (lxx)</i> : <u>Contracting with Externalities and Outside Options</u>
CTN	79.2004	<i>Rabah AMIR, Effrosyni DIAMANTOUDI and Licun XUE (lxx)</i> : <u>Merger Performance under Uncertain Efficiency Gains</u>
CTN	80.2004	<i>Francis BLOCH and Matthew O. JACKSON (lxx)</i> : <u>The Formation of Networks with Transfers among Players</u>
CTN	81.2004	<i>Daniel DIERMEIER, Hülya ERASLAN and Antonio MERLO (lxx)</i> : <u>Bicameralism and Government Formation</u>
CTN	82.2004	<i>Rod GARRATT, James E. PARCO, Cheng-ZHONG QIN and Amnon RAPOPORT (lxx)</i> : <u>Potential Maximization and Coalition Government Formation</u>
CTN	83.2004	<i>Kfir ELIAZ, Debraj RAY and Ronny RAZIN (lxx)</i> : <u>Group Decision-Making in the Shadow of Disagreement</u>
CTN	84.2004	<i>Sanjeev GOYAL, Marco van der LEIJ and José Luis MORAGA-GONZÁLEZ (lxx)</i> : <u>Economics: An Emerging Small World?</u>
CTN	85.2004	<i>Edward CARTWRIGHT (lxx)</i> : <u>Learning to Play Approximate Nash Equilibria in Games with Many Players</u>
IEM	86.2004	<i>Finn R. FØRSUND and Michael HOEL</i> : <u>Properties of a Non-Competitive Electricity Market Dominated by Hydroelectric Power</u>
KTHC	87.2004	<i>Elissaios PAPYRAKIS and Reyer GERLAGH</i> : <u>Natural Resources, Investment and Long-Term Income</u>
CCMP	88.2004	<i>Marzio GALEOTTI and Claudia KEMFERT</i> : <u>Interactions between Climate and Trade Policies: A Survey</u>
IEM	89.2004	<i>A. MARKANDYA, S. PEDROSO and D. STREIMIKIENE</i> : <u>Energy Efficiency in Transition Economies: Is There Convergence Towards the EU Average?</u>
GG	90.2004	<i>Rolf GOLOMBEK and Michael HOEL</i> : <u>Climate Agreements and Technology Policy</u>
PRA	91.2004	<i>Sergei IZMALKOV (lxxv)</i> : <u>Multi-Unit Open Ascending Price Efficient Auction</u>
KTHC	92.2004	<i>Gianmarco I.P. OTTAVIANO and Giovanni PERI</i> : <u>Cities and Cultures</u>
KTHC	93.2004	<i>Massimo DEL GATTO</i> : <u>Agglomeration, Integration, and Territorial Authority Scale in a System of Trading Cities. Centralisation versus devolution</u>
CCMP	94.2004	<i>Pierre-André JOUVET, Philippe MICHEL and Gilles ROTILLON</i> : <u>Equilibrium with a Market of Permits</u>
CCMP	95.2004	<i>Bob van der ZWAAN and Reyer GERLAGH</i> : <u>Climate Uncertainty and the Necessity to Transform Global Energy Supply</u>
CCMP	96.2004	<i>Francesco BOSELLO, Marco LAZZARIN, Roberto ROSON and Richard S.J. TOL</i> : <u>Economy-Wide Estimates of the Implications of Climate Change: Sea Level Rise</u>
CTN	97.2004	<i>Gustavo BERGANTIÑOS and Juan J. VIDAL-PUGA</i> : <u>Defining Rules in Cost Spanning Tree Problems Through the Canonical Form</u>
CTN	98.2004	<i>Siddhartha BANDYOPADHYAY and Mandar OAK</i> : <u>Party Formation and Coalitional Bargaining in a Model of Proportional Representation</u>
GG	99.2004	<i>Hans-Peter WEIKARD, Michael FINUS and Juan-Carlos ALTAMIRANO-CABRERA</i> : <u>The Impact of Surplus Sharing on the Stability of International Climate Agreements</u>
SIEV	100.2004	<i>Chiara M. TRAVISI and Peter NIJKAMP</i> : <u>Willingness to Pay for Agricultural Environmental Safety: Evidence from a Survey of Milan, Italy, Residents</u>
SIEV	101.2004	<i>Chiara M. TRAVISI, Raymond J. G. M. FLORAX and Peter NIJKAMP</i> : <u>A Meta-Analysis of the Willingness to Pay for Reductions in Pesticide Risk Exposure</u>
NRM	102.2004	<i>Valentina BOSETTI and David TOMBERLIN</i> : <u>Real Options Analysis of Fishing Fleet Dynamics: A Test</u>
CCMP	103.2004	<i>Alessandra GORIA e Gretel GAMBARELLI</i> : <u>Economic Evaluation of Climate Change Impacts and Adaptability in Italy</u>
PRA	104.2004	<i>Massimo FLORIO and Mara GRASSEN</i> : <u>The Missing Shock: The Macroeconomic Impact of British Privatisation</u>
PRA	105.2004	<i>John BENNETT, Saul ESTRIN, James MAW and Giovanni URG</i> : <u>Privatisation Methods and Economic Growth in Transition Economies</u>
PRA	106.2004	<i>Kira BÖRNER</i> : <u>The Political Economy of Privatization: Why Do Governments Want Reforms?</u>
PRA	107.2004	<i>Pehr-Johan NORBÄCK and Lars PERSSON</i> : <u>Privatization and Restructuring in Concentrated Markets</u>
SIEV	108.2004	<i>Angela GRANZOTTO, Fabio PRANOVI, Simone LIBRALATO, Patrizia TORRICELLI and Danilo MAINARDI</i> : <u>Comparison between Artisanal Fishery and Manila Clam Harvesting in the Venice Lagoon by Using Ecosystem Indicators: An Ecological Economics Perspective</u>
CTN	109.2004	<i>Somdeb LAHIRI</i> : <u>The Cooperative Theory of Two Sided Matching Problems: A Re-examination of Some Results</u>
NRM	110.2004	<i>Giuseppe DI VITA</i> : <u>Natural Resources Dynamics: Another Look</u>
SIEV	111.2004	<i>Anna ALBERINI, Alistair HUNT and Anil MARKANDYA</i> : <u>Willingness to Pay to Reduce Mortality Risks: Evidence from a Three-Country Contingent Valuation Study</u>
KTHC	112.2004	<i>Valeria PAPPONETTI and Dino PINELLI</i> : <u>Scientific Advice to Public Policy-Making</u>
SIEV	113.2004	<i>Paulo A.L.D. NUNES and Laura ONOFRI</i> : <u>The Economics of Warm Glow: A Note on Consumer's Behavior and Public Policy Implications</u>
IEM	114.2004	<i>Patrick CAYRADE</i> : <u>Investments in Gas Pipelines and Liquefied Natural Gas Infrastructure What is the Impact on the Security of Supply?</u>
IEM	115.2004	<i>Valeria COSTANTINI and Francesco GRACCEVA</i> : <u>Oil Security. Short- and Long-Term Policies</u>

ITEM	116.2004	<i>Valeria COSTANTINI and Francesco GRACCEVA: <u>Social Costs of Energy Disruptions</u></i>
ITEM	117.2004	<i>Christian EGENHOFER, Kyriakos GIALOGLOU, Giacomo LUCIANI, Maroeska BOOTS, Martin SCHEEPERS, Valeria COSTANTINI, Francesco GRACCEVA, Anil MARKANDYA and Giorgio VICINI: <u>Market-Based Options for Security of Energy Supply</u></i>
ITEM	118.2004	<i>David FISK: <u>Transport Energy Security. The Unseen Risk?</u></i>
ITEM	119.2004	<i>Giacomo LUCIANI: <u>Security of Supply for Natural Gas Markets. What is it and What is it not?</u></i>
ITEM	120.2004	<i>L.J. de VRIES and R.A. HAKVOORT: <u>The Question of Generation Adequacy in Liberalised Electricity Markets</u></i>
KTHC	121.2004	<i>Alberto PETRUCCI: <u>Asset Accumulation, Fertility Choice and Nondegenerate Dynamics in a Small Open Economy</u></i>
NRM	122.2004	<i>Carlo GIUPPONI, Jaroslav MYSLIAK and Anita FASSIO: <u>An Integrated Assessment Framework for Water Resources Management: A DSS Tool and a Pilot Study Application</u></i>
NRM	123.2004	<i>Margaretha BREIL, Anita FASSIO, Carlo GIUPPONI and Paolo ROSATO: <u>Evaluation of Urban Improvement on the Islands of the Venice Lagoon: A Spatially-Distributed Hedonic-Hierarchical Approach</u></i>
ETA	124.2004	<i>Paul MENSINK: <u>Instant Efficient Pollution Abatement Under Non-Linear Taxation and Asymmetric Information: The Differential Tax Revisited</u></i>
NRM	125.2004	<i>Mauro FABIANO, Gabriella CAMARSA, Rosanna DURSI, Roberta IVALDI, Valentina MARIN and Francesca PALMISANI: <u>Integrated Environmental Study for Beach Management: A Methodological Approach</u></i>
PRA	126.2004	<i>Irena GROSFELD and Iraj HASHI: <u>The Emergence of Large Shareholders in Mass Privatized Firms: Evidence from Poland and the Czech Republic</u></i>
CCMP	127.2004	<i>Maria BERRITTELLA, Andrea BIGANO, Roberto ROSON and Richard S.J. TOL: <u>A General Equilibrium Analysis of Climate Change Impacts on Tourism</u></i>
CCMP	128.2004	<i>Reyer GERLAGH: <u>A Climate-Change Policy Induced Shift from Innovations in Energy Production to Energy Savings</u></i>
NRM	129.2004	<i>Elissaios PAPYRAKIS and Reyer GERLAGH: <u>Natural Resources, Innovation, and Growth</u></i>
PRA	130.2004	<i>Bernardo BORTOLOTTI and Mara FACCIO: <u>Reluctant Privatization</u></i>
SIEV	131.2004	<i>Riccardo SCARPA and Mara THIENE: <u>Destination Choice Models for Rock Climbing in the Northeast Alps: A Latent-Class Approach Based on Intensity of Participation</u></i>
SIEV	132.2004	<i>Riccardo SCARPA Kenneth G. WILLIS and Melinda ACUTT: <u>Comparing Individual-Specific Benefit Estimates for Public Goods: Finite Versus Continuous Mixing in Logit Models</u></i>
ITEM	133.2004	<i>Santiago J. RUBIO: <u>On Capturing Oil Rents with a National Excise Tax Revisited</u></i>
ETA	134.2004	<i>Ascensión ANDINA DÍAZ: <u>Political Competition when Media Create Candidates' Charisma</u></i>
SIEV	135.2004	<i>Anna ALBERINI: <u>Robustness of VSL Values from Contingent Valuation Surveys</u></i>
CCMP	136.2004	<i>Gernot KLEPPER and Sonja PETERSON: <u>Marginal Abatement Cost Curves in General Equilibrium: The Influence of World Energy Prices</u></i>
ETA	137.2004	<i>Herbert DAWID, Christophe DEISSENBERG and Pavel ŠEVČIK: <u>Cheap Talk, Gullibility, and Welfare in an Environmental Taxation Game</u></i>
CCMP	138.2004	<i>ZhongXiang ZHANG: <u>The World Bank's Prototype Carbon Fund and China</u></i>
CCMP	139.2004	<i>Reyer GERLAGH and Marjan W. HOFKES: <u>Time Profile of Climate Change Stabilization Policy</u></i>
NRM	140.2004	<i>Chiara D'ALPAOS and Michele MORETTO: <u>The Value of Flexibility in the Italian Water Service Sector: A Real Option Analysis</u></i>
PRA	141.2004	<i>Patrick BAJARI, Stephanie HOUGHTON and Steven TADELIS (lxxi): <u>Bidding for Incomplete Contracts</u></i>
PRA	142.2004	<i>Susan ATHEY, Jonathan LEVIN and Enrique SEIRA (lxxi): <u>Comparing Open and Sealed Bid Auctions: Theory and Evidence from Timber Auctions</u></i>
PRA	143.2004	<i>David GOLDREICH (lxxi): <u>Behavioral Biases of Dealers in U.S. Treasury Auctions</u></i>
PRA	144.2004	<i>Roberto BURGUET (lxxi): <u>Optimal Procurement Auction for a Buyer with Downward Sloping Demand: More Simple Economics</u></i>
PRA	145.2004	<i>Ali HORTACSU and Samita SAREEN (lxxi): <u>Order Flow and the Formation of Dealer Bids: An Analysis of Information and Strategic Behavior in the Government of Canada Securities Auctions</u></i>
PRA	146.2004	<i>Victor GINSBURGH, Patrick LEGROS and Nicolas SAHUGUET (lxxi): <u>How to Win Twice at an Auction. On the Incidence of Commissions in Auction Markets</u></i>
PRA	147.2004	<i>Claudio MEZZETTI, Aleksandar PEKEČ and Ilia TSETLIN (lxxi): <u>Sequential vs. Single-Round Uniform-Price Auctions</u></i>
PRA	148.2004	<i>John ASKER and Estelle CANTILLON (lxxi): <u>Equilibrium of Scoring Auctions</u></i>
PRA	149.2004	<i>Philip A. HAILE, Han HONG and Matthew SHUM (lxxi): <u>Nonparametric Tests for Common Values in First-Price Sealed-Bid Auctions</u></i>
PRA	150.2004	<i>François DEGEORGE, François DERRIEN and Kent L. WOMACK (lxxi): <u>Quid Pro Quo in IPOs: Why Bookbuilding is Dominating Auctions</u></i>
CCMP	151.2004	<i>Barbara BUCHNER and Silvia DALL'OLIO: <u>Russia: The Long Road to Ratification. Internal Institution and Pressure Groups in the Kyoto Protocol's Adoption Process</u></i>
CCMP	152.2004	<i>Carlo CARRARO and Marzio GALEOTTI: <u>Does Endogenous Technical Change Make a Difference in Climate Policy Analysis? A Robustness Exercise with the FEEM-RICE Model</u></i>
PRA	153.2004	<i>Alejandro M. MANELLI and Daniel R. VINCENT (lxxi): <u>Multidimensional Mechanism Design: Revenue Maximization and the Multiple-Good Monopoly</u></i>
ETA	154.2004	<i>Nicola ACOCELLA, Giovanni Di BARTOLOMEO and Wilfried PAUWELS: <u>Is there any Scope for Corporatism in Stabilization Policies?</u></i>
CTN	155.2004	<i>Johan EYCKMANS and Michael FINUS: <u>An Almost Ideal Sharing Scheme for Coalition Games with Externalities</u></i>
CCMP	156.2004	<i>Cesare DOSI and Michele MORETTO: <u>Environmental Innovation, War of Attrition and Investment Grants</u></i>

CCMP	157.2004	<i>Valentina BOSETTI, Marzio GALEOTTI and Alessandro LANZA: <u>How Consistent are Alternative Short-Term Climate Policies with Long-Term Goals?</u></i>
ETA	158.2004	<i>Y. Hossein FARZIN and Ken-Ichi AKAO: <u>Non-pecuniary Value of Employment and Individual Labor Supply</u></i>
ETA	159.2004	<i>William BROCK and Anastasios XEPAPADEAS: <u>Spatial Analysis: Development of Descriptive and Normative Methods with Applications to Economic-Ecological Modelling</u></i>
KTHC	160.2004	<i>Alberto PETRUCCI: <u>On the Incidence of a Tax on PureRent with Infinite Horizons</u></i>
IEM	161.2004	<i>Xavier LABANDEIRA, José M. LABEAGA and Miguel RODRÍGUEZ: <u>Microsimulating the Effects of Household Energy Price Changes in Spain</u></i>

NOTE DI LAVORO PUBLISHED IN 2005

CCMP	1.2005	<i>Stéphane HALLEGATTE: <u>Accounting for Extreme Events in the Economic Assessment of Climate Change</u></i>
CCMP	2.2005	<i>Qiang WU and Paulo Augusto NUNES: <u>Application of Technological Control Measures on Vehicle Pollution: A Cost-Benefit Analysis in China</u></i>
CCMP	3.2005	<i>Andrea BIGANO, Jacqueline M. HAMILTON, Maren LAU, Richard S.J. TOL and Yuan ZHOU: <u>A Global Database of Domestic and International Tourist Numbers at National and Subnational Level</u></i>
CCMP	4.2005	<i>Andrea BIGANO, Jacqueline M. HAMILTON and Richard S.J. TOL: <u>The Impact of Climate on Holiday Destination Choice</u></i>
ETA	5.2005	<i>Hubert KEMPF: <u>Is Inequality Harmful for the Environment in a Growing Economy?</u></i>
CCMP	6.2005	<i>Valentina BOSETTI, Carlo CARRARO and Marzio GALEOTTI: <u>The Dynamics of Carbon and Energy Intensity in a Model of Endogenous Technical Change</u></i>
IEM	7.2005	<i>David CALEF and Robert GOBLE: <u>The Allure of Technology: How France and California Promoted Electric Vehicles to Reduce Urban Air Pollution</u></i>
ETA	8.2005	<i>Lorenzo PELLEGRINI and Reyer GERLAGH: <u>An Empirical Contribution to the Debate on Corruption Democracy and Environmental Policy</u></i>
CCMP	9.2005	<i>Angelo ANTOCI: <u>Environmental Resources Depletion and Interplay Between Negative and Positive Externalities in a Growth Model</u></i>
CTN	10.2005	<i>Frédéric DEROLAN: <u>Cost-Reducing Alliances and Local Spillovers</u></i>
NRM	11.2005	<i>Francesco SINDICO: <u>The GMO Dispute before the WTO: Legal Implications for the Trade and Environment Debate</u></i>
KTHC	12.2005	<i>Carla MASSIDDA: <u>Estimating the New Keynesian Phillips Curve for Italian Manufacturing Sectors</u></i>
KTHC	13.2005	<i>Michele MORETTO and Gianpaolo ROSSINI: <u>Start-up Entry Strategies: Employer vs. Nonemployer firms</u></i>
PRCG	14.2005	<i>Clara GRAZIANO and Annalisa LUPORINI: <u>Ownership Concentration, Monitoring and Optimal Board Structure</u></i>
CSRM	15.2005	<i>Parashar KULKARNI: <u>Use of Ecolabels in Promoting Exports from Developing Countries to Developed Countries: Lessons from the Indian LeatherFootwear Industry</u></i>
KTHC	16.2005	<i>Adriana DI LIBERTO, Roberto MURA and Francesco PIGLIARU: <u>How to Measure the Unobservable: A Panel Technique for the Analysis of TFP Convergence</u></i>
KTHC	17.2005	<i>Alireza NAGHAVI: <u>Asymmetric Labor Markets, Southern Wages, and the Location of Firms</u></i>
KTHC	18.2005	<i>Alireza NAGHAVI: <u>Strategic Intellectual Property Rights Policy and North-South Technology Transfer</u></i>
KTHC	19.2005	<i>Mombert HOPPE: <u>Technology Transfer Through Trade</u></i>
PRCG	20.2005	<i>Roberto ROSON: <u>Platform Competition with Endogenous Multihoming</u></i>
CCMP	21.2005	<i>Barbara BUCHNER and Carlo CARRARO: <u>Regional and Sub-Global Climate Blocs. A Game Theoretic Perspective on Bottom-up Climate Regimes</u></i>
IEM	22.2005	<i>Fausto CAVALLARO: <u>An Integrated Multi-Criteria System to Assess Sustainable Energy Options: An Application of the Promethee Method</u></i>
CTN	23.2005	<i>Michael FINUS, Pierre v. MOUCHE and Bianca RUNDSHAGEN: <u>Uniqueness of Coalitional Equilibria</u></i>
IEM	24.2005	<i>Wietze LISE: <u>Decomposition of CO2 Emissions over 1980–2003 in Turkey</u></i>
CTN	25.2005	<i>Somdeb LAHIRI: <u>The Core of Directed Network Problems with Quotas</u></i>
SIEV	26.2005	<i>Susanne MENZEL and Riccardo SCARPA: <u>Protection Motivation Theory and Contingent Valuation: Perceived Realism, Threat and WTP Estimates for Biodiversity Protection</u></i>
NRM	27.2005	<i>Massimiliano MAZZANTI and Anna MONTINI: <u>The Determinants of Residential Water Demand Empirical Evidence for a Panel of Italian Municipalities</u></i>
CCMP	28.2005	<i>Laurent GILOTTE and Michel de LARA: <u>Precautionary Effect and Variations of the Value of Information</u></i>
NRM	29.2005	<i>Paul SARFO-MENSAH: <u>Exportation of Timber in Ghana: The Menace of Illegal Logging Operations</u></i>
CCMP	30.2005	<i>Andrea BIGANO, Alessandra GORIA, Jacqueline HAMILTON and Richard S.J. TOL: <u>The Effect of Climate Change and Extreme Weather Events on Tourism</u></i>
NRM	31.2005	<i>Maria Angeles GARCIA-VALIÑAS: <u>Decentralization and Environment: An Application to Water Policies</u></i>
NRM	32.2005	<i>Chiara D'ALPAOS, Cesare DOSI and Michele MORETTO: <u>Concession Length and Investment Timing Flexibility</u></i>
CCMP	33.2005	<i>Joseph HUBER: <u>Key Environmental Innovations</u></i>
CTN	34.2005	<i>Antoni CALVÓ-ARMENGOL and Rahmi İLKILIÇ (Ixxii): <u>Pairwise-Stability and Nash Equilibria in Network Formation</u></i>
CTN	35.2005	<i>Francesco FERI (Ixxii): <u>Network Formation with Endogenous Decay</u></i>
CTN	36.2005	<i>Frank H. PAGE, Jr. and Myrna H. WOODERS (Ixxii): <u>Strategic Basins of Attraction, the Farsighted Core, and Network Formation Games</u></i>

CTN	37.2005	<i>Alessandra CASELLA and Nobuyuki HANAKI</i> (lxxii): <u>Information Channels in Labor Markets. On the Resilience of Referral Hiring</u>
CTN	38.2005	<i>Matthew O. JACKSON and Alison WATTS</i> (lxxii): <u>Social Games: Matching and the Play of Finitely Repeated Games</u>
CTN	39.2005	<i>Anna BOGOMOLNAIA, Michel LE BRETON, Alexei SAVVATEEV and Shlomo WEBER</i> (lxxii): <u>The Egalitarian Sharing Rule in Provision of Public Projects</u>
CTN	40.2005	<i>Francesco FERI</i> : <u>Stochastic Stability in Network with Decay</u>
CTN	41.2005	<i>Aart de ZEEUW</i> (lxxii): <u>Dynamic Effects on the Stability of International Environmental Agreements</u>
NRM	42.2005	<i>C. Martijn van der HEIDE, Jeroen C.J.M. van den BERGH, Ekko C. van IERLAND and Paulo A.L.D. NUNES</i> : <u>Measuring the Economic Value of Two Habitat Defragmentation Policy Scenarios for the Veluwe, The Netherlands</u>
PRCG	43.2005	<i>Carla VIEIRA and Ana Paula SERRA</i> : <u>Abnormal Returns in Privatization Public Offerings: The Case of Portuguese Firms</u>
SIEV	44.2005	<i>Anna ALBERINI, Valentina ZANATTA and Paolo ROSATO</i> : <u>Combining Actual and Contingent Behavior to Estimate the Value of Sports Fishing in the Lagoon of Venice</u>
CTN	45.2005	<i>Michael FINUS and Bianca RUNDSHAGEN</i> : <u>Participation in International Environmental Agreements: The Role of Timing and Regulation</u>
CCMP	46.2005	<i>Lorenzo PELLEGRINI and Reyer GERLAGH</i> : <u>Are EU Environmental Policies Too Demanding for New Members States?</u>
IEM	47.2005	<i>Matteo MANERA</i> : <u>Modeling Factor Demands with SEM and VAR: An Empirical Comparison</u>
CTN	48.2005	<i>Olivier TERCIEUX and Vincent VANNETELBOSCH</i> (lxx): <u>A Characterization of Stochastically Stable Networks</u>
CTN	49.2005	<i>Ana MAULEON, José SEMPERE-MONERRIS and Vincent J. VANNETELBOSCH</i> (lxxii): <u>R&D Networks Among Unionized Firms</u>
CTN	50.2005	<i>Carlo CARRARO, Johan EYCKMANS and Michael FINUS</i> : <u>Optimal Transfers and Participation Decisions in International Environmental Agreements</u>
KTHC	51.2005	<i>Valeria GATTAI</i> : <u>From the Theory of the Firm to FDI and Internalisation: A Survey</u>
CCMP	52.2005	<i>Alireza NAGHAVI</i> : <u>Multilateral Environmental Agreements and Trade Obligations: A Theoretical Analysis of the Doha Proposal</u>
SIEV	53.2005	<i>Margaretha BREIL, Gretel GAMBARELLI and Paulo A.L.D. NUNES</i> : <u>Economic Valuation of On Site Material Damages of High Water on Economic Activities based in the City of Venice: Results from a Dose-Response-Expert-Based Valuation Approach</u>
ETA	54.2005	<i>Alessandra del BOCA, Marzio GALEOTTI, Charles P. HIMMELBERG and Paola ROTA</i> : <u>Investment and Time to Plan: A Comparison of Structures vs. Equipment in a Panel of Italian Firms</u>
CCMP	55.2005	<i>Gernot KLEPPER and Sonja PETERSON</i> : <u>Emissions Trading, CDM, JI, and More – The Climate Strategy of the EU</u>
ETA	56.2005	<i>Maia DAVID and Bernard SINCLAIR-DESGAGNÉ</i> : <u>Environmental Regulation and the Eco-Industry</u>
ETA	57.2005	<i>Alain-Désiré NIMUBONA and Bernard SINCLAIR-DESGAGNÉ</i> : <u>The Pigouvian Tax Rule in the Presence of an Eco-Industry</u>
NRM	58.2005	<i>Helmut KARL, Antje MÖLLER, Ximena MATUS, Edgar GRANDE and Robert KAISER</i> : <u>Environmental Innovations: Institutional Impacts on Co-operations for Sustainable Development</u>
SIEV	59.2005	<i>Dimitra VOUVAKI and Anastasios XEPAPADEAS</i> (lxxiii): <u>Criteria for Assessing Sustainable Development: Theoretical Issues and Empirical Evidence for the Case of Greece</u>
CCMP	60.2005	<i>Andreas LÖSCHEL and Dirk T.G. RÜBBELKE</i> : <u>Impure Public Goods and Technological Interdependencies</u>
PRCG	61.2005	<i>Christoph A. SCHALTEGGER and Benno TORGLER</i> : <u>Trust and Fiscal Performance: A Panel Analysis with Swiss Data</u>
ETA	62.2005	<i>Irene VALSECCHI</i> : <u>A Role for Instructions</u>
NRM	63.2005	<i>Valentina BOSETTI and Gianni LOCATELLI</i> : <u>A Data Envelopment Analysis Approach to the Assessment of Natural Parks' Economic Efficiency and Sustainability. The Case of Italian National Parks</u>
SIEV	64.2005	<i>Arianne T. de BLAEIJ, Paulo A.L.D. NUNES and Jeroen C.J.M. van den BERGH</i> : <u>Modeling 'No-choice' Responses in Attribute Based Valuation Surveys</u>
CTN	65.2005	<i>Carlo CARRARO, Carmen MARCHIORI and Alessandra SGOBBI</i> : <u>Applications of Negotiation Theory to Water Issues</u>
CTN	66.2005	<i>Carlo CARRARO, Carmen MARCHIORI and Alessandra SGOBBI</i> : <u>Advances in Negotiation Theory: Bargaining, Coalitions and Fairness</u>
KTHC	67.2005	<i>Sandra WALLMAN</i> (lxxiv): <u>Network Capital and Social Trust: Pre-Conditions for 'Good' Diversity?</u>
KTHC	68.2005	<i>Asimina CHRISTOFOROU</i> (lxxiv): <u>On the Determinants of Social Capital in Greece Compared to Countries of the European Union</u>
KTHC	69.2005	<i>Eric M. USLANER</i> (lxxiv): <u>Varieties of Trust</u>
KTHC	70.2005	<i>Thomas P. LYON</i> (lxxiv): <u>Making Capitalism Work: Social Capital and Economic Growth in Italy, 1970-1995</u>
KTHC	71.2005	<i>Graziella BERTOCCHI and Chiara STROZZI</i> (lxxv): <u>Citizenship Laws and International Migration in Historical Perspective</u>
KTHC	72.2005	<i>Elsbeth van HYLCKAMA Vlieg</i> (lxxv): <u>Accommodating Differences</u>
KTHC	73.2005	<i>Renato SANSA and Ercole SORI</i> (lxxv): <u>Governance of Diversity Between Social Dynamics and Conflicts in Multicultural Cities. A Selected Survey on Historical Bibliography</u>
IEM	74.2005	<i>Alberto LONGO and Anil MARKANDYA</i> : <u>Identification of Options and Policy Instruments for the Internalisation of External Costs of Electricity Generation. Dissemination of External Costs of Electricity Supply Making Electricity External Costs Known to Policy-Makers</u> <u>MAXIMA</u>

IEM	75.2005	<i>Margherita GRASSO and Matteo MANERA: <u>Asymmetric Error Correction Models for the Oil-Gasoline Price Relationship</u></i>
ETA	76.2005	<i>Umberto CHERUBINI and Matteo MANERA: <u>Hunting the Living Dead A “Peso Problem” in Corporate Liabilities Data</u></i>
CTN	77.2005	<i>Hans-Peter WEIKARD: <u>Cartel Stability under an Optimal Sharing Rule</u></i>
ETA	78.2005	<i>Joëlle NOAILLY, Jeroen C.J.M. van den BERGH and Cees A. WITHAGEN (lxxvi): <u>Local and Global Interactions in an Evolutionary Resource Game</u></i>
ETA	79.2005	<i>Joëlle NOAILLY, Cees A. WITHAGEN and Jeroen C.J.M. van den BERGH (lxxvi): <u>Spatial Evolution of Social Norms in a Common-Pool Resource Game</u></i>
CCMP	80.2005	<i>Massimiliano MAZZANTI and Roberto ZOBOLI: <u>Economic Instruments and Induced Innovation: The Case of End-of-Life Vehicles European Policies</u></i>
NRM	81.2005	<i>Anna LASUT: <u>Creative Thinking and Modelling for the Decision Support in Water Management</u></i>
CCMP	82.2005	<i>Valentina BOSETTI and Barbara BUCHNER: <u>Using Data Envelopment Analysis to Assess the Relative Efficiency of Different Climate Policy Portfolios</u></i>
ETA	83.2005	<i>Ignazio MUSU: <u>Intellectual Property Rights and Biotechnology: How to Improve the Present Patent System</u></i>
KTHC	84.2005	<i>Giulio CAINELLI, Susanna MANCINELLI and Massimiliano MAZZANTI: <u>Social Capital, R&D and Industrial Districts</u></i>
ETA	85.2005	<i>Rosella LEVAGGI, Michele MORETTO and Vincenzo REBBA: <u>Quality and Investment Decisions in Hospital Care when Physicians are Devoted Workers</u></i>
CCMP	86.2005	<i>Valentina BOSETTI and Laurent GILOTTE: <u>Carbon Capture and Sequestration: How Much Does this Uncertain Option Affect Near-Term Policy Choices?</u></i>
CSRM	87.2005	<i>Nicoletta FERRO: <u>Value Through Diversity: Microfinance and Islamic Finance and Global Banking</u></i>
ETA	88.2005	<i>A. MARKANDYA and S. PEDROSO: <u>How Substitutable is Natural Capital?</u></i>
IEM	89.2005	<i>Anil MARKANDYA, Valeria COSTANTINI, Francesco GRACCEVA and Giorgio VICINI: <u>Security of Energy Supply: Comparing Scenarios From a European Perspective</u></i>
CCMP	90.2005	<i>Vincent M. OTTO, Andreas LÖSCHEL and Rob DELLINK: <u>Energy Biased Technical Change: A CGE Analysis</u></i>
PRCG	91.2005	<i>Carlo CAPUANO: <u>Abuse of Competitive Fringe</u></i>
PRCG	92.2005	<i>Ulrich BINDSEIL, Kjell G. NYBORG and Ilya A. STREBULAIEV (lxv): <u>Bidding and Performance in Repo Auctions: Evidence from ECB Open Market Operations</u></i>
CCMP	93.2005	<i>Sabrina AUCI and Leonardo BECCHETTI: <u>The Stability of the Adjusted and Unadjusted Environmental Kuznets Curve</u></i>
CCMP	94.2005	<i>Francesco BOSELLO and Jian ZHANG: <u>Assessing Climate Change Impacts: Agriculture</u></i>
CTN	95.2005	<i>Alejandro CAPARRÓS, Jean-Christophe PEREAU and Tarik TAZDAÏT: <u>Bargaining with Non-Monolithic Players</u></i>
ETA	96.2005	<i>William BROCK and Anastasios XEPAPADEAS (lxxvi): <u>Optimal Control and Spatial Heterogeneity: Pattern Formation in Economic-Ecological Models</u></i>
CCMP	97.2005	<i>Francesco BOSELLO, Roberto ROSON and Richard S.J. TOL (lxxvii): <u>Economy-Wide Estimates of the Implications of Climate Change: Human Health</u></i>
CCMP	98.2005	<i>Rob DELLINK, Michael FINUS and Niels OLIEMAN: <u>Coalition Formation under Uncertainty: The Stability Likelihood of an International Climate Agreement</u></i>
CTN	99.2005	<i>Valeria COSTANTINI, Riccardo CRESCENZI, Fabrizio De FILIPPIS, and Luca SALVATICI: <u>Bargaining Coalitions in the Agricultural Negotiations of the Doha Round: Similarity of Interests or Strategic Choices? An Empirical Assessment</u></i>
IEM	100.2005	<i>Giliola FREY and Matteo MANERA: <u>Econometric Models of Asymmetric Price Transmission</u></i>
IEM	101.2005	<i>Alessandro COLOGNI and Matteo MANERA: <u>Oil Prices, Inflation and Interest Rates in a Structural Cointegrated VAR Model for the G-7 Countries</u></i>
KTHC	102.2005	<i>Chiara M. TRAVISI and Roberto CAMAGNI: <u>Sustainability of Urban Sprawl: Environmental-Economic Indicators for the Analysis of Mobility Impact in Italy</u></i>
ETA	103.2005	<i>Livingstone S. LUBOOBI and Joseph Y.T. MUGISHA: <u>HIV/AIDS Pandemic in Africa: Trends and Challenges</u></i>
SIEV	104.2005	<i>Anna ALBERINI, Erik LICHTENBERG, Dominic MANCINI, and Gregmar I. GALINATO: <u>Was It Something I Ate? Implementation of the FDA Seafood HACCP Program</u></i>
SIEV	105.2005	<i>Anna ALBERINI and Aline CHIABAI: <u>Urban Environmental Health and Sensitive Populations: How Much are the Italians Willing to Pay to Reduce Their Risks?</u></i>
SIEV	106.2005	<i>Anna ALBERINI, Aline CHIABAI and Lucija MUEHLENBACHS: <u>Using Expert Judgment to Assess Adaptive Capacity to Climate Change: Evidence from a Conjoint Choice Survey</u></i>
CTN	107.2005	<i>Michele BERNASCONI and Matteo GALIZZI: <u>Coordination in Networks Formation: Experimental Evidence on Learning and Salience</u></i>
KTHC	108.2005	<i>Michele MORETTO and Sergio VERGALLI: <u>Migration Dynamics</u></i>
NRM	109.2005	<i>Antonio MUSOLESI and Mario NOSVELLI: <u>Water Consumption and Long-Run Urban Development: The Case of Milan</u></i>
SIEV	110.2005	<i>Benno TORGLER and Maria A. GARCIA-VALIÑAS: <u>Attitudes Towards Preventing Environmental Damage</u></i>
SIEV	111.2005	<i>Alberto LONGO and Anna ALBERINI: <u>What are the Effects of Contamination Risks on Commercial and Industrial Properties? Evidence from Baltimore, Maryland</u></i>
SIEV	112.2005	<i>Anna ALBERINI and Alberto LONGO: <u>The Value of Cultural Heritage Sites in Armenia: Evidence from a Travel Cost Method Study</u></i>
CCMP	113.2005	<i>Mikel GONZÁLEZ and Rob DELLINK: <u>Impact of Climate Policy on the Basque Economy</u></i>

- (lxv) This paper was presented at the EuroConference on “Auctions and Market Design: Theory, Evidence and Applications” organised by Fondazione Eni Enrico Mattei and sponsored by the EU, Milan, September 25-27, 2003
- (lxvi) This paper has been presented at the 4th BioEcon Workshop on “Economic Analysis of Policies for Biodiversity Conservation” organised on behalf of the BIOECON Network by Fondazione Eni Enrico Mattei, Venice International University (VIU) and University College London (UCL) , Venice, August 28-29, 2003
- (lxvii) This paper has been presented at the international conference on “Tourism and Sustainable Economic Development – Macro and Micro Economic Issues” jointly organised by CRENoS (Università di Cagliari e Sassari, Italy) and Fondazione Eni Enrico Mattei, and supported by the World Bank, Sardinia, September 19-20, 2003
- (lxviii) This paper was presented at the ENGIME Workshop on “Governance and Policies in Multicultural Cities”, Rome, June 5-6, 2003
- (lxix) This paper was presented at the Fourth EEP Plenary Workshop and EEP Conference “The Future of Climate Policy”, Cagliari, Italy, 27-28 March 2003
- (lxx) This paper was presented at the 9th Coalition Theory Workshop on "Collective Decisions and Institutional Design" organised by the Universitat Autònoma de Barcelona and held in Barcelona, Spain, January 30-31, 2004
- (lxxi) This paper was presented at the EuroConference on “Auctions and Market Design: Theory, Evidence and Applications”, organised by Fondazione Eni Enrico Mattei and Consip and sponsored by the EU, Rome, September 23-25, 2004
- (lxxii) This paper was presented at the 10th Coalition Theory Network Workshop held in Paris, France on 28-29 January 2005 and organised by EUREQua.
- (lxxiii) This paper was presented at the 2nd Workshop on "Inclusive Wealth and Accounting Prices" held in Trieste, Italy on 13-15 April 2005 and organised by the Ecological and Environmental Economics - EEE Programme, a joint three-year programme of ICTP - The Abdus Salam International Centre for Theoretical Physics, FEEM - Fondazione Eni Enrico Mattei, and The Beijer International Institute of Ecological Economics
- (lxxiv) This paper was presented at the ENGIME Workshop on “Trust and social capital in multicultural cities” Athens, January 19-20, 2004
- (lxxv) This paper was presented at the ENGIME Workshop on “Diversity as a source of growth” Rome November 18-19, 2004
- (lxxvi) This paper was presented at the 3rd Workshop on Spatial-Dynamic Models of Economics and Ecosystems held in Trieste on 11-13 April 2005 and organised by the Ecological and Environmental Economics - EEE Programme, a joint three-year programme of ICTP - The Abdus Salam International Centre for Theoretical Physics, FEEM - Fondazione Eni Enrico Mattei, and The Beijer International Institute of Ecological Economics
- (lxxvii) This paper was presented at the Workshop on Infectious Diseases: Ecological and Economic Approaches held in Trieste on 13-15 April 2005 and organised by the Ecological and Environmental Economics - EEE Programme, a joint three-year programme of ICTP - The Abdus Salam International Centre for Theoretical Physics, FEEM - Fondazione Eni Enrico Mattei, and The Beijer International Institute of Ecological Economics.

2004 SERIES

CCMP	<i>Climate Change Modelling and Policy</i> (Editor: Marzio Galeotti)
GG	<i>Global Governance</i> (Editor: Carlo Carraro)
SIEV	<i>Sustainability Indicators and Environmental Valuation</i> (Editor: Anna Alberini)
NRM	<i>Natural Resources Management</i> (Editor: Carlo Giupponi)
KTHC	<i>Knowledge, Technology, Human Capital</i> (Editor: Gianmarco Ottaviano)
IEM	<i>International Energy Markets</i> (Editor: Anil Markandya)
CSRM	<i>Corporate Social Responsibility and Sustainable Management</i> (Editor: Sabina Ratti)
PRA	<i>Privatisation, Regulation, Antitrust</i> (Editor: Bernardo Bortolotti)
ETA	<i>Economic Theory and Applications</i> (Editor: Carlo Carraro)
CTN	<i>Coalition Theory Network</i>

2005 SERIES

CCMP	<i>Climate Change Modelling and Policy</i> (Editor: Marzio Galeotti)
SIEV	<i>Sustainability Indicators and Environmental Valuation</i> (Editor: Anna Alberini)
NRM	<i>Natural Resources Management</i> (Editor: Carlo Giupponi)
KTHC	<i>Knowledge, Technology, Human Capital</i> (Editor: Gianmarco Ottaviano)
IEM	<i>International Energy Markets</i> (Editor: Anil Markandya)
CSRM	<i>Corporate Social Responsibility and Sustainable Management</i> (Editor: Sabina Ratti)
PRCG	<i>Privatisation Regulation Corporate Governance</i> (Editor: Bernardo Bortolotti)
ETA	<i>Economic Theory and Applications</i> (Editor: Carlo Carraro)
CTN	<i>Coalition Theory Network</i>